

Notice of a public meeting of

Audit and Governance Committee

To: Councillors Hollyer (Chair) J Burton (Vice-Chair), Fisher,

Leigh (Independent Member), Mason, Melly, Rose and

Whitcroft

Date: Wednesday, 19 July 2023

Time: 5.30 pm

Venue: The George Hudson Board Room - 1st Floor West

Offices (F045)

AGENDA

1. Declarations of Interest

At this point in the meeting, Members and co-opted members are asked to declare any disclosable pecuniary interest, or other registerable interest, they might have in respect of business on this agenda, if they have not already done so in advance on the Register of Interests. The disclosure must include the nature of the interest.

An interest must also be disclosed in the meeting when it becomes apparent to the member during the meeting.

(1) Members must consider their interests, and act according to the following:

Type of Interest	You Must
Disclosable Pecuniary	Disclose the interest, not
Interests	participate in the discussion
	or vote, and leave the



	meeting unless you have a
	dispensation.
Other Registrable	Disclose the interest; speak
Interests (Directly	on the item only if the
Related)	public are also allowed to
OR	speak, but otherwise not
Non-Registrable	participate in the discussion
Interests (Directly	or vote, and leave the
Related).	meeting unless you have a
Nelaled).	dispensation.
Other Pegistrable	,
Other Registrable	Disclose the interest;
Interests (Affects) OR	remain in the meeting, participate and vote unless
	the matter affects the
Non-Registrable	
Interests (Affects).	financial interest or wellbeing:
	(a) to a greater extent than it affects the financial
	interest or well-being of a
	majority of inhabitants of
	the affected ward; and
	(b) a reasonable member of
	the public knowing all the facts would believe that it
	would affect your view of
	the wider public interest.
	In which case, speak on the
	item only if the public are also allowed to speak, but
	otherwise do not participate
	in the discussion or vote,
	and leave the meeting
	9
	unless you have a dispensation.
	นเจคุนเงสแบบ.

- (2) Disclosable pecuniary interests relate to the Member concerned or their spouse/partner.
- (3) Members in arrears of Council Tax by more than two months must not vote in decisions on, or which might affect, budget calculations, and must disclose at the meeting that this restriction applies to them. A failure to comply with these requirements is a

criminal offence under section 106 of the Local Government Finance Act 1992.

2. Exclusion of Press and Public

To consider the exclusion of the press and public from the meeting during consideration of the following:

Annex 3 to 7 to Agenda Item 11 on the grounds that it contains information relating to the financial or business affairs of any particular person. This information is classed as exempt under paragraph 3 of Schedule 12A to Section 100A of the Local Government Act 1972 (as revised by The Local Government (Access to Information) (Variation) Order 2006).

3. Minutes (Pages 1 - 6)

To approve and sign the minutes of the meeting held on 15 March 2023.

4. Public Participation

At this point in the meeting members of the public who have registered to speak can do so. Members of the public may speak on agenda items or on matters within the remit of the Committee. Please note that our registration deadlines are set at 2 working days before the meeting, in order to facilitate the management of public participation at our meetings. The deadline for registering at this meeting is 5:00pm on Monday 17 July 2023.

To register to speak please visit

www.york.gov.uk/AttendCouncilMeetings to fill in an online registration form. If you have any questions about the registration form or the meeting, please contact Democratic Services. Contact details can be found at the foot of this agenda.

Webcasting of Public Meetings Please note that, subject to available resources, this meeting will be webcast including any registered public speakers who have given their permission. The meeting can be viewed live and on demand at www.york.gov.uk/webcasts.

During coronavirus, we made some changes to how we ran council meetings, including facilitating remote participation by public speakers. See our updates (<u>www.york.gov.uk/COVIDDemocracy</u>) for more information on meetings and decisions.

5. Corporate Governance Report (Pages 7 - 22)

This report provides Members with updates in respect of:

- Corporate Governance Team (CGT) performance indicators update
- Information Commissioners Office (ICO) published decision notices from the previous report in March 2023 to date of preparing this report on 4th July 2023
- Ombudsmen update including Local Government and Social Care Ombudsman (LGSCO) and Housing Ombudsman Service (HOS) cases from the previous report in March 2023 to date of preparing this report on 4th July 2023
- LGSCO annual letter and performance
- Covert surveillance training at September Committee

6. Statement of Accounts (Pages 23 - 192)

The purpose of this report is to present for information the draft 2022/23 Statement of Accounts before they are audited.

7. Treasury Management Outturn (Pages 193 - 208)

Audit & Governance Committee are responsible for ensuring effective scrutiny of the treasury management strategy and policies, as stated in the Treasury Management Strategy 2022/23 approved by full Council on 17 February 2022.

At Annex 1 is the Treasury Management Annual Report and Review of Prudential Indicators 2022/23, which provides an update on treasury management activity during the year.

8. Mazars Audit Progress (Pages 209 - 226)

The paper attached at Annex A is the Audit Progress Report from Mazars which provides an update on the 2021/22 audit, a summary of the planning for 2022/23, and a list of national publications.

9. Report of the Monitoring Officer (Pages 227 - 230)

To update the committee on any significant issues considered by the Monitoring Officer.

10. Audit and Governance Work Plan **2023/24** (Pages 231 - 234)

The Committee will consider a plan of future reports to the Committee in 2023/24.

11. Annual report of the head of internal audit (Pages 235 - 318)

This report includes the Annual Report of the Head of Internal Audit, which summarises internal audit work undertaken in 2022/23 and provides an opinion on the overall adequacy and effectiveness of the council's framework of governance, risk management and internal control. An annual report summarising counter fraud activity and performance is also included.

12. Urgent Business

Any other business which the Chair considers urgent under the Local Government Act 1972.

Democracy Officer:

Name: Robert Flintoft

Telephone: (01904) 555704

Email: Robert.flintoft@york.gov.uk

For more information about any of the following please contact the Democracy Officer responsible for servicing this meeting:

- Registering to speak
- Business of the meeting
- Any special arrangements
- Copies of reports

Contact details are set out above.



O'the of Wards O	O a manaritta a B Aireanta a
City of York Council	Committee Minutes
Meeting	Audit and Governance Committee
Date	15 March 2023
Present	Councillors Lomas (Chair), Fisher (Vice- Chair), Wann, Webb, Fenton (Substitute) And Perrett (Substitute)
	Bryn Roberts – Director of Governance Debbie Mitchell – Chief Finance Officer Lorraine Lunt - Information Governance & Feedback Team Manager Cath Murray - Corporate Governance Operational Manager Mark Kirkham – Partner, Mazars Mark Outterside – Manager, Mazars Max Thomas - Head Of Internal Audit Veritau Connor Munro - Assistant Director – Audit Assurance, Veritau
Apologies	Councillors Baker, Musson and Independent Member Joe Leigh

41. DECLARATIONS OF INTEREST (17:33)

Members were asked to declare any personal interests not included on the Register of Interests, any prejudicial interests or any disclosable pecuniary interests which they may have in respect of business on the agenda. None were declared.

42. EXCLUSION OF PRESS AND PUBLIC (17:34)

Resolved: That the press and public be excluded from the meeting during the consideration of Annex 3 and 4 to Agenda Item 9 on the grounds that they relate to the financial or business affairs of any particular person (including the authority holding that information).. This information is classed as exempt under Paragraph 3 of Schedule 12A to Section 100A of the Local Government Act 1972 (as revised by the Local Government (Access to Information) (Variation) Order 2006).

43. MINUTES (17:35)

The Committee considered the minutes of the meeting held on the 7 February 2023 and the Committees action log. Members enquired about the Committees recommendation to undertake a 3 year review into the Council's performance against the ten recommendations made by the Local Government Association. Officers confirmed that they were reviewing how to operate the review and would bring proposals to the first meeting of the Committee post the upcoming local elections.

Resolved: That the minutes of the meeting held on 7 February 2023 be approved and then signed by the Chair as a correct record.

44. PUBLIC PARTICIPATION (17:37)

It was reported that there had been no registrations to speak at the meeting under the Council's Public Participation Scheme.

45. CORPORATE GOVERNANCE REPORT (17:37)

The Committee considered a wide ranging update regarding the Corporate Governance performance indicators. Members raised a number of questions about the data provided, it was confirmed out of time responses to complaints included responses that had been made but had not gone through the Corporate Governance team. To further improve the process of responding to things such as complaints it was confirmed that the Corporate Governance team had been working closely with managers.

FOI responses were discussed and it was noted that a decrease in the number received had been partly down to a drop off during the Covid-19 lockdown period which had not picked back up, as well as, improved working practices to identify business as usual information requests. In cases where information which did not have to be considered for whether the information could not be shared, could be responded too within five days these requests were not logged as an FOI or EIR.

Resolved:

Noted the report.

Reason: To provide the Committee with oversight of the

Council's Corporate Governance.

46. EXTERNAL AUDIT PROGRESS REPORT (17:53)

The Committee considered the external audit report presented by Mazars. It was confirmed that Mazars had no significant issues to report. The report identified two potential areas of weakness which would be the subject of further work prior to the issuing of the Value for Money assessment and the final external audit judgment.

Resolved:

i. Noted the report.

Reason: To ensure the Committee remained up to date on

external audit work.

47. KEY CORPORATE RISKS MONITOR 4 (18:01)

The Committee considered the final monitor report for 2022-2023 into the Council's Key Corporate Risks (KCR). It was confirmed that on this occasion no update was provided for KCR 12 Major Incidents, this was due to the Council waiting for further guidance from government. The Committee raised a number of queries regarding the Council's KCR's including whether the creation of a new mayoralty for North Yorkshire presented a corporate risk to the Council. Officers confirmed that they would review potential risks and determine whether these were corporate risks to the Council and report back to the Committee.

Members enquired about the upcoming closure of KCR 8 The Local Plan and whether there could be risks involving the plan post adoption. Officers confirmed that the current risk was represented as the Council not currently having a adopted plan, therefore, once adopted the risk of not having a Local Plan was no longer a risk. However, it was confirmed that should new risks arise following the plans adoption then these can become new risks monitored as part of the KCR monitor.

Resolved:

 That risks relating to the Combined Authority in North Yorkshire be included within a future KCR monitor.

Reason: To provide assurance that the authority is effectively understanding and managing its key risks.

48. INTERNAL AUDIT & COUNTER FRAUD WORK PROGRAMMES 2023/24 (18:13)

Veritau presented their report to the Committee on the Internal audit & counter fraud work programmes for 2023-2024. They confirmed that they had purposefully overprogrammed, noting that by overprogramming should some work need to be paused or have other barriers to completion then alternative audits and counter fraud work could be quickly undertaken. The Committee considered the work programmes noting the planned work for 2023-2024.

Resolved:

 Approved the 2023/24 internal audit work programme and noted the proposed counter fraud work programme.

Reason: In accordance with the committee's responsibility for overseeing the work of internal audit and the counter fraud service.

49. AUDIT & COUNTER FRAUD PROGRESS REPORT (18:20)

The Committee considered the audit reports presented to them by Veritau. Members enquired as to why some audits were started and deferred to 2023-2024. Veritau confirmed that deferrals could be for a number of reasons but included a desire to not duplicate work or in areas such as healthcare to ensure in certain crunch time periods that staff were focused on core service delivery and not on audit. Members raised questions regarding some audits having no opinion attached. No opinion it was confirmed was usually down to the scope of the audit not being wide enough such as with Commercial Waste. It was

confirmed that while no opinion was given audit work would continue until Veritau were content with the service, this continued work could also the scaled up into a wider audit if deemed appropriate.

The Committee raised a number of questions regarding Members Enquires and agreed further clarity provided to Members around the process with Members Enquires and how these can be escalated to the Corporate Governance Team when required. It was agreed that some training would be appropriate for Members around accessing Members Enquires post the May Elections if not already timetabled for the Members Induction Programme.

In accordance with the decision taken in minute 42 part of this item relating to Annex 4 and 5 regarding Physical Information Security Compliance were considered in private session.

Resolved:

- Noted the progress made in delivering the 2022/23 internal audit work programme, and current counter fraud activity;
- To ensure the Members Enquiry process was included within the Member Induction Programme.

Reason: To enable members to consider the implications of audit and fraud findings.

Cllr Lomas, Chair [The meeting started at 5.33 pm and finished at 6.41 pm].

This page is intentionally left blank



Audit and Governance Committee

19 July 2023

Report of the Director of Governance

Corporate Governance Report

1. Summary

- 1.1 This report provides Members with updates in respect of:
 - Corporate Governance Team (CGT) performance indicators update
 - Information Commissioners Office (ICO) published decision notices from the previous report in March 2023 to date of preparing this report on 4th July 2023
 - Ombudsmen update including Local Government and Social Care Ombudsman (LGSCO) and Housing Ombudsman Service (HOS) cases from the previous report in March 2023 to date of preparing this report on 4th July 2023
 - LGSCO annual letter and performance
 - Covert surveillance training at September Committee

2. Corporate Governance Performance Indicators Update

- 2.1 The performance indicators report at Annex 1 is intentionally blank as the deadline for submitting this Committee report is before the completion of the validation and publication of these performance indicators. They will be available in full on York Open Data at https://data.yorkopendata.org/group/transparency and includes the indicators linked to the Council Plan see below
 - % Of Grade 1 4Cs Complaints responded to 'In Time' which is available at https://data.yorkopendata.org/dataset/kpi-ig22a
 - FOI & EIR % Requests responded to In time (YTD) which is available at https://data.yorkopendata.org/dataset/kpi-foi02-01

- 2.2 Complaints about council services are dealt with under the council's corporate procedure for Complaints, Concerns, Comments and Compliments (the 4Cs). This procedure was designed using the guidance and good practice specified in the statutory procedures and by the Local Government and Social Care Ombudsman (LGSCO) and Housing Ombudsman Service (HOS).
- 2.3 The below table shows the figures for corporate complaints in Quarter One for April to June 2023. Though there has been a decrease in the number of both grade 1 and grade 2 corporate complaints received compared to the previous years, we continue to maintain an improved %, being responded to in time compared to previous two years. The CGT continues to work across the council to maintain this improvement.

Corporate Complaints	Number	in time		out of tim	ne
April to June 2023	323	291	96.40%	11	3.60%
April to June 2022	512	480	94.10%	30	5.90%
April to June 2021	279	157	56.30%	122	43.70%

- 2.4 Complaints about adult and children's social care services are dealt with under two separate pieces of legislation:
 - The Children Act 1989 Representations Procedure (England) Regulations 2006
 - The Local Authority Social Services and National Health Service Complaints (England) Regulations 2009
- 2.5 The figures for adults and children's social care complaints covering Quarter One April to June 2023 alongside the figures for the same reporting period for 2021 and 2022 are shown in the tables below. You will be able to find year to date / YTD (cumulative) and quarterly figures for timeliness of responses to adults and children's social care complaints when these are validated and published on York Open Data.

Adults Social Care complaints	Number			
	Received In Progress Complete			
April to June 2023	10	6	4	
April to June 2022	7	0	7	
April to June 2021	11	1	10	

Children's Social Care	Number			
complaints	Received	In Progress	Complete	
April to June 2023	11	4	7	
April to June 2022	13	0	13	
April to June 2021	12	0	12	

- 2.6 The CGT continue to work closely with managers to provide additional targeted support and guidance where we have identified areas for improvement.
- 2.7 The below tables shows the figures for FOIs (Freedom of Information Act requests), EIRs (Environmental Information Regulation requests) and SAR (subject access to records request) covering Quarter One April to June 2023 alongside the figures for the previous two years.

	FOI	in time		out of	time
April to June 2023	143	114	79.7%	29	20.3%
April to June 2022	176	149	85.10%	26	14.90%
April to June 2021	258	194	75.20%	64	24.80%

	EIR	in time		out of	time
April to June 2023	168	159	94.60%	9	5.40%
April to June 2022	156	129	82.70%	27	17.30%
April to June 2021	133	107	80.50%	26	19.50%

	SAR	in time		SAR in tin		out of time	
April to June 2023	30	22	75.90%	7	24.10%		
April to June 2022	37	24	64.90%	13	35.10%		
April to June 2021	34	18	52.90%	16	47.10%		

2.8 Improvements have been made in number of EIR and SAR requests being responded to in time in Quarter One this year compared to previous two years. Whilst there has been a fall in the number of FOI requests being responded to in time compared to the same period last year, there is an improvement compared to 2021. The fall compared to last year, may in part be due to the availability of staff across the council in the lead up to the election.

2.9 We continue to work with internal audit to provide improved quality assurance and monitoring of FOI, EIR and complaint responses which will assist the Corporate Governance Team (CGT) to identify in a timelier way, specific support, and guidance to managers across the council. We will provide an update on this work in the full year report for Corporate Governance which will come to the relevant future Committee.

3. ICO published decision notices

- 3.1 If someone is unhappy with the response they receive in relation to an FOI, EIR or SAR or if they want to raise a complaint under data protection legislation in relation to the rights of individuals, there is an opportunity to seek an internal review and then to complain to the ICO. The ICO publishes their decision notices and full reports on their website.
- 3.2 From date of previous report to preparing this report on 4th July 2023, there has been one published decision notice. The summary is shown at Annex 2 and the full report from the ICO on this case can be found at ic-223708-t2p4.pdf (ico.org.uk)
- 3.3 The ICO found we had correctly applied section 42 to the request and did not require us to take any further steps.
- 3.4 We continue to meet at least twice a year with the ICO's Group Manager FOI Casework. In our latest discussion, it was confirmed that the ICO had received 21 cases for CYC regarding FOI/EIR in their reporting period for 2022/23.

4. Ombudsmen update

- 4.1 There were 10 Ombudsmen decisions see Annex 3 since the last report to Committee which are
 - 1 Housing Ombudsman Services decision (HOS)
 - 9 Local Government and Social Care Ombudsman (LGSCO)
- 4.2 Of the 10 cases determined by the Ombudsmen, the decisions were:
 - 5 were closed after initial enquiries with no further action
 - 1 was closed as out of the jurisdiction of the LGSCO as the complaint was late
 - 1 was closed as it was premature

- 2 were upheld with fault and injustice and 1 as maladministration with recommendations and/or remedies. Details of the recommendations and /or remedies are shown at Annex 3.
- 4.3 The CGT undertakes ongoing work with the Corporate Management Team, Directorate Management Teams as well as with individual service areas to ensure that we share learning opportunities across the council and to identify areas for improvement from Ombudsmen cases.

5. LGSCO annual letter and performance

5.1 It is expected that both the annual letter from the LGSCO and their publication of all councils' performance information Councils' performance - Local Government and Social Care Ombudsman, will be after the date of this Committee meeting. Therefore we will provide this Committee with a report at a future meeting.

6. Covert surveillance training for Committee

6.1 Training will be provided before the September meeting to enable your oversight of the council's use of covert surveillance, acquisition of communications data and use of a Covert Human Intelligence Source (CHIS). This will be a high-level overview of the legislation e.g. Regulation of Investigatory Powers Act 2000 (RIPA) and Investigatory Powers Act 2019 (IPA), the powers available to the council, the oversight expectations of the Committee and time for questions and discussions.

7. Consultation

Not relevant for the purpose of this report.

8. Options

Not relevant for the purpose of this report.

9. Analysis

Not relevant for the purpose of this report.

10. Council Plan

10.1 The council's corporate governance service offers assurance to its customers, employees, contractors, partners, and other stakeholders that all information, including confidential and personal information, is dealt with in accordance with legislation and regulations and its confidentiality, integrity and availability is appropriately protected.

11. Legal Implications

11.1 The Council has a duty to comply with the various aspects of complaints, data protection, and privacy and information governance related legislation.

12. Risk Management

12.1 The council may face financial and reputational risks if the information it holds is not managed and protected effectively or if it does not respond to complaints effectively. For example, the ICO can currently impose civil monetary penalties for serious breaches and / or take enforcement actions. Ombudsmen can impose financial remedies and/or individuals may be at risk of committing criminal offences. The failure to identify and manage information risks or respond to complaints effectively, may diminish the council's overall effectiveness and damage its reputation.

13. Recommendations

- 13.1 Members are asked:
- 13.1.1 To note the details contained in this report.
- 13.1.2 To provide any comments or feedback from this report.

Contact Details

Author: Lorraine Lunt

Information Governance & Feedback

Team Manager

Telephone: 01904 554145

Chief Officer Responsible for the report: Bryn Roberts Director of Governance

Report Approved Date 4th July 2023 Mards Affected: List wards or tick box to indicate all All $\sqrt{}$

For further information please contact the author of the report

Annexes

Annex 1 – Blank Corporate Governance performance indicators

Annex 2 – Information Commissioner's Office (ICO) published decision notice

Annex 3 – Ombudsmen decisions

Background InformationNot applicable



Corporate Governance Team – performance indicators

		2022/2023 Q1
FOI01	FOI (Freedom of Information) - Total Requests Received - (YTD)	
IG01j	Number of FOI reviews received	
FOI01-	EIR (Environmental Information Regulations) - Total	
03	Requests Received - (YTD)	
IG01i	Number of EIR reviews received	
FOI05	DP (Data Protection Act) / SAR (Subject Access Request) - Total Received - (YTD)	
IG01p	Number of Rights of Individuals requests received	
IG01o	Number of Requests for Information received	
IG01I	Number of ICO cases received	
E0100	FOI (Freedom of Information) - Requests responded to In time - (YTD)	
FOI02	FOI (Freedom of Information) - % Requests responded to In time - (YTD)	
EOI03	FOI (Freedom of Information) - Requests responded to Out of time - (YTD)	
FOI03	FOI (Freedom of Information) - % Requests responded to Out of time - (YTD)	
IG14ja	% of FOI reviews responded to 'In Time'	
	EIR (Environmental Information Regulations) -	
FOI02-	Requests responded to In time - (YTD)	
03	EIR (Environmental Information Regulations) - %	
	Requests responded to In time - (YTD)	
	EIR (Environmental Information Regulations) -	
FOI03-	Requests responded to Out of time - (YTD)	
03	EIR (Environmental Information Regulations) - %	
1044:-	Requests responded to Out of time - (YTD)	
IG14ia	% of EIR reviews responded to 'In Time'	
	DP (Data Protection Act) / SAR (Subject Access	
	Request) - In time - (YTD) DP (Data Protection Act) / SAR (Subject Access	
	Request) - % In time - (YTD)	
FOI05	DP (Data Protection Act) / SAR (Subject Access	
	Request) - Out of time - (YTD)	
	DP (Data Protection Act) / SAR (Subject Access	
	Request) - % Out of time - (YTD)	
IG14pa	· · · · · · · · · · · · · · · · · · ·	
IG14oa	·	
IG14la	% of ICO cases responded to 'In Time'	

Page 16

IG01c	Number of Comments received	
IG01d	Number of 4Cs Complaints received	
IG01e	Number of Compliments received	
IG01f	Number of Concerns received	
IG14ca	% of Comments responded to 'In Time'	
IG14da	% of 4Cs Complaints responded to 'In Time'	
IG14ea	% of Compliments responded to 'In Time'	
IG14fa	% of Concerns responded to 'In Time'	
IG01a	Number of Adult Complaints received	
IG08aa	Number of Adult Complaints assessed at Green	
IG18ad	% of Adult Complaints: Upheld in Full	
IG14aa	% of Adult Complaints responded to 'In Time'	
IG01b	Number of Child Complaints received	
IG10ba	Number of Child Complaints assessed at Grade 1	
IG18bd	% of Child Complaints: Upheld in Full	
IG14ba	% of Child Complaints responded to 'In Time'	
IG01n	Number of LGSCO cases received	
IG14na	% of LGSCO cases responded to 'In Time'	
IG01u	Number of Housing Ombudsman cases received	
IG14ua	% of Housing Ombudsman cases responded to 'In Time'	
FOI01	FOI & EIR - Total Requests Received - (YTD)	
	FOI & EIR - Requests responded to In time - (YTD)	
FOI02	FOI & EIR - % Requests responded to In time - (YTD)	
FOI03	FOI & EIR - Requests responded to Out of time - (YTD)	
FUIU3	FOI & EIR - % Requests responded to Out of time - (YTD)	

Annex 2

Information Commissioner's Office (ICO) published decision notices

12 May 2023 - Complaint not upheld

The complainant has requested information about access audits in respect of the York Guildhall restoration project. City of York Council (the Council) initially withheld the information requested under sections 22 (information intended for future publication) and 42 (legal professional privilege). During its internal review the Council withdrew reliance on section 22 and disclosed the information withheld but maintained that the legal advice relating to the matter was exempt under section 42 of the FOIA. The Commissioner's decision is that the Council correctly applied section 42 to the request. The Commissioner does not require any steps to be taken.

The full decision notice is published at ic-223708-t2p4.pdf (ico.org.uk)



Ref Omb Directorate & Service Area Date of decision	LGSCO or HOS Outcome	Summary of Final Decision	Actions (as list with dates for completion)	Date Actions Complete (as corresponding list)
22 012 570 LGSCO Place Building Control 19/04/2023	Upheld: fault and injustice	Mr B says the Council's building control officer failed to carry out site visits he paid for and inaccurately said more visits took place than was the case. The Council's records for this building control case are poor, the record of visits undertaken does not support the Council's claims in correspondence with Mr B and there is no evidence a completion visit took place. An apology and payment to Mr B, a further building control inspection and a reminder to officers is satisfactory remedy.	Points 1-4 by 17/5/23 1. Apologise; 2. Pay £250; 3. Carry out a completion visit in the same way it would have done had it visited at the end of the works. 4. Remind officers dealing with complaints of the need to ensure the relevant records are checked so complaint responses do not contain inaccurate information. Point 5 by 19/7/23 5. Put a procedure in place to ensure building control officers keep clear records of visits and telephone conversations.	1. 4/5/23 2. 27/4/23 3. 4/5/23 date requested - update still needed 4. 28/4/23 5. 26/4/23 team meeting with follow up email. Meeting arranged for 8/6/23 - update still needed

202201927 HOS Place Housing Management 19/04/2023	Maladministration	1. maladministration in the landlord's communication with the resident regarding construction work2. Service failure in complaints handling3. No Maladministration in response to customer question about water and power costs	1.apologise to the resident by 10/05/232.landlord to pay the resident £400 in total by 10/05/20233. No action required	1. completed 17/05/20232. Cheque issues 12/05/2023
23 000 216 LGSCO Place Planning & Development 24/05/2023	Closed after initial enquiries – no further action	We will not investigate this complaint about the way the Council considered a planning application. And the Council's handling of the complainant's concerns. We could not add to the previous investigation by the organisation. Also, there is insufficient injustice caused by any failure in the complaints process alone to justify an investigation.	na	na
23001684 LGSCO Place Street Lighting 05/06/2023	Closed after initial enquiries – no further action	We will not investigate this complaint about the Council's installation of an LED lamp in the streetlight close to the complainant's home. The Council has installed two shields on the lamp and confirms it is the lowest powered lamp they use. Further investigation is unlikely to lead to a different outcome	na	na
23001150 LGSCO Children & Education 10/06/2023	Premature	We have decided the complaint is premature and advised the complainant to contact you directly. Please ensure that the complaints procedure is completed.	na	na

23001684 LGSCO Place Highways, streetlights 05/06/2023	Closed after initial enquiries – no further action	We will not investigate this complaint about the Council's installation of an LED lamp in the streetlight close to the complainant's home. The Council has installed two shields on the lamp and confirms it is the lowest powered lamp they use. Further investigation is unlikely to lead to a different outcome.	na	na
23002531 LGSCO Place Planning & Development 15/06/2023	Closed after initial enquiries – out of jurisdiction	We will not investigate this complaint about how the Council dealt with a planning application. This is because the complaint is late.	na	na
22017655 LGSCO Adult Social Care & Integration Adult Social Care 28/6/2023	Upheld: fault and injustice	The Council's adult social care charging policy says it charges people for the expected costs of their care, and, if they receive less care than they paid for, it will only review their invoices and refund them once a year. There is no fault in this approach, as the law does not prevent the Council from taking it. However, the Council offered to review Mr B's invoices more regularly if he wanted, and, although his daughter complained about the infrequent reviews, did not do so. This was fault by the Council. It was also at fault for its handling of Mr B's daughter's complaint. It has now agreed to consider offering Mr B more regular reviews of his invoices. It has also agreed to apologise to Mr B's daughter, and to make a symbolic payment to recognise her injustice.	By the 26th July 1. Consider whether to offer Mr B more regular reviews of the invoices for his care costs - and more regular refunds if applicable - and write to Mrs C with its decision. 2. Apologise to Mrs C for the delays in its complaint-handling. 3. Make a symbolic payment of £100 to Mrs C to recognise the avoidable time and trouble she went to in trying to get a response to her complaint.	

23002454 LGSCO Place Highways - speed bumps 29/06/2023	Closed after initial enquiries – no further action	Mr X complains about the Council's handling of the installation of speed bumps in his road and its response to his concerns about the noise they generate. We will not investigate the complaint because we are unlikely to find evidence of fault by the Council sufficient to warrant an investigation.	na	na
23 003 514 LGSCO Democratic Services 03/07/2023	Closed after initial enquiries – no further action	We will not investigate Mr Y's complaint because it is unlikely we would find fault and the courts are better placed to deal with the complaint.	N/A	



Agenda item

Audit & Governance

19 July 2023

Report of the Chief Finance Officer (S151 Officer)

Statement of Accounts 2022/23

Summary

1. The purpose of this report is to present for information the draft 2022/23 Statement of Accounts before they are audited.

Recommendation

2. Audit & Governance Committee note the draft pre-audit statement of accounts, for the financial year ended 31 March 2023.

Reason: To ensure that, in line with best practice, Members have had the opportunity to review the draft pre-audit Statement of Accounts.

Background

- 3. The Accounts and Audit Regulations (2015) requires Local Authorities to publish draft Accounts by 31st May. This deadline was extended to 31st July for the past few years under the Coronavirus amendment (2021). 2022/23 is the first year the deadline has reverted back to 31st May, and consequently due to delays in prior year audits the majority of Local Authorities across the country signalled they would not meet this earlier deadline. At York Council, our draft Accounts were available for inspection on 21st June, in line with last year.
- 4. The Council has to prepare an annual Statement of Accounts and present them to Audit & Governance Committee. Members are not being asked, at this stage, to approve these draft pre-audit accounts. The Chief Financial Officer has signed the draft accounts, and the audited accounts will be brought back to this Committee later in the year for approval on behalf of the Council.

- 5. Following the authorisation of the Chief Finance Officer, the accounts have been available for public inspection for a period of 30 working days from 21^{tst} June until 1st August. During this period local government electors for the area are able to exercise their rights to question the auditor about the accounts. Mazars are the Council's external auditors and they expect to issue a report and opinion by the end of November.
- 6. The pre-audit Statement of Accounts 2022/23 has been prepared in accordance with the Chartered Institute of Public Finance and Accountancy (CIPFA) Code of Practice on Local Authority Accounting in the UK and is produced in line with International Financial Reporting Standards (IFRS) which are the accounting standards used across the world making Local Authorities' Accounts more comparable with the private sector and worldwide.
- 7. The first section of the accounts (the Narrative Report) explains the main information included in the accounts, gives an overview of the Council and provides further information about the most significant matters reported in the accounts, along with an analysis of the pressures and risks that may impact on future financial performance.

Options

8. As this is a statutory requirement, no options are presented as part of this report.

Corporate Priorities

9. The Statement of Accounts provides a technical financial summary of the activities of the council and assists in providing the Council with a viable financial position on which to base future budget projections. It is a statutory requirement that the final audited accounts are approved by the Audit & Governance Committee after the audit by 30th September.

Implications

10. The implications are

Financial – The Statement of Accounts show that for 2022/23 there
is a provisional net over spend of £4.8m, funded from the

- contingency and earmarked reserves. The full details of the outturn position were reported to Executive on 15th June 2023.
- Human Resources there are no human resource implications to this report
- Equalities there are no equality implications to this report
- Legal there are no legal implications to this report
- Crime and Disorder there are no crime and disorder implications to this report
- Information Technology there are no information technology implications to this report
- Property there are no property implications to this report
- Other there are no other implications to this report

Risk Management

11. Areas of risk identified throughout the final accounts process are monitored and managed on an ongoing basis to ensure the statutory deadline is met.

Conclusion

- 12. The production and publication of the statement of accounts is a statutory requirement that provides members and interested parties with the chance to see the full financial position of the Council.
- 13. Bringing the statement of accounts to audit & governance provides an opportunity for Member led debate and compliance with defined best practice. It is an important part of member involvement in corporate governance that scrutiny is undertaken of the Council's accounts.

Contact Details

Author:

Chief Officer responsible for the

report:

Emma Audrain
Technical Accountant
Emma.audrain@york.gov.uk

Debbie Mitchell Chief Finance Officer (S151

officer)

debbie.mitchell@york.gov.uk

Report		Date	6/7/23
approved	X		

Specialist Implications Officer(s) None

Wards Affected: List wards or tick box to indicate all

All $\sqrt{}$

For further information please contact the author of this report

Annexes

A – Explanation of core statements

B – Draft Statement of Accounts 2022/23

Abbreviations:

IFRS – International Financial Reporting Standards CIPFA – Chartered Institute of Public Finance and Accountancy IAS - International Accounting Standard



Statement of Accounts 2022/23





Page 29

STATEMENT OF ACCOUNTS

Contents	Page
NOTES INDEX	3
NARRATIVE REPORT	6
STATEMENT OF ACCOUNTS	21
STATEMENT OF RESPONSIBILITIES	22
MAIN FINANCIAL STATEMENTS	24
Comprehensive Income and Expenditure Statement	25
Movement in Reserves Statement	26
Balance Sheet	29
Cash flow Statement	30
NOTES TO THE MAIN FINANCIAL STATEMENTS	31
OTHER STATEMENTS	129
HOUSING REVENUE ACCOUNT	130
COLLECTION FUND	141
ANNUAL GOVERNANCE STATEMENT	146
GLOSSARY	148

Page 30

NOTES INDEX

1.	ACCOUNTING POLICIES	. 32
2.	ACCOUNTING STANDARDS THAT HAVE BEEN ISSUED BUT NOT YET ADOPTED	
		. 53
3.	CRITICAL JUDGEMENTS IN APPLYING ACCOUNTING POLICIES	. 53
4.	ASSUMPTIONS MADE ABOUT THE FUTURE AND OTHER MAJOR SOURCES OF ESTIMATION UNCERTAINTY	
5.	MATERIAL ITEMS OF INCOME AND EXPENSE	. 55
6.	EVENTS AFTER THE REPORTING PERIOD	. 55
7.	ADJUSTMENTS BETWEEN ACCOUNTING BASIS AND FUNDING BASIS UNDER REGULATIONS	. 56
8.	TRANSFERS TO/FROM EARMARKED RESERVES	. 60
9.	OTHER OPERATING EXPENDITURE	. 62
10.	FINANCING AND INVESTMENT INCOME AND EXPENDITURE	. 62
11.	TAXATION AND NON SPECIFIC GRANT INCOME	. 62
12.	PROPERTY, PLANT AND EQUIPMENT	. 63
13.	HERITAGE ASSETS	. 67
14.	INVESTMENT PROPERTY	. 69
15.	INTANGIBLE ASSETS	. 70
16.	FINANCIAL INSTRUMENTS	. 72
17.	INVENTORIES	. 78
18.	TRUST FUNDS	. 79
19.	DEBTORS	. 79
20.	LONG TERM DEBTORS	. 80
21.	CASH AND CASH EQUIVALENTS	. 80
22.	ASSETS HELD FOR SALE	. 80
23.	CREDITORS	. 81
24.	PROVISIONS	. 81
25.	USABLE RESERVES	. 82

26.	UNUSABLE RESERVES	82
27.	CASH FLOW STATEMENT – OPERATING ACTIVITIES	88
28.	CASH FLOW STATEMENT – INVESTING ACTIVITIES	89
29.	CASH FLOW STATEMENT - FINANCING ACTIVITIES	89
30.	EXPENDITURE AND INCOME ANALYSED BY NATURE	91
31.	ACQUIRED AND DISCONTINUED OPERATIONS	91
32.	TRADING OPERATIONS	91
33.	AGENCY SERVICES	92
34.	ROAD CHARGING SCHEMES	92
35.	POOLED BUDGETS	92
36.	MEMBERS ALLOWANCES	93
37.	OFFICERS' REMUNERATION	94
38.	EXTERNAL AUDIT COSTS	98
39.	DEDICATED SCHOOLS GRANT	98
	GRANT INCOME	
41.	RELATED PARTIES	102
42.	CAPITAL EXPENDITURE AND FINANCING	106
43.	LEASES	. 107
44.	PFI AND SIMILAR CONTRACTS	109
45.	IMPAIRMENT LOSSES	. 111
46.	CAPITALISATION OF BORROWING COSTS	. 111
47.	TERMINATION BENEFITS	.112
48.	PENSIONS SCHEMES ACCOUNTED FOR AS DEFINED CONTRIBUTION SCHEME	
49.	DEFINED BENEFIT PENSION SCHEMES	. 113
50.	CONTINGENT LIABILITIES	.118
51.	CONTINGENT ASSETS	. 118
52.	NATURE AND EXTENT OF RISKS ARISING FROM FINANCIAL INSTRUMENTS	. 118
53.	EXPENDITURE AND FUNDING ANALYSIS (EFA)	. 126

OTHER STATEMENTS	129
HOUSING REVENUE ACCOUNT	130
COLLECTION FUND	141
ANNUAL GOVERNANCE STATEMENT	146
GLOSSARY	148





NARRATIVE REPORT

1. INTRODUCTION

These accounts set out the financial results of the City of York Council activities for the year ending 31st March 2023. They are prepared in accordance with the Chartered Institute of Public Finance & Accountancy (CIPFA) Code of Practice on Local Authority Accounting (the Code) which requires that the accounts show a true and fair view of the financial position of the Council. Suitable accounting policies have been adopted and applied consistently. Where necessary judgements and estimates have been made which comply with the Code.

This narrative report explains the main information included in the accounts, gives an overview of the Council as at 31st March 2023 and provides further information about the most significant matters reported in the accounts, along with an analysis of the pressures and risks that may impact on future financial performance.

The structure of the accounts is as follows:

Statement of Responsibilities

This discloses the respective responsibilities of the Council and the Chief Finance Officer in relation to the proper administration of the Council's financial affairs.

Comprehensive Income and Expenditure Statement

This statement shows the accounting cost in the year of providing services in accordance with generally accepted accounting practice, rather than the amount to be funded from taxation. Councils raise taxation to cover expenditure in accordance with regulations and this may be different from the accounting cost. The taxation position is shown in the Movement in Reserves Statement.

Movement in Reserves Statement

This statement shows the movement in the year on the different reserves held by the Council, analysed into 'usable reserves' (i.e. those that can be applied to fund expenditure or reduce local taxation) and other reserves and other unusable reserves.

Balance Sheet

The Balance Sheet shows the value as at the Balance Sheet date of the assets and liabilities recognised by the Council. The net assets of the Council (assets less liabilities) are matched by the reserves held by the Council.

Cash Flow Statement

This statement shows the changes in cash and cash equivalents of the Council during the reporting period.

Notes and Accounting Policies

The notes to the financial statements are important in the overall presentation of the accounts. They aim to assist understanding and have 3 key roles;

- Presenting information about the basis of preparation of the statements and the accounting policies used
- Disclosing information required by the Code that is not presented elsewhere

NARRATIVE REPORT

 Disclosing information that is not presented elsewhere but is relevant to understanding the statements

Expenditure and Funding Analysis (EFA)

The objective of the EFA is to demonstrate to council tax payers how the funding available to the authority (i.e. government grants, rents, council tax and business rates) for the year has been used in providing services in comparison with those resources consumed or earned by authorities in accordance with generally accepted accounting practices.

The Expenditure and Funding Analysis also shows how this expenditure is allocated for decision making purposes between the authority's services. Income and expenditure accounted for under generally accepted accounting practices is presented more fully in the Comprehensive Income and Expenditure Statement.

Housing Revenue Account Income and Expenditure Statement

The HRA Income and Expenditure Statement shows the economic cost in the year of providing housing services in accordance with generally accepted accounting practices, rather than the amount to be funded from rents and government grants.

Movement on the Housing Revenue Account Statement

This statement shows how the surplus or deficit on the Housing Revenue Account Income and Expenditure Account for the year reconciles to the movement on the Statutory Housing Revenue Accounts balance for the year.

Collection Fund

This fund is an agent's statement that reflects the statutory obligation for billing authorities to maintain a separate Collection Fund. The statement shows the transactions of the Council in relation to the collection from taxpayers and distribution to the Council, the Police and Crime Commissioner for North Yorkshire, North Yorkshire Fire and Rescue Authority, parish councils and central government of council tax and national non-domestic rates.

Annual Governance Statement (AGS)

This statement gives assurance that the Authority has conducted a review of the effectiveness of its systems of internal control and that the appropriate mechanisms are in place for the maintenance of good governance across the activities of the Authority.

Glossary

This is included to explain the technical terms used in the financial statements.

NARRATIVE REPORT

2. ABOUT THE COUNCIL

The policies of the Council are directed by the political leadership and implemented by the Corporate Management Team and officers of the Council. There are 47 Councillors who are elected every four years by local residents on a ward by ward basis. The May 2019 elections resulted in a new administration when the Liberal Democrats and the Green Party formed a partnership to lead the Council with councillors from both parties sitting on the ruling Executive. Recently held elections in May 2023 elections resulted in another new administration with the Labour party now forming the Executive to lead the council from 2023/24.

The Council Plan 2019 – 2023 sets out our priorities over the coming years and details what steps we'll take to ensure York continues to make history and build communities. We've focused our plan on eight key outcomes (seven of which will improve the quality of life for all residents, and one will enhance the way we work):

- good health and wellbeing
- well paid jobs and an inclusive economy
- getting around sustainably
- a better start for children and young people
- a greener and cleaner city
- · creating homes and world-class infrastructure
- safe communities and culture for all
- · an open and effective council

It's really important that we have capable, confident people, working positively for York. Therefore we all share a set of values, to help guide what we do and how we engage with our communities, our residents and each other. Our three values are:

- We work together
- We improve
- We make a difference

The people plan for sets out the high level plan, to ensure we will have the right workforce in place to achieve the objectives set out in the Council Plan. The plan focuses on five key areas:

- Performance and Change
- Resourcing
- Pay Reward & Recognition
- Skills and Behaviours Development
- Wellbeing & Engagement

3. REVIEW OF THE FINANCIAL POSITION

Funding Context and Financial Planning

The Council's Medium Term Financial Strategy is set within a robust and well established planning framework and is based on an analysis of the key influences on the financial position and an assessment of the main financial risks facing the Council. This framework has enabled the Council to deliver significant performance improvements in many areas, whilst maintaining effective control and use of its limited financial resources. As part of the financial strategy, consideration is given to the likely savings required in future years and services are actively working to develop plans which will change the way services are provided, and deliver budget reductions in the future.

However, the council will need to continue to secure further savings and to manage cost pressures effectively. In doing so, the council will also need to provide capacity for additional investment in

NARRATIVE REPORT

unavoidable costs and priorities. The continued development of the Medium Term Financial Strategy will ensure that the Council prepares effectively for these challenges.

Locally demand for council services continues to increase, with an ageing population and increased complex needs in respect of elderly care and there is continued pressure on many of the council's income budgets. There are also significant challenges in the health sector, including challenging financial positions for health partners which are in turn a significant financial risk to the Council.

The recent high level of inflation and cost of living crisis has clearly had a significant impact on the Council's financial position. In October 2022 it was confirmed that inflation had reached 11.1%, its highest level for 40 years. Whilst largely driven by the impact of Russia's invasion of Ukraine on food and energy prices and a global supply crunch following the pandemic, the financial impact was felt directly by residents, businesses and local authorities across the country.

Interest rates increased throughout 2022/23, starting at 0.75% and finishing the year at 4.25%. At the time of writing (May 2023) inflation rates have started to reduce slightly but interest rates are continuing to rise.

In shaping the budget all the issues are carefully considered to ensure a budget that is both prudent and protects vulnerable people. Ensuring that there is the capacity to invest is a critical part of the budget deliberations. In relation to council tax, the 2022/23 budget included a council tax increase in of 1.99%, plus an additional increase of 1% in line with the Government's Adult Social Care precept.

All aspects of the public sector were already facing challenging times and in recent years the Council has had to deal with large reductions in funding, combined with a range of significant pressures. In 2021/22, core spending power in York sat at £706 per head, the second lowest in the country. The added pressure of additional expenditure across all services due to rising inflation has added to an already difficult financial position for local government as a whole. The further postponement of the Fair Funding Review, and the uncertainty this brings, has added to the Council's financial challenges in the medium term.

Revenue Outturn 2022/23

The Council's General Fund budget for its own net expenditure was set at £135m. To this sum the parish precepts added a further £0.9m. Band D Council Tax, including both Police and Fire Authority precepts, was set at £1,852.45. This was a 3% increase on the previous year.

Comprehensive revenue and capital budget monitoring is carried out during the year and is supplemented by quarterly combined finance and performance reports presented to the Executive. This robust financial management has helped the Council to maintain good financial health, despite the continuing pressures on the public sector.

As outlined in reports to Executive throughout the year, the Council is experiencing financial pressures across all service areas.

The key financial pressures are mainly underlying and recurring pressures relating to social care. In particular, the cost of placements and agency staff within children's services. There remain considerable financial challenges looking ahead into 2023/24 and beyond. These challenges include the underlying pressures in both adults and children's social care, rising inflation and the current cost of living" crisis, all of which increase pressure on the Council's already stretched budget. This is alongside the need to deliver £5.5m of ongoing savings as outlined in the annual budget report considered by Executive in February of this year.

The 2023/24 budget agreed in February 2023 provided for significant growth in adults and children's services budgets and made proper provision for all known cost increases at that time.

NARRATIVE REPORT

Full details on the individual service areas position for 2022/23 were reported to Executive in June 2023.

The overall outturn position for the Council is shown below (note that + indicates an overspend against budget):

Directorate	2022/23 Net Budget	Outturn
	£'000	£'000
Children & Education	22,365	+4,669
Adult Social Care & Integration	49,544	+3,312
Place	21,748	-1,232
Customers & Communities, Public Health and Corporate Services	24,655	+535
Central budgets	18,072	-2,397
Use of contingency	-1,000	-1,000
Use of earmarked reserves		-3,887
TOTAL	135,384	nil

Reserves

At the end of the financial year 2022/23 the useable reserves stood at £154m, compared to £167m at the end of 2021/22. Further details can be found in note 8. The table below summarises the position on useable reserves (note brackets indicate a reduction in reserve):

	Opening Balance	Net movement in year	Closing Balance at 31/03/2023
	£'000	£'000	£'000
General Fund balance	12,130	(255)	11,875
Earmarked General Fund Reserves	62,972	(18,667)	44,305
Housing Revenue Account	29,569	(142)	29,427
Earmarked Housing Revenue Account Reserves	6,086	(1,815)	4,271
Major Repairs Reserve	497	1,009	1,506
Capital Receipts Reserve	10,277	4,388	14,665
Capital Grants Unapplied	45,064	3,421	48,485
Total	166,595	(12,061)	154,534

The Council takes a risk based approach to the management of useable reserves and as part of setting the annual budget, the s151 Officer undertakes a review of risks and known commitments to calculate a minimum level for the General Fund reserve, and this was incorporated into the Council budget reports. For 2022/23, it was determined that a level of £6.8m is an appropriate figure. However in light of the risks facing the council, in particular the scale of future reductions on top of those already made, it was also considered that headroom should remain above the minimum level.

The General Fund reserve balance of £11.8m in the table above also includes individual school balances of £4.4m. These earmarked reserves are not for Council use and the level of reserve, in accordance with the Code, forms part of the Movement in Reserves Statement. In compliance with the Education Reform Act 1988, individual school balances will be carried forward into 2023/24.

The other usable reserves are set aside to cover future expenditure, including capital schemes. Capital grants unapplied are grants received but not yet used and the capital receipts reserve holds the balance of receipts from the disposal of assets. These funds are considered in the annual capital programme report presented to Executive and Full Council in February each year.

NARRATIVE REPORT

The Housing Revenue Account, Major Repairs Reserve and Earmarked Housing Revenue Reserves are considered as part of the business planning process and are held for future use on maintaining existing council homes, as well as investment in developing new build schemes.

Risks and opportunities

The Council has continued to support economic growth, recognising the significant financial benefits in the form of retained business rates, and creation of jobs. Ensuring that there is a strong link between the capital and revenue budgets to support the delivery of council priorities is essential. The Capital Strategy sets out continuing significant capital investment, and details regarding some of the major capital schemes that will impact on the economy of the city.

At a time of significant reductions in grants and rising demand it is absolutely essential to set a prudent, stable and achievable budget. Many councils across the country are now experiencing very severe financial challenges. Whilst the challenges for this council are significant, through sound financial planning, and in year management, the council retains strong financial health. In response to a shift in demand led expenditure pressures and reductions in grant funding, the council is taking steps to enable itself, residents and communities to work together as equal partners to meet their future needs and priorities.

The scale of future budget reductions required will inevitably affect all services and all residents to some extent. In considering what savings can be made we have taken long term approaches to the development of future services and this approach will help to protect the needs of the most vulnerable people in York.

Alongside the revenue budget, there are proposals for further major investment in a variety of schemes. These continue the council's approach to prioritise investment in the economy, housing, transport, and to invest to save. In addition, the council is continuing to make a significant investment in Information and Communications technology (ICT), recognising that the need for high quality technology will be crucial to delivering services in the most effective manner in the future, particularly in relation to continued hybrid working.

Key performance indicators

The Executive for the Council Plan (2019-23) agreed a core set of indicators to help monitor the council priorities and these provide the structure for performance updates in this report. The indicators have been grouped around the eight outcome areas included in the Council Plan

Further detailed performance information is provided on a quarterly basis via www.yorkopendata.org.uk

4. HOUSING REVENUE ACCOUNT (HRA)

In April 2012 the Localism Act introduced a significant change to the way that council housing is financed by replacing the old HRA subsidy system with a new system of self-financing. This resulted in a number of changes which have had a significant impact on the Council's HRA business plan and its stock retention strategy and involved the Council borrowing £122m to pay central government. This was a one off payment and in return the Council obtained greater independence and responsibility for the management of its housing stock as it now has the ability to actively manage the debt and its financial impact on the HRA.

The 2022/23 HRA budget was a deficit of £347k and the year end position was a deficit of £141k, underspend of £206k. However, this position includes £1,590k underspend relating to capital financing that has slipped into 2023/24 which means the adjusted year end position is therefore a deficit of £1,731k giving an overspend of £1,384k compared to budget. The overspend was due to

NARRATIVE REPORT

inflationary pressures increasing the cost of housing repairs along with the increased cost of energy within Independent Living Schemes and Hostels.

5. BUSINESS RATES AND COUNCIL TAX

The main aim of the Business Rates scheme is to give Councils a greater incentive to grow business in their area. However, it also increases financial risk to the Council through additional liabilities in respect of backdated appeals and risks from non-collection.

The Council is a member of the Leeds City Region Business Rates Pool. The pool is a voluntary arrangement which allows local authorities to retain locally a proportion of any growth in business rates income. The pool was established on 1st April 2021 with the aim of furthering economic development activities across the region. It is funded from "levies" on business rates growth which would otherwise be paid over to central government. In this scheme the pool retain 50% of retained business rates.

The operation of the pool is governed by a formal agreement between the authorities. The pool is led by a Joint Committee made up of the leaders from some of the authorities and is administered by Leeds City Council. The Joint Committee is responsible for making decisions about the use of pool receipts.

As outlined in the introduction, the Collection Fund is an agent's statement. The Council is required by statute to maintain this separate fund for the collection and distribution of amounts due in respect of Council Tax and Business Rates.

The account shows a deficit on Council Tax and Business Rates at 31 March 2023; as it did on 31 March 2022. The position continues to reflect the impact that Covid-19 had when there was a reduction in the amount billed and in year collection rates. Collection rates have continued to improve however since the pandemic, particularly on Business Rates, with 98% of the total sum collectable for 2022/23. This resulted in a significant reduction in the deficit in 2022/23. The collection rate for Council Tax was 96.84% which was a small improvement on last year. However, overall the deficit on Council Tax has increased, largely as a result of bad debt write offs and an increase in the allowance for bad debts. This show the impact the cost of living crisis is starting to have on this element of the fund. This is covered in further detail in the Collection Fund notes section of the Accounts.

6. CAPITAL EXPENDITURE

Capital expenditure for the year totalled £79.321m (2021/22 £78.220m). This was funded by capital receipts, internal borrowing, Government Grants and other contributions and revenue contributions.

A summary of where the money was spent in 2022/23 and how it was funded is shown below:

	2022/23 Outturn £m
Capital Expenditure	
Children's services	13.762
Adult Social Care	0.886
Housing & Community Safety	31.387
Transport, Highways & Environment	25.261
Property Services	3.877
Community Stadium & other major projects	0.506
Customer & Corporate Services	0.050
ICT	1.820

NARRATIVE REPORT

Communities, Culture & Public Realm	1.699
Climate Change	0.073
Total expenditure	79.321
Funding	
Prudential Borrowing	21.655
HRA & RTB Receipts	16.529
Capital Receipts	0.098
Grants and other contributions	28.676
Earmarked Reserves	12.363
Total Funding	79.321

Over the last year there has been significant progress made on a number of major projects.

York Outer Ring Road Dualling - During 2022/23, the main focus of activity for the project team has been the preparation of documentation for the planning application for the scheme. The scale and likely effect of the scheme has meant that an Environmental Impact Assessment is a mandatory requirement, this in itself is a significant piece of work which identifies how the scheme will affect the landscape in which it sits and how it is proposed to mitigate negative impacts. As such the magnitude and complexity of the project has meant the planning application was not submitted until September 2022, some months after the target date.

The application is now in the determination period and a decision is anticipated in early 2023. Meanwhile concurrent workstreams have continued in other areas. Work continues to take place to attempt to purchase land for the scheme. This is slow as many landowners appear to be waiting to see what happens with the planning application. In parallel documentation is being prepared for submission of a Compulsory Purchase Order if it is required. Other concurrent work includes completion of the detailed design and preparations for the final business case. 2023 will be a key year to achieve planning approval, land acquisition and prepare for commencement of construction in late 2023.

The submission of the planning application effectively created a design fix and the project team are now seeking to establish an updated cost estimate which will take into account the impact of recent financial pressures and inflation on the scheme

York Station Gateway - In January 2022, a complex package of enabling works began involving the diversion of key statutory utilities form the Queen Street Bridge to enable its demolition. This package of work is valued at £1.8m (excluding risk, contingency, etc) and is expected to be complete by June 2023.

In spring 2022, a procurement was carried out to identify a delivery contractor for the Package 2 (Highway Works) and Package 4 (Loop Road Works). Three tenders were received in June 2022 and a preferred contractor was identified whose bid was within the forecasted budget of c£10m. The project team, with support from CYC Procurement and Legal are engaging with this contractor with a view to going into contract in January 2023. Contractor preconstruction activities are expected to commence in February 2023, and construction of the scheme is expected to begin in May 2023.

The scheme requires the acquisition of two areas of land: an area of the station long stay car park owned by Network Rail; and an area of land to the front of George Stephenson House owned by Canada Life. Negotiations for both parcels of land are in an advanced state and contracts have been drafted and agreed. The land deals are programmed to complete following the West Yorkshire Combined Authority (WYCA) funding approval to proceed which was anticipated in late January 2023.

Haxby Station - During 2022/23 the Towthorpe Road site (now in CYC ownership) has been the single option being developed further by CYC and their delivery partners Network Rail. Full public consultation was undertaken in April/May 22, to inform the outline design and mitigate local concerns, prior to planning stage. A series of public exhibitions / parish council meetings were attended. Headline results were that 1,200 responses were received, 74% of which were from residents of

NARRATIVE REPORT

Haxby or the immediate surrounding villages. 81% were supportive of the station proposal (67% strongly supportive). Only 14% opposed the scheme.

In summer 2022, the Government awarded the project a further £1.1m of Restoring Your Railway funding towards development, for Network Rail to progress with the station's design. CYC also took the opportunity to prepare and submit a Transport-related bid to the Government's (round 2) Levelling Up Fund to augment the proposed Station project by improving active travel to neighbouring communities, improving accessibility to and from the local vicinity. An announcement from Government is still pending and expected shortly.

In October 2022, Executive approval was received granting authority to proceed to the next stage of the project by commissioning Network Rail to ultimately deliver the new station, and also - to help prevent any delays - gave a number of in-principle approvals to engage with CYC Planners and submit a planning application when practicable. Pre-application discussions took place towards the end of the year in advance of submitting a planning application. Outline station design has now been completed and a cost estimate worked-up in advance of returning to Government imminently with a revised Business Case, to request funding in full for Haxby Station (with CYC contributing an agreed fixed £4m).

York Central - The project is now in delivery. Following the agreement of the reserved matters planning application for the first phase of infrastructure works in November 2020, an enabling works contract was let by CYC in late 2021, which included; demolitions, site clearance, and further ground investigations. This work completed in spring 2022 and was followed by further enabling work, archaeology and ground investigations by Sisk under contract to Homes England where the £77.1m of HIG funding from the Ministry of Housing Communities and Local Government (MHCLG) was awarded directly to Homes England and Network Rail. The costs of the CYC contract were reimbursed.

The decision by government to award this funding directly to the landowning bodies was a significant change and has reshaped both the delivery arrangements for the infrastructure and the governance arrangements. The resulting programme slippage and unprecedented construction cost inflation over the period as a result of, Brexit, the pandemic and wider global uncertainties required the council to approve funding support of £35m in April to enable Homes England to commit to the delivery of the main access Infrastructure Package IP2 and to enter into a construction contract with John Sisk Ltd. In August 2022. Further site wide enabling works are now in progress to facilitate this construction.

Castle Gateway - The delivery of the Castle Gateway project has been impacted by a number of factors – specifically construction cost inflation and delays to the announcement of potential Levelling up Funding by government.

Wates were appointed as the contractor for Castle Mills to undertake the detailed design of the new apartments, bridge and riverside park, and to provide a fixed price for the construction phase. Unfortunately it was necessary to terminate this contract as reported in June as a result of delays in pricing due to volatility in the construction market. The design outcomes are being reviewed a reprocurement is pending.

Following extensive consultation with the public and stakeholders the design for the new public realm and event space to replace Castle Car Park and the Eye of York submitted for planning in 2022. The determination of the application is pending and some minor amendments will be made to address consultation comments as required.

The intention is to have a delivery ready project to transform this part of the City as funding becomes available.

Lowfield Green – The scheme has made significant progress throughout 2022 and is due to complete by Spring 2023 with all 140 homes, along two new areas of public open space for new and existing residents. During Summer 2022 a thorough post-occupancy consultation was carried out with new residents at Lowfield Green. The feedback was overwhelmingly positive with praise for the size and accessibility of new homes at Lowfield Green which promote independent living and adaptability throughout all stages of life. Residents were also impressed by the quality of green space and local amenities which had drastically reduced their reliance on car travel since moving to the development.

NARRATIVE REPORT

The site won Best Residential and the Lord Mayor's Award at the York Design Awards in recognition of the high-quality, mixed tenure community. Sales across the latter phases of the development have remained strong with the majority of homes sold off-plan. The 6 self-build plots are due to complete by March 2023 and the community build has now been purchased by Yorspace with work due to start in early 2023.

Duncombe Barracks and Burnholme - The next phase of the HDP is underway with Duncombe Barracks and Burnholme both now onsite with Caddick Construction. Duncombe Barracks started on site in July 2022 and works are progressing well to deliver 34 new Passivhaus net zero carbon homes. Burnholme started on site in November 2022 and will deliver a further 78 Passivhaus net zero carbon homes along with 5 self build plots. A successful funding bid to Homes England has meant that the sites will now deliver 60% affordable housing, 40% higher than planning policy requirements for brownfield sites.

Ordnance Lane achieved planning approval in July 2022 following 6 rounds of public engagement which were attended by over 200 local residents and other stakeholders. The development will create 85 new homes including 25 intergenerational apartments, as well as 8 commercial spaces and 2 community spaces and 2 new areas of public open space. All new homes on Ordnance Lane will respond to the climate emergency by being built to certified Passivhaus standard. The project received over £2.4m in OPE funding which will be utilised to commence enabling works.

The Housing Delivery Programme has delivered 65 homes to date as part of the Second-Hand Shared Ownership scheme with Homes England. This programme has been hugely successful, with demand outstripping supply. Through funding applications, the programme has been extended to provide a further 40 second hand shared ownership homes; 15 with support from Homes England and 25 as part of the Devolution deal for the city. The programme supported by the devolution deal includes funds to enable energy efficiency retrofit of the homes to reduce the bills and improve the thermal comfort of the homes

7. TREASURY MANAGEMENT

The Council's year end treasury debt position for 2022/23 compared to 2021/22 is summarised in the table below:

Debt	31/03/2023	31/03/2022
	£000	£000
Balance brought forward	307,269	299,088
Reversal of previous years carrying value	(1,304)	(1,123)
Add new loans taken	-	15,000
Less loans matured in year	(4,700)	(7,000)
Total debt as per Treasury Management Outturn Report	301,265	305,965
In year carrying value adjustment	1,356	1,304
Total Debt at 31st March	302,621	307,269

There were no new PWLB loans were taken during the year. Three PWLB loans totalling £4.700m were repaid during the year.

The Council maintained an average investment balance of £52.422m in 2022/23 compared to £45.722m in 2021/22. The surplus funds earned an average rate of return of 2.02% in 2022/23 compared to 0.10% in 2021/22.

NARRATIVE REPORT

8. PENSIONS

The cost of pensions to the Council continues to increase year on year and remains a major item of expenditure. The Council is a member of the North Yorkshire Pension Fund (NYPF) and the last full actuarial valuation of the fund was carried out as at 31st March 2022.

The Council's overall pension asset is £60,819m (a decrease from a £93,111m liability in 2021/22). The overall defined benefit obligation has decreased and this has been primarily due to a reduction in the present value of scheme liabilities following an increase in the discount rate of 2.0%, a reduction in the CPI inflation assumption by 0.30% and a decrease in the salary increase assumption by 0.30%, which has resulted in a more positive balance sheet position compared to the previous financial year.

Further details can be found in Note 49, Defined Benefit Pension Schemes

9. NON CURRENT ASSETS

The council holds various non current assets which are categorised as follows:

- property, plant and equipment (PPE) this includes council dwellings, land & buildings, infrastructure assets, community assets, surplus assets, assets under construction and tangible plant, vehicle and equipment assets
- intangible assets
- heritage assets
- investment property
- · assets held for sale

The accounting standard IFRS 13 Fair Value Measurement was adopted by the council in 2015/16. In accordance with this accounting standard, the council's Investment Properties and Surplus Assets are valued at fair value and measured at their highest and best use. Assets Held for Sale are measured at the lower of the carrying value on reclassification to this category, or the fair value less costs to sell. The fair value measurements are carried out in accordance with IFRS 13.

All other property, plant and equipment assets, with the exception of assets under construction, community assets and infrastructure assets, are carried at current value. Further details of the measurement bases used are provided in the accounting policies section. Infrastructure and community assets are measured at depreciated historic cost, whilst assets under construction are measured at historic cost. Heritage assets are measured at market value where this exists, or replacement cost. Intangible assets are measured initially at cost and then usually carried at amortised cost.

The Valuation techniques adopted for each category of non current assets are in accordance with the requirements set out in the CIPFA Code of Practice.

The 2022/23 balance sheet value of the council's non current assets (including current assets held for sale) is £1,448.888m. This has increased by £102.641m from the 2021/22 value of £1,346.247m.

Capital enhancements to the value of £66.186m were made to these assets during 2022/23 and Assets to the value of £18.584m were disposed of during the year.

Non current assets were depreciated by £34.434m during 2022/23. This figure includes amortisation of intangible assets.

Valuations on the council's properties are carried out by qualified valuers within the council's Asset and Property Management Team. A revaluation programme exists which set out when each category

NARRATIVE REPORT

of Asset will be valued and during 2022/23 this programme included Civic Amenity Sites and Sports Facilities. In addition, Schools have been revalued again in 2022/23. They were revalued in 2021/22, but due to a combination of rising build costs, land prices and some improvement works, it was agreed they should be revalued again this year to ensure an accurate balance sheet value.

The council's housing stock normally has a full revaluation every 5 years, and desktop revaluations are undertaken on the interim years. In 2022/23, a full revaluation was undertaken at 01/04/2022 and then a desktop valuation was undertaken at 31/03/2023 due to the further significant changes in the housing market during the year. The value of the council's housing stock increased by £59.843m as a result of the 01/04/2022 full revaluation and increased by a further £25.476m as a result of the 31/03/2023 desktop revaluation.

The HRA has increased the type of housing offered with the Shared Ownership Programme. In total, 74 properties have been purchased to date, with 9 being purchased in 2022/23. In addition, we have built 23 new shared ownership properties on the Lowfield Green site. As at the 31 March 2023, equity shares in 89 properties have been sold with 8 properties remaining unsold. Customers have been purchasing an average a 58% share of their property, in addition, four customers have now purchased 100% of their property. This has reduced the current active stock numbers to 93. During 2022/23 the council was successful in attracting £1.999m funding as part of the devolution deal which has been matched with £2,126k of council funds and has allowed the council to purchase 8 properties in the financial year.

The revaluation of some investment properties led to a decrease in their valuation of £18.635m. This is mainly due to the Guildhall being revalued on reclassification to an investment property. This is reflected in note 14 and in the Comprehensive Income and Expenditure statement.

The council's heritage assets increased in value by £4.272m during 2022/23. This increase is reflected in note 13 and also in note 26.

10. OTHER ISSUES

Devolution

On 1 August 2022 the Secretary of State for Levelling Up, Housing and Communities announced that the Government was minded to enter into a Devolution Deal with York and North Yorkshire under which the region would benefit from £540 million of new Government investment to spend on local priorities to produce growth, together with a range of devolved powers. This Devolution Deal is dependent upon the York and North Yorkshire Authorities establishing a Combined Authority for the area with an elected Mayor. In September and October 2022, the two Councils agreed to publish a Scheme to describe the governance of a new Combined Authority and to consult upon the Scheme. The consultation was held for 8 weeks from October to December. A consultation summary and governance structure have been submitted to Government to allow the Secretary of State to consider putting in place the legislation to facilitate the creation of the Combined Authority.

It is expected that the first elections for the Mayor of York and North Yorkshire would be in May 2024. To establish the new Mayoral Combined Authority, the Secretary of State will need to make a Statutory Order under the Local Democracy, Economic Development and Construction Act 2009. This Order will create a new Combined Authority consisting of North Yorkshire Council and the City of York Council and would be Chaired by a Directly elected Mayor who would be given powers directly from government.

NARRATIVE REPORT

City of York Council and North Yorkshire County Council's Executive approved the creation of a Joint Devolution Committee in order to allow decisions to be taken jointly and transparently in respect of the creation of a new Combined Authority. Membership of the committee includes two members from each council, with the Police, Fire and Crime Commissioner and Chair of the LEP attending as non-voting members. The first meeting of the Joint Committee was held on 30 November 2022.

DSG Safety Valve

During 2021/22 the Council was successful in gaining financial support from the DfE as part of the Safety Valve Programme. This resulted in an additional payment of £7.6m of DSG on the 31st March 2022 with a further payment of £4.5m during 2022/23 as a result of the Council meeting the financial targets set out in the Management Plan for the financial year. This has continued to reduce the cumulative deficit to carry forward, which is £2.723m at 31st March 2023. This Safety Valve agreement commits the local authority to bring the DSG into an in-year balanced position by 2025/26. Further payments are conditional on the local authority continuing to meet the targets set out in the Management Plan, and reporting quarterly to the DfE on progress, with the eventual aim of eliminating the in-year deficit by the target date, with additional payments by the DfE eliminating the historic deficit at that point. The Council expects to continue to make good progress in this area and remains on target to deliver the targets set out in the Management Plan.

Page 47 INDEPENDENT AUDITORS REPORT

INDEPENDENT AUDITORS REPORT

STATEMENT OF ACCOUNTS

STATEMENT OF RESPONSIBILITIES

STATEMENT OF RESPONSIBILITIES

1. THE COUNCIL'S RESPONSIBILITIES

The Council is required to:

- Make arrangements for the proper administration of its financial affairs and to secure that one of its
 officers has the responsibility for the administration of those affairs. In this Council that officer is the
 Chief Finance Officer Services (section 151 officer).
- Manage its affairs to secure economic, efficient and effective use of resources and safeguard its assets.
- · Approve the Statement of Accounts.

2. THE SECTION 151 OFFICER'S RESPONSIBILITIES

The Section 151 officer is responsible for the preparation of the Council's Statement of Accounts in accordance with proper practices as set out in the CIPFA/LASAAC Code of Practice on Local Council Accounting in the United Kingdom (the Code).

In preparing this Statement of Accounts, the Section 151 officer has:

- Selected suitable accounting policies and then applied them consistently
- Made judgements and estimates that were reasonable and prudent
- Complied with the code.

The Section 151 officer has also:

- Kept proper accounting records that were up to date
- Taken reasonable steps for the prevention and detection of fraud and other irregularities

3. CERTIFICATION OF THE ACCOUNTS

I certify that the Statement of Accounts presents fairly the position of the City of York Council at 31 March 2023 and its income and expenditure for the year ended 31 March 2023.

Signed Dated 20.06.2023

Debbie Mitchell, ACMA

Chief Finance Officer

4. APPROVAL OF THE ACCOUNTS

I certify that the Statement of Accounts has been approved by a resolution of the Audit & Governance Committee of City of York Council in accordance with the Accounts and Audit Regulations 2015.

The Statement of Accounts was approved by Audit and Governance Committee on:

Signed Dated

Cllr A Hollyer

Chair, Audit and Governance Committee

MAIN FINANCIAL STATEMENTS

comprehensive incoPage 52 penditure statement

Comprehensive Income and Expenditure Statement

			2022/23			2021/22	
		Gross		Net	Gross		Net
		Exp.	Income	Exp.	Ехр.	Income	Exp.
	Note	£000's	£000's	£000's	£000's	£000's	£000's
Service Costs							
Public Health		9,708	(8,972)	736	10,451	(10,791)	(340)
Housing Revenue Account		35,625	(37,765)	(2,140)	31,640	(36,302)	(4,662)
Adult Social Care and Integration		106,496	(35,121)	71,375	109,127	(40,840)	68,287
Children and Education		143,226	(109,877)	33,349	130,197	(103,502)	26,695
Place		90,143	(44,700)	45,443	93,767	(55,777)	37,990
Corporate Services and Governance		87,241	(43,298)	43,943	105,285	(31,460)	73,825
Customer and Communities		41,269	(10,680)	30,589	36,612	(9,399)	27,213
Cost of Services		513,708	(290,413)	223,295	517,079	(288,071)	229,008
Other Operating Expenditure	(9)			594			2,419
Financing and Investment Income and Expenditure	(10)			29,607			12,523
Taxation and Non-Specific Grant Income	(11)			(207,591)			(242,300)
(Surplus)/Deficit on Provision of Services	(30)			45,905			1,650
Revaluation (gains) on non current assets	(26)			(109,049)			(50,390)
Impairment losses on non current assets							_
Surplus or deficit from investments in equity instruments designated at fair value through other comprehensive							
income Collection Fund balance write off	(16)			(484)			200
Fair value not recycled through Surplus or deficit on provision of	(26)			(2)			
services on derecognition Re-measurement of net defined	(49)						200
benefit/ liability	()			(178,578)			(90,105)
Other Comprehensive Income and Expenditure				(288,113)			(140,095)
Total Comprehensive Income and Expenditure				(242,208)			(138,445)

This statement shows the accounting cost in the year of providing services in accordance with generally accepted accounting practice, rather than the amount to be funded from taxation. Councils raise taxation to cover expenditure in accordance with regulations and this may be different from the accounting cost. The taxation position is shown in the Movement in Reserves Statement.

MOVEMENT IN RESERVES STATEMENT

Movement in Reserves Statement

This statement shows the movement in the year on the different reserves held by the Council, analysed into 'usable reserves' (i.e. those that can be applied to fund expenditure or reduce local taxation) and other reserves and other unusable reserves.

		General Fund Balance	Earmarked General Fund Reserves	Housing Revenue Account	Earmarked HRA Reserves	Major Repairs Reserve	Capital Receipts Reserve	Capital Grants Unapplied	Total Usable Reserves	Unusable Reserves	Total Authority Reserves
2022/23	.	2222	00001	0000'	22221	00001	00001	00001	0005	00001	2000:
Balance at 1 April 2022	Note	£000's (12,130)	£000's (62,972)	£000's (29,569)	£000's (6,086)	£000's (497)	£000's (10,277)	£000's (45,064)	£000's (166,595)	£000's (760,472)	£000's (927,067)
Movement in Reserves during 2022/23		, ,	(, ,				, ,		, ,	, , ,	, ,
(Surplus) /Deficit on Provision of Services		49,074	-	(3,169)		_	-	-	45,905	-	45,905
Other Comprehensive Income and Expenditure movement		-	-	-			-	-	-	(288,113)	(288,113)
Total Comprehensive Expenditure and Income		49,074		(3,169)		•	-	-	45,905	(288,113)	(242,208)
Adjustments between accounting basis & funding basis under regulations	7	(30,153)		5,127		(1,009)	(4,388)	(3,421)	(33,844)	33,844	-
Net Increase/Decrease before Transfers to Earmarked Reserves		18,921	_	1,958	_	(1,009)	(4,388)	(3,421)	12,061	(254,269)	(242,208)
Transfers to/from Earmarked Reserves	8	(18,666)	18,666	(1,816)	1,816	-	-	-	-	-	-
Increase/Decrease in Year		255	18,666	142	1,816	(1,009)	(4,388)	(3,421)	12,061	(254,269)	(242,208)
Balance at 31 March 2023 carried forward		(11,875)	(44,306)	(29,427)	(4,270)	(1,506)	(14,665)	(48,485)	(154,534)	(1,014,741)	(1,169,275)

MOVEMENT IN RESERVES STATEMENT

2021/22:

		General Fund Balance	Earmarked General Fund Reserves	Housing Revenue Account	Earmarked HRA Reserves	Major Repairs Reserve	Capital Receipts Reserve	Capital Grants Unapplied	Total Usable Reserves	Unusable Reserves	Total Authority Reserves
Balance at 1 April 2021 Movement in Reserves during 2021/22	Note	£000's (11,158)	£000's (77,255)	£000's (28,832)	£000's (8,442)	£000's (3,777)	£000's (5,525)	£000's (28,341)	£000's (163,330)	£000's (625,292)	£000's (788,622)
(Surplus) /Deficit on Provision of Services		6,574	-	(4,924)			-	-	1,650	-	1,650
Other Comprehensive Income and Expenditure movement		-	-	-			-	-	-	(140,095)	(140,095)
Total Comprehensive Expenditure and Income		6,574	-	(4,924)			-	-	1,650	(140,095)	(138,445)
Adjustments between accounting basis & funding basis under regulations	7	6,737		6,543		3,280	(4,752)	(16,723)	(4,915)	4,915	-
Net Increase/Decrease before Transfers to Earmarked Reserves		13,311	_	1,619	_	3,280	(4,752)	(16,723)	(3,265)	(135,180)	(138,445)
Transfers to/from Earmarked Reserves	8	(14,283)	14,283	(2,356)	2,356	-	-	-	-	-	-
Increase/Decrease in Year		(972)	14,283	(737)	2,356	3,280	(4,752)	(16,723)	(3,265)	(135,180)	(138,445)
Balance at 31 March 2022 carried forward		(12,130)	(62,972)	(29,569)	(6,086)	(497)	(10,277)	(45,064)	(166,595)	(760,472)	(927,067)

MOVEMENT IN Page 55statement

Split of General Fund Balance between Schools		
and GF	31-Mar-23 £000's	31-Mar-22 £000's
	£000 S	2000 8
Amount of General Fund Balance held by governors under schemes		
to finance schools	(4,434)	(5,189)
Amount of General Fund Balance generally available		
for new expenditure	(7,441)	(6,941)
Total General Fund Balance	(11,875)	(12,130)

вРаде 56 EET

Balance Sheet

	Note	31 March	31 March
		2023	2022
		£000's	£000's
Property, Plant and Equipment	(12)	1,251,406	1,159,058
Investment Property	(14)	72,826	66,466
Intangible Assets	(15)	2,366	2,705
Heritage Assets	(13)	122,290	118,018
Long - Term Investments	(16)	5,080	4,596
Long - Term Debtors	(20)	4,210	4,913
Asset related to Defined Benefit Pension Scheme	(26) / (49)	60,918	0
LONG - TERM ASSETS		1,519,096	1,355,756
Short-Term Investments	(16)	251	51
Assets Held for Sale	(22)	0	0
Inventories	(17)	360	507
Short-Term Debtors	(19)	50,462	63,242
Cash and Cash Equivalents	(21)	13,292	39,048
CURRENT ASSETS		64,365	102,848
Short-Term Borrowing	(16) / (52)	(8,084)	(6,575)
Provisions due to be settled within 12 months	(24)	(831)	(891)
Short-Term Creditors	(23)	(62,083)	(80,656)
Other Short-Term Liabilities	(23)	(5,306)	(4,988)
CURRENT LIABILITIES		(76,304)	(93,110)
Provisions	(24)	(1,776)	(2,045)
Long-Term Borrowing	(16) / (52)	(294,365)	(300,480)
Other Long-Term Liabilities	(16)	(41,741)	(42,791)
Liability related to Defined Benefit Pension Scheme	(26) / (49)	0	(93,111)
LONG-TERM LIABILITIES	(==, (, =)	(337,882)	(438,427)
NET ASSETS		1,169,275	(927,067)
RESERVES		-,,	(==:,==:)
Usable Reserves			
Capital Receipts Reserve		(14,665)	(10,277)
General Fund Balance		(11,875)	(12,130)
Housing Revenue Account Reserve		(29,427)	(29,569)
Major Repairs Reserve		(1,506)	(497)
Capital Grants Unapplied		(48,485)	(45,064)
Earmarked Reserves	(8)	(48,576)	(69,058)
	MIRS	(154,534)	(166,595)
Unusable Reserves			-
Revaluation Reserve		(542,333)	(443,688)
Capital Adjustment Account		(431,109)	(443,880)
Financial Instruments Adjustment Account		1,127	1,146
Financial Instruments Revaluation Reserve		(2,660)	(2,176)
Dedicated Schools Grant Adjustment Account		9,940	9,940
Pensions Reserve		(60,918)	93,111
Collection Fund Adjustment Account		6,970	21,303
Employee Benefit Adjustment Account		4,242	3,772
	(26)	(1,014,741)	(760,472)
TOTAL RESERVES		(1,169,275)	(927,067)
The Delenes Cheet chave the value on at the Delenes C	N	(1,100,210)	(521,001)

The Balance Sheet shows the value as at the Balance Sheet date of the assets and liabilities recognised by the Council. The net assets of the Council (assets less liabilities) are matched by the reserves held by the Council

cash FIPage 57vient

Cash flow Statement

	Note	2022/23	2021/22
		£000's	£000's
Net (Surplus)/Deficit on the provision of Services		45,905	1,650
Adjustments to the Net (Surplus)/Deficit on the Provision of Services for non-cash movements	(27)	(93,544)	(97,810)
Adjustments for items included in the Net (Surplus)/Deficit on the Provision of Services that are investing and financing activities	(27)	50,945	54,762
Net Cash Flows from Operating Activities		3,306	(41,398)
Investing Activities	(28)	16,135	17,120
Financing Activities	(29)	6,315	(5,516)
Net (Increase)/Decrease in Cash and Cash Equivalents		25,756	(29,794)
Cash and Cash Equivalents at the beginning of the reporting period	(21)	(39,048)	(9,254)
Cash and Cash Equivalents at the end of the reporting period	(21)	(13,292)	(39,048)

This statement shows the changes in cash and cash equivalents of the Council during the reporting period.

NOTES TO THE MAIN FINANCIAL STATEMENTS

NOTES TO THE MAPage 59 L STATEMENTS

1. ACCOUNTING POLICIES

I. General

The Statement of Accounts summarises the Council's transactions for the 2022/23 financial year and its position at the year-end of 31 March 2023. The Council is required to prepare an annual Statement of Accounts by the Accounts and Audit Regulations 2015, which those Regulations require to be prepared in accordance with proper accounting practices. These practices primarily comprise the Code of Practice on Local Authority Accounting in the United Kingdom 2021/22 supported by International Financial Reporting Standards (IFRS) and statutory guidance issued by government.

The accounting convention adopted in the Statement of Accounts is principally historical cost, modified by the revaluation of certain categories of non-current assets and financial instruments.

II. Accruals of Income and Expenditure

Activity is accounted for in the year that it takes place, not simply when cash payments are made or received. In particular:

- Revenue from contracts with service recipients, whether for services or the provision of goods, is recognised when the goods or services are transferred to the service recipient in accordance with the performance obligations in the contract.
- Supplies are recorded as expenditure when they are consumed. Where there is a gap between
 the date supplies are received and their consumption, they are carried as inventories on the
 Balance Sheet.
- Expenses in relation to services received (including services provided by employees) are recorded as expenditure when the services are received rather than when payments are made.
- Interest receivable on investments and payable on borrowings is accounted for respectively as income and expenditure on the basis of the effective interest rate for the relevant financial instrument rather than the cash flows fixed or determined by the contract.
- Where revenue and expenditure have been recognised but cash has not been received or paid, a debtor or creditor for the relevant amount is recorded in the Balance Sheet. Where debts may not be settled, the balance of debtors is written down and a charge made to revenue for the income that might not be collected.

III. Cash and Cash Equivalents

Cash is represented by cash in hand and deposits with financial institutions repayable without penalty on notice of not more than 24 hours. Cash equivalents are highly liquid investments that mature in no more than 30 days or less from the date of acquisition and that are readily convertible to known amounts of cash with insignificant risk of change in value.

In the Cash Flow Statement, cash and cash equivalents are shown net of bank overdrafts that are repayable on demand and form an integral part of the Council's cash management.

IV. Exceptional Items

When items of income and expense are material, their nature and amount is disclosed separately, either on the face of the Comprehensive Income and Expenditure Statement or in the notes to the accounts, depending on how significant the items are to an understanding of the Council's financial performance.

NOTES TO THE IPage 60: IAL STATEMENTS

V. Prior Period Adjustments, Changes in Accounting Policies and Estimates and Errors

Prior period adjustments may arise as a result of a change in accounting policies or to correct a material error. Changes in accounting estimates are accounted for prospectively, ie in the current and future years affected by the change and do not give rise to a prior period adjustment.

Changes in accounting policies are only made when required by proper accounting practices or the change provides more reliable or relevant information about the effect of transactions, other events and conditions on the Council's financial position or financial performance. Where a change is made, it is applied retrospectively (unless stated otherwise) by adjusting opening balances and comparative amounts for the prior period as if the new policy had always been applied.

Material errors discovered in prior period figures are corrected retrospectively by amending opening balances and comparative amounts for the prior period.

VI. Charges to Revenue for Non-Current Assets

Services, support services and trading accounts are debited with the following amounts to record the cost of holding non-current assets during the year:

- · depreciation attributable to the assets used by the relevant service,
- revaluation and impairment losses on assets used by the service where there are no accumulated gains in the Revaluation Reserve against which the losses can be written off,
- amortisation of intangible non-current assets attributable to the service.

The Council is not required to raise council tax to fund depreciation, revaluation and impairment losses or amortisations. However, it is required to make an annual contribution from revenue towards the reduction in its overall borrowing requirement equal to an amount calculated on a prudent basis determined by the Council in accordance with statutory guidance. Depreciation, revaluation and impairment losses and amortisations are therefore replaced by the Minimum Revenue Provision (MRP) contribution in the General Fund Balance, by way of an adjusting transaction with the Capital Adjustment Account in the Movement in Reserves Statement for the difference between the two.

VII. Employee Benefits

Benefits Payable during Employment

Short-term employee benefits are those due to be settled within 12 months of the year-end. They include such benefits as wages and salaries, paid annual leave and paid sick leave, bonuses and non-monetary benefits (eg cars) for current employees and are recognised as an expense for services in the year in which employees render service to the Council. An accrual is made for the cost of holiday entitlements (or flexi-leave) earned by employees but not taken before the year-end which employees can carry forward into the next financial year. The accrual is made at the wage and salary rates applicable in the following accounting year, being the period in which the employee takes the benefit. The accrual is charged to Surplus or Deficit on the Provision of Services, but then reversed out through the Movement in Reserves Statement so that holiday benefits are charged to revenue in the financial year in which the holiday absence occurs.

Termination Benefits

Termination benefits are amounts payable as a result of a decision by the Council to terminate an officer's employment before the normal retirement date or an officer's decision to accept voluntary redundancy and are charged on an accruals basis to the appropriate service in the Comprehensive Income and Expenditure Statement at the earlier of when the authority can no longer withdraw the offer of those benefits or when the authority recognises costs for a restructuring.

NOTES TO THE MAPage 61L STATEMENTS

Where termination benefits involve the enhancement of pensions, statutory provisions require the General Fund balance to be charged with the amount payable by the Council to the pension fund or pensioner in the year, not the amount calculated according to the relevant accounting standards. In the Movement in Reserves Statement, appropriations are required to and from the Pensions Reserve to remove the notional debits and credits for pension enhancement termination benefits and replace them with debits for the cash paid to the pension fund and pensioners and any such amounts payable but unpaid at the year-end.

Post Employment Benefits

Employees of the Council are members of three separate pension schemes:

- The Teachers' Pension Scheme, administered by Capita Teachers' Pensions on behalf of the Department for Education (DfE).
- The NHS Pensions Scheme, administered by NHS Pensions.
- The Local Government Pensions Scheme, administered by North Yorkshire County Council.

All schemes provide defined benefits to members (retirement lump sums and pensions), earned as employees worked for the Council.

However, the arrangements for the teachers' and NHS schemes mean that liabilities for these benefits cannot ordinarily be identified specifically to the Council. These schemes are therefore accounted for as if they were a defined contribution scheme and no liability for future payments of benefits is recognised in the Balance Sheet. The Children's and Education Services line in the Comprehensive Income and Expenditure Statement is charged with the employer's contributions payable to Teachers' Pensions in the year. The Public Health Services line in the Comprehensive Income and Expenditure Statement is charged with the employer's contributions payable to the NHS Pension Scheme in the year.

The Local Government Pension Scheme

The Local Government Scheme is accounted for as a defined benefits scheme:

- The liabilities of the North Yorkshire Pension Fund (NYPF) attributable to the Council are included in the Balance Sheet on an actuarial basis using the projected unit method ie an assessment of the future payments that will be made in relation to retirement benefits earned to date by employees, based on assumptions about mortality rates, employee turnover rates, etc, and projections of projected earnings for current employees. Further information can be found in NYPF's Annual Report that is available upon request from Financial Services, County Hall, Northallerton, DL7 8AL.
- Liabilities are discounted to their value at current prices, using a discount rate of 4.7% as at 31st March 2023.
- The assets of the NYPF attributable to the Council are included in the Balance Sheet at their fair value:
 - quoted securities current bid price
 - unquoted securities professional estimate
 - unitised securities current bid price
 - property market value.
- The change in the net pensions liability is analysed into the following components:
 - current service cost the increase in liabilities as a result of years of service earned this
 year allocated in the Comprehensive Income and Expenditure Statement to the services
 for which the employees worked
 - past service cost the increase in liabilities arising from current year decisions whose effect relates to years of service earned in earlier years – debited to the Surplus or Deficit on the Provision of Services in the Comprehensive Income and Expenditure Statement
 - net interest on the defined benefit liability ie net interest expense for the Council the change during the period in the net defined benefit liability that arises from the passage of time charged to the Financing and Investment Income and Expenditure line of the Comprehensive Income and Expenditure Statement. This is calculated by applying the

NOTES TO THE IPage 62: IAL STATEMENTS

discount rate used to measure the defined benefit obligation at the beginning of the period to the net defined benefit liability at the beginning of the period, taking into account any changes in the net defined benefit obligation during the period as a result of contribution and benefit payments.

- Re-measurement comprising
 - the return on plan assets excluding amounts included in net interest on the net defined benefit liability charged to the Pensions Reserve as Other Comprehensive Income and Expenditure
 - actuarial gains and losses changes in the net pensions liability that arise because events have not coincided with assumptions made at the last actuarial valuation or because the actuaries have updated their assumptions – debited to the Pensions Reserve
 - contributions paid to the NYPF cash paid as employer's contributions to the pension fund in settlement of liabilities; not accounted for as an expense.

In relation to retirement benefits, statutory provisions require the General Fund balance to be charged with the amount payable by the Council to the pension fund or directly to pensioners in the year, not the amount calculated according to the relevant accounting standards. In the Movement in Reserves Statement, this means that there are appropriations to and from the Pensions Reserve to remove the notional debits and credits for retirement benefits and replace them with debits for the cash paid to the pension fund and pensioners and any such amounts payable but unpaid at the year-end. The negative balance that arises on the Pensions Reserve thereby measures the beneficial impact to the General Fund of being required to account for retirement benefits on the basis of cash flows rather than as benefits are earned by employees.

Discretionary Benefits

The Council also has restricted powers to make discretionary awards of retirement benefits in the event of early retirements. Any liabilities estimated to arise as a result of an award to any member of staff (including teachers) are accrued in the year of the decision to make the award and accounted for using the same policies as are applied to the NYPF.

VIII. Events After the Balance Sheet Date

Events after the Balance Sheet date are those events, both favourable and unfavourable, that occur between the end of the reporting period and the date when the Statement of Accounts is authorised for issue. Two types of events can be identified:

- those that provide evidence of conditions that existed at the end of the reporting period the Statement of Accounts is adjusted to reflect such events
- those that are indicative of conditions that arose after the reporting period the Statement of
 Accounts is not adjusted to reflect such events, but where a category of events would have a
 material effect, disclosure is made in the notes of the nature of the events and their estimated
 financial effect.

Events taking place after the date of authorisation for issue are not reflected in the Statement of Accounts

NOTES TO THE MAPage 63 L STATEMENTS

IX. Fair Value Measurement of Non-Financial Assets

The authority's accounting policy for fair value measurement of financial assets is set out in note X Financial Instruments. The Council also measures some of its non-financial assets such as surplus assets, investment properties and some of its financial instruments (where applicable) at fair value at each reporting date. Fair value is the price that would be received to sell an asset or paid to transfer a liability in an orderly transaction between market participants at the measurement date. The fair value measurement assumes that the transaction to sell the asset or transfer the liability takes place either:

- a) In the principal market for the asset or liability, or
- b) In the absence of a principal market, in the most advantageous market for the asset or liability.

The Council measures the fair value of an asset or liability using the assumptions that market participants would use when pricing the asset or liability, assuming the market participants act in their economic best interest.

When measuring the fair value of a non-financial asset, the Council takes into account a market participant's ability to generate economic benefits by using the asset in its highest and best use or by selling it to another market participant that would use the asset in its highest and best use.

The Council uses valuation techniques that are appropriate in the circumstances and for which sufficient data is available, maximising the use of relevant observable inputs and minimising the use of unobservable inputs.

Inputs to the valuation techniques in respect of assets and liabilities for which fair value is measured or disclosed in the Council's financial statements are categorised within the fair value hierarchy, as follows:

- Level 1 quoted prices (unadjusted) in active markets for identical assets or liabilities that the Council can access at the measurement date. It is considered that no property is identical and hence Level 1 observable inputs do not exist in the property market as opposed to say shares in private companies
- Level 2 inputs other than quoted prices included within Level 1 that are observable for the asset or liability, either directly or indirectly
- Level 3 unobservable inputs for the asset or liability

X. Financial Instruments

In the 2018/19 Statement of Accounts the Council transitioned to the accounting standard IFRS 9 Financial Instruments which introduced new classifications and measurement of financial assets along with a new model for impairing financial assets based on expected credit loss. The accounting policy that follows recognises the IFRS 9 standard and further information detailing the judgements and classifications for the Council's Financial Instrument assets can be found in Note 16.

Financial Liabilities

Financial liabilities are recognised on the Balance Sheet when the Council becomes a party to the contractual provisions of a financial instrument. Such instruments are initially measured at fair value and are carried at their amortised cost. Annual charges to the Financing and Investment Income and Expenditure line in the Comprehensive Income and Expenditure Statement for interest payable are based on the carrying amount of the liability, multiplied by the effective rate of interest for the instrument. The effective interest rate is the rate that exactly discounts estimated future cash payments over the life of the instrument to the amount at which it was originally recognised.

NOTES TO THE IPage 64 HAL STATEMENTS

For the majority of the borrowings that the Council has, this means that the amount presented in the Balance Sheet is the outstanding principal repayable (plus accrued interest); and interest charged to the Comprehensive Income and Expenditure Statement is the amount payable for the year according to the loan agreement.

Gains and losses on the repurchase or early settlement of borrowing are credited and debited to the Financing and Investment Income and Expenditure line in the Comprehensive Income and Expenditure Statement in the year of repurchase/settlement. However, where repurchase has taken place as part of a restructuring of the loan portfolio that involves the modification or exchange of existing instruments, the premium or discount is respectively deducted from or added to the amortised cost of the new or modified loan and the write-down to the Comprehensive Income and Expenditure Statement is spread over the life of the loan by an adjustment to the effective interest rate.

Where premiums and discounts have been charged to the Comprehensive Income and Expenditure Statement, regulations allow the impact on the General Fund Balance to be spread over future years. The Council has a policy of spreading the gain or loss over the term that was remaining on the loan against which the premium was payable or discount receivable when it was repaid. The reconciliation of amounts charged to the Comprehensive Income and Expenditure Statement to the net charge required against the General Fund Balance is managed by a transfer to or from the Financial Instruments Adjustment Account in the Movement in Reserves Statement.

For loans taken out at concessionary rates, either interest free or at less than prevailing market rates, the effective interest rate is calculated. The value of the loan is discounted using a prevailing market rate at the date of drawdown to reflect the benefit obtained by the Council. The fair value of the loan is taken to the Financial Instruments Adjustment Account and amortised based on the assumed interest rate per annum. The balance on the Financial Instruments Adjustment Account is written down annually in line with the loan amortisation until the value of the loan at redemption equals the value of the loan originally drawn down. Notional interest is debited to the Financing and Investment Income and Expenditure line in the Comprehensive Income and Expenditure Statement reflecting the prevailing market rate used to discount the loan, with the difference serving to increase the amortised cost of the loan in the Balance Sheet. The reconciliation of amounts between the Comprehensive Income and Expenditure Statement and Balance Sheet is managed by a transfer to or from the Financial Instruments Adjustment Account in the Movement in Reserves Statement.

Financial Assets

Financial assets are classified based on a classification and measurement approach that reflects the business model for holding the financial assets and their cash flow characteristics. There are three main classes of financial assets measured at:

- Amortised Cost
- Fair Value through Profit or Loss (FVPL)
- Fair Value through Other Comprehensive Income (FVOCI)

The authority's business model is to hold investments to collect contractual cash flows. Financial assets are therefore classified as amortised cost, except for those whose contractual payments are not solely payment of principal and interest (i.e. where the cash flows do not take the form of a basic debt instrument).

Financial Assets measured at Amortised Cost

Financial assets measured at Amortised Cost are recognised on the Balance Sheet when the authority becomes a party to the contractual provisions of a financial instrument and are initially measured at fair value. They are subsequently measured at their amortised cost. Annual credits to the Financing and Investment Income and Expenditure line in the Comprehensive Income and Expenditure Statement for interest receivable are based on the carrying amount of the asset multiplied by the effective rate of interest for the instrument. For most of the financial assets held by the authority, this means that the amount presented in the Balance Sheet is the outstanding principal

NOTES TO THE MAPage 65 L STATEMENTS

receivable (plus accrued interest) and interest credited to the Comprehensive Income and Expenditure Statement is the amount receivable for the year in the loan agreement.

For loans made at less than market rates (soft loans) a loss is recorded in the Comprehensive Income and Expenditure Statement (debited to the appropriate service) for the present value of the interest that will be foregone over the life of the instrument, resulting in a lower amortised cost than the outstanding principal.

Interest is credited to the Financing and Investment Income and Expenditure line in the Comprehensive Income and Expenditure Statement at a marginally higher effective rate of interest than the rate receivable, with the difference serving to increase the amortised cost of the loan in the Balance Sheet. Statutory provisions require that the impact of soft loans on the General Fund Balance is the interest receivable for the financial year – the reconciliation of amounts debited and credited to the Comprehensive Income and Expenditure Statement to the net gain required against the General Fund Balance is managed by a transfer to or from the Financial Instruments Adjustment Account in the Movement in Reserves Statement.

Any gains and losses that arise on the derecognition of an asset are credited or debited to the Financing and Investment Income and Expenditure line within the Surplus or Deficit on the Provision of Services in the Comprehensive Income and Expenditure Statement.

Expected Credit Loss Model

The authority recognises expected credit losses on all of its financial assets held at amortised cost, either on a 12-month or lifetime basis. The expected credit loss model also applies to lease receivables and contract assets. Only lifetime losses are recognised for trade receivables (debtors) held by the authority.

Impairment losses are calculated to reflect the expectation that the future cash flows might not take place because the borrower could default on their obligations. Credit risk plays a crucial part in assessing losses. Where risk has increased significantly since an instrument was initially recognised, losses are assessed on a lifetime basis. Where risk has not increased significantly or remains low, losses are assessed on the basis of 12-month expected losses.

For financial assets carried at amortised cost impairment and expected credit loss is netted off from the gross value of the asset to reduce its carrying amount in the balance sheet and a charge is made to the Surplus or Deficit on the Provision of Services in the Comprehensive Income and Expenditure Statement.

Financial Assets measured at Fair Value through Profit of Loss

Financial assets that are measured at FVPL are recognised on the Balance Sheet when the authority becomes a party to the contractual provisions of a financial instrument and are initially measured and carried at fair value. Fair value gains and losses are recognised as they arise in the Surplus or Deficit on the Provision of Services under Financing and Investment Income and Expenditure.

Fair value of an asset is the price that would be received to sell an asset in an orderly transaction between market participants at the measurement date. The fair value measurements of the financial assets are based on the following techniques:

- instruments with quoted market prices the market price
- other instruments with fixed and determinable payments discounted cash flow analysis.

The inputs to the measurement techniques are categorised in accordance with the following three levels:

- Level 1 inputs quoted prices (unadjusted) in active markets for identical assets that the authority can access at the measurement date.
- Level 2 inputs inputs other than quoted prices included within Level 1 that are observable for the asset, either directly or indirectly.
- Level 3 inputs unobservable inputs for the asset.

NOTES TO THE IPage 66: IAL STATEMENTS

Any gains and losses that arise on the derecognition of the asset are credited or debited to the Financing and Investment Income and Expenditure line within the Surplus or Deficit on the Provision of Services in the Comprehensive Income and Expenditure Statement.

Financial Assets measured at Fair Value through Other Comprehensive Income

Financial assets that are measured at FVOCI are recognised on the Balance Sheet when the Authority becomes a party to the contractual provisions of a financial instrument and are initially measured and carried at fair value. Fair value gains and losses are recognised as they arise in Other Comprehensive Income and Expenditure.

Changes in impairment over the lifetime of the instrument are credited or debited to the Financing and Investment Income and Expenditure line within the Surplus or Deficit on the Provision of Services in the Comprehensive Income and Expenditure Statement.

When an instrument measured at FVOCI is derecognised the fair value is transferred out of the Financial Instruments Revaluation Reserve Account and credited or debited to the Financing and Investment Income and Expenditure line within the Surplus or Deficit on the Provision of Services in the Comprehensive Income and Expenditure Statement. Any gains or losses on derecognition are also credited or debited to the Financing and Investment Income and Expenditure line within the Surplus or Deficit on the Provision of Services in the Comprehensive Income and Expenditure Statement.

Financial Assets designated to Fair Value through Other Comprehensive Income

IFRS 9 permits equity instruments not held for trading to be considered for designation to FVOCI. The decision to designate is based on which accounting treatment and presentation of fair value best reflects the Council's reason for investment and the business model for holding the investment. Designation can only be made at initial recognition and the decision to designate an equity instrument is irrevocable.

For equity instruments designated to FVOCI the Council holds these at fair value on the Balance Sheet. The fair value measurements of the financial assets are based on the following techniques:

- instruments with quoted market prices the market price
- other instruments with fixed and determinable payments discounted cash flow analysis
- equity shares with no quoted market prices IFRS 13 Adjusted Net Asset Value method.

The fair value is measured annually with increases and decreases credited or debited to Other Comprehensive Income and Expenditure in the Comprehensive Income and Expenditure Statement. In order that gains and losses from movements in fair value are not reflected in the General Fund Balance, the movement in fair value is balanced off in the Financial Instruments Revaluation Reserve Account in the Movement in Reserves Statement.

When an equity instrument designated FVOCI is derecognised the fair value is reversed out of the Financial Instruments Revaluation Reserve Account and transferred to the General Fund balance in the Movement in Reserves Statement. Any gains or losses on derecognition are credited or debited to the Financing and Investment Income and Expenditure line within the Surplus or Deficit on the Provision of Services in the Comprehensive Income and Expenditure Statement.

Further information on equity instruments designated to FVOCI can be found in the Financial Instruments section of the Statement of Accounts under Note 16.

NOTES TO THE MAPage 67 L STATEMENTS

XI. Government Grants and Contributions

Whether paid on account, by instalments or in arrears, government grants and third party contributions and donations are recognised as due to the Council when there is reasonable assurance that:

- the Council will comply with the conditions attached to the payments, and
- · the grants or contributions will be received.

Amounts recognised as due to the Council are not credited to the Comprehensive Income and Expenditure Statement until conditions attached to the grant or contribution have been satisfied Conditions are stipulations that specify that the future economic benefits or service potential embodied in the asset acquired using the grant or contribution are required to be consumed by the recipient as specified, or future economic benefits or service potential must be returned to the transferor.

Monies advanced as grants and contributions for which conditions have not been satisfied are carried in the Balance Sheet as creditors. When conditions are satisfied, the grant or contribution is credited to the relevant service line (attributable revenue grants and contributions) or Taxation and Non-Specific Grant Income (non-ring fenced revenue grants and all capital grants) in the Comprehensive Income and Expenditure Statement.

Where capital grants are credited to the Comprehensive Income and Expenditure Statement, they are reversed out of the General Fund Balance in the Movement in Reserves Statement. Where the grant has yet to be used to finance capital expenditure, it is posted to the Capital Grants Unapplied reserve. Where it has been applied, it is posted to the Capital Adjustment Account. Amounts in the Capital Grants Unapplied reserve are transferred to the Capital Adjustment Account once they have been applied to fund capital expenditure.

XII. Heritage Assets

The Council's Heritage Assets are grouped into four main areas:

- (a) Heritage properties
- (b) Art Collection
- (c) Mansion House Collection and Civic Regalia
- (d) Museum Collections

All categories of heritage assets increase the knowledge, understanding and appreciation of the Council's history and local area. Heritage Assets are recognised and measured (including the treatment of revaluation gains and losses) in accordance with the Council's accounting policies on property, plant and equipment. However, some of the measurement rules are relaxed in relation to heritage assets, further detail is provided below.

The accounting policies in relation to intangible heritage assets are not included in this document as no intangible heritage assets have been identified. All heritage assets are tangible.

Records for Heritage Properties are maintained by the Council's Asset & Property Management team, whilst records for the contents of the Art Gallery are held by York Museums Trust. Items from the Museum, Art Gallery and Mansion House collections are on view for members of the public to see at these sites.

The Council's collections of heritage assets are accounted for as follows.

Heritage properties – assets are valued in accordance with the property RICS guidance and for heritage assets where a market value exists, the assets are valued at fair value market value. Where

NOTES TO THE IPage 68 IAL STATEMENTS

no market value exists, the value stated is replacement cost. All valuations are recorded on a valuation certificate.

The code recognises that it may not be possible to value all heritage assets due to their size and unique historical importance. Four such assets have been identified and are consequently not included in the council's balance sheet:

- (a) Medieval City Walls
- (b) Yorkshire Museum and Gardens and Hospitium
- (c) Abbey Walls Marygate and Bootham
- (d) Roman Multangular Tower and adjoining Walls

Art Collection - including paintings (both oil and watercolour) and sketches, is reported in the Balance Sheet at insurance valuation which is based on market values. The art collection is deemed to have indeterminate life and a high residual value, hence the Council does not consider it appropriate to charge depreciation.

The collection is relatively static, and acquisitions and donations are rare. If acquisitions did occur, they would initially be recognised at cost and donations would be recognised at valuation provided by external valuers and with reference to appropriate commercial markets for the paintings using the most relevant and recent information from sales at auctions.

Mansion House Collection and Civic Regalia – are recorded on the 2022/23 balance sheet using the valuations provided by an antiques and fine art external valuation expert who revalued the assets in the collection in March 2023. The Regalia and items in the Mansion House are deemed to have indeterminate lives and the Council does not consider it appropriate to charge depreciation. The policy for acquisitions, made by purchase or donation, is the same as for the art collection.

Museum Collections – both Castle Museum and Yorkshire Museum are held in Trust but the collections are insured by the Council. For Castle Museum, the collection is of social history value and therefore has a relatively low insurance valuation which is included on the balance sheet.

Yorkshire Museum, the Council considers that obtaining valuations for the vast majority of items and artefacts exhibited within the museum would involve a disproportionate cost in comparison to the benefits to the users of the Council's financial statements. This is because of the diverse nature of the assets held and the lack of comparable values. The Council does not recognise this collection of heritage assets on the Balance Sheet. The Council does not consider that reliable cost or valuation information can be obtained for items held as a result of archaeological investigations. The diverse nature of the assets held, the lack of comparable market values, the length of time the items have existed results in the Council not recognising these assets on the balance sheet. The Council does not (normally) make any purchases of archaeological items.

Acquisitions are again initially recognised at cost or, if bequeathed or donated at nil consideration, at valuation.

Heritage Assets – General

Impairment: The carrying amounts of heritage assets are reviewed and where there is evidence of impairment e.g. where an item has suffered physical deterioration or breakage or where doubts arise as to its authenticity, it is recognised and measured in accordance with the Council's general policies on impairment – see section on impairment in PPE note XX in this summary of accounting policies.

Disposal: disposal of heritage assets are accounted for in accordance with the Council's general provisions relating to the disposal of property, plant and equipment. Heritage asset disposal proceeds are disclosed separately in the notes to the financial statements and are accounted for in accordance

NOTES TO THE MAPage 69L STATEMENTS

with statutory accounting requirements relating to capital expenditure and capital receipts (again see note XX in this summary of accounting policies).

XIII. Intangible Assets

Expenditure on non-monetary assets that do not have physical substance but are controlled by the Council as a result of past events (e.g. software licences) is capitalised when it is expected that future economic benefits or service potential will flow from the intangible asset to the Council.

Internally generated assets are capitalised where it is demonstrable that the project is technically feasible and is intended to be completed (with adequate resources being available) and the Council will be able to generate future economic benefits or deliver service potential by being able to sell or use the asset. Expenditure is capitalised where it can be measured reliably as attributable to the asset and is restricted to that incurred during the development phase (research expenditure cannot be capitalised).

Expenditure on the development of websites is not capitalised if the website is solely or primarily intended to promote or advertise the Council's goods or services.

Intangible assets are measured initially at cost. Amounts are only revalued where the fair value of the assets held by the Council can be determined by reference to an active market. In practice, no intangible asset held by the Council meets this criterion, and they are therefore carried at amortised cost. The depreciable amount of an intangible asset is amortised over its useful life to the relevant service line(s) in the Comprehensive Income and Expenditure Statement. An asset is tested for impairment whenever there is an indication that the asset might be impaired – any losses recognised are posted to the relevant service line(s) in the Comprehensive Income and Expenditure Statement. Any gain or loss arising on the disposal or abandonment of an intangible asset is posted to the Other Operating Expenditure line in the Comprehensive Income and Expenditure Statement.

Where expenditure on intangible assets qualifies as capital expenditure for statutory purposes, amortisation, impairment losses and disposal gains and losses are not permitted to have an impact on the General Fund Balance. The gains and losses are therefore reversed out of the General Fund Balance in the Movement in Reserves Statement and posted to the Capital Adjustment Account and (for any sale proceeds greater than £10,000) the Capital Receipts Reserve.

XIV. Interests in Companies and Other Entities

An assessment of the Council's interests has been carried out during the year, in accordance with the Code of Practice, to determine the group relationships that exist. Inclusion in the group is dependent upon the extent of the Council's control over the entity demonstrated through ownership, such as a shareholding in an entity or representation on an entity's board of directors. The Council does have a number of interests in companies and other entities, which are not material and thus the production of group accounts is not required for these interests. The main Council interests relate to CYT Ltd which is fully disclosed within the Related Parties disclosure.

The Council has interests in companies and other entities that have the nature of subsidiaries, associates and joint ventures but, due to the values involved, these do not require the Council to prepare Group Accounts. Further detail on all these arrangements can be found within the Related Parties note 41.

XV. Joint Arrangements

Joint arrangements are arrangements by which two or more parties have joint control bound by contract. A Joint Arrangement can be classified as follows:

NOTES TO THE IPage 70: IAL STATEMENTS

- A Joint Venture
- A Joint Operation

Joint Venture

A joint Venture is an arrangement under which two or parties have contractually agreed to share control, such that decisions about the activities of the arrangement are given unanimous consent from all parties.

Joint Operation

A Joint Operation is an arrangement by which the parties that have joint control of the arrangement have the rights to the assets and obligations for the liabilities relating to the arrangement. All parties have joint control with decisions of the activities of the arrangement requiring unanimous consent from all parties. The Council recognises on its Balance Sheet the assets that it controls and the liabilities that it incurs and debits and credits the Comprehensive Income and Expenditure Statement with the expenditure it incurs and the share of income it earns from the activity of the operation.

XVI. Inventories and Long Term Contracts

Inventories are included in the Balance Sheet at the lower of cost and net realisable value.

Long term contracts are accounted for on the basis of charging the Surplus or Deficit on the Provision of Services with the value of works and services received under the contract during the financial year.

XVII. Investment Property

Investment properties are those that are used solely to earn rentals and/or for capital appreciation. The definition is not met if the property is used in any way to facilitate the delivery of services or production of goods or is held for sale.

Investment properties are measured initially at cost and subsequently at fair value, based on the price that would be received to sell an asset in an orderly transaction between market participants at the measurement date. As a non-financial asset, investment properties are measured at highest and best use. Properties are not depreciated but are reviewed annually by the Council's Property and Asset Management team (Royal Institute of Chartered Surveyors registered valuer) according to market conditions at the year-end. Properties over £0.5m are revalued annually whilst properties below this level are revalued under the rolling programme or in the intervening periods if there is considered to be a material difference between the carrying value and the fair value of the property reflecting market conditions at the balance sheet date. Gains and losses on revaluation are posted to the Financing and Investment Income and Expenditure line in the Comprehensive Income and Expenditure Statement. The same treatment is applied to gains and losses on disposal.

Rentals received in relation to investment properties are credited to the Financing and Investment Income line and result in a gain for the General Fund Balance. However, revaluation and disposal gains and losses are not permitted by statutory arrangements to have an impact on the General Fund Balance. The gains and losses are therefore reversed out of the General Fund Balance in the Movement in Reserves Statement and posted to the Capital Adjustment Account and (for any sale proceeds greater than £10,000) the Capital Receipts Reserve.

NOTES TO THE MAPage 71 L STATEMENTS

XVIII. Leases

Leases are classified as finance leases where the terms of the lease transfer substantially all the risks and rewards incidental to ownership of the property, plant or equipment from the lessor to the lessee. All other leases are classified as operating leases.

Where a lease covers both land and buildings, the land and buildings elements are considered separately for classification.

Arrangements that do not have the legal status of a lease but convey a right to use an asset in return for payment are accounted for under this policy where fulfilment of the arrangement is dependent on the use of specific assets.

The Council as Lessee

Finance Leases

Property, plant and equipment held under finance leases is recognised on the Balance Sheet at the commencement of the lease at its fair value measured at the lease's inception (or the present value of the minimum lease payments, if lower). The asset recognised is matched by a liability for the obligation to pay the lessor. Initial direct costs of the Council are added to the carrying amount of the asset. Premiums paid on entry into a lease are applied to writing down the lease liability. Contingent rents are charged as expenses in the periods in which they are incurred.

Lease payments are apportioned between:

- a charge for the acquisition of the interest in the property, plant or equipment applied to write down the lease liability, and
- a finance charge (debited to the Financing and Investment Income and Expenditure line in the Comprehensive Income and Expenditure Statement).

Property, Plant and Equipment recognised under finance leases is accounted for using the policies applied generally to such assets, subject to depreciation being charged over the lease term if this is shorter than the asset's estimated useful life (where ownership of the asset does not transfer to the Council at the end of the lease period).

The Council is not required to raise council tax to cover depreciation or revaluation and impairment losses arising on leased assets. Instead, a prudent annual contribution is made from revenue funds towards the deemed capital investment in accordance with statutory requirements. Depreciation and revaluation and impairment losses are therefore substituted by a revenue contribution in the General Fund Balance, by way of an adjusting transaction with the Capital Adjustment Account in the Movement in Reserves Statement for the difference between the two.

Operating Leases

Rentals paid under operating leases are charged to the Comprehensive Income and Expenditure Statement as an expense of the services benefiting from use of the leased property, plant or equipment. Charges are made on a straight-line basis over the life of the lease, even if this does not match the pattern of payments (e.g. there is a rent-free period at the commencement of the lease).

The Council as Lessor

Finance Leases

Where the Council grants a finance lease over a property or an item of plant or equipment, the relevant asset is written out of the Balance Sheet as a disposal. At the commencement of the lease,

NOTES TO THE IPage 72: IAL STATEMENTS

the carrying amount of the asset in the Balance Sheet (whether Property, Plant and Equipment or Assets Held for Sale) is written off to the Other Operating Expenditure line in the Comprehensive Income and Expenditure Statement as part of the gain or loss on disposal. A gain, representing the Council's net investment in the lease, is credited to the same line in the Comprehensive Income and Expenditure Statement also as part of the gain or loss on disposal (ie netted off against the carrying value of the asset at the time of disposal),matched by a lease (long-term debtor) asset in the Balance Sheet.

Lease rentals receivable are apportioned between:

- a charge for the acquisition of the interest in the property applied to write down the lease debtor (together with any premiums received), and
- finance income (credited to the Financing and Investment Income and Expenditure line in the Comprehensive Income and Expenditure Statement).

The gain credited to the Comprehensive Income and Expenditure Statement on disposal is not permitted by statute to increase the General Fund Balance and is required to be treated as a capital receipt. Where a premium has been received, this is posted out of the General Fund Balance to the Capital Receipts Reserve in the Movement in Reserves Statement. Where the amount due in relation to the lease asset is to be settled by the payment of rentals in future financial years, this is posted out of the General Fund Balance to the Deferred Capital Receipts Reserve in the Movement in Reserves Statement. When the future rentals are received, the element for the capital receipt for the disposal of the asset is used to write down the lease debtor. At this point, the deferred capital receipts are transferred to the Capital Receipts Reserve.

The written-off value of disposals is not a charge against council tax, as the cost of non-current assets is fully provided for under separate arrangements for capital financing. Amounts are therefore appropriated to the Capital Adjustment Account from the General Fund Balance in the Movement in Reserves Statement.

Operating Leases

Where the Council grants an operating lease over a property or an item of plant or equipment, the asset is retained in the Balance Sheet. Rental income is credited to the Other Operating Expenditure line in the Comprehensive Income and Expenditure Statement. Credits are made on a straight-line basis over the life of the lease, even if this does not match the pattern of payments (e.g. there is a premium paid at the commencement of the lease). Initial direct costs incurred in negotiating and arranging the lease are added to the carrying amount of the relevant asset and charged as an expense over the lease term on the same basis as rental income.

XIX. Overheads and Support Services

The costs of overheads and support services are charged to those that benefit from the supply or service in accordance with the costing principles of the CIPFA Service Reporting Code of Practice 22/23 (SeRCOP). The total absorption costing principle is used – the full cost of overheads and support services are shared between users in proportion to the benefits received, with the exception of costs relating to the Council's status as a multifunctional, democratic organisation which are charged under Corporate and Customer Services in the Comprehensive Income and Expenditure Statement.

XX. Property, Plant and Equipment

Assets that have physical substance and are held for use in the production or supply of goods or services, for rental to others, or for administrative purposes and that are expected to be used during more than one financial year are classified as Property, Plant and Equipment.

NOTES TO THE MAPage 73 L STATEMENTS

Recognition

Expenditure on the acquisition, creation or enhancement of Property, Plant and Equipment is capitalised on an accruals basis, provided that it is probable that the future economic benefits or service potential associated with the item will flow to the Council and the cost of the item can be measured reliably. Expenditure that maintains but does not add to an asset's potential to deliver future economic benefits or service potential (ie repairs and maintenance) is charged as an expense when it is incurred.

The Council has a de minimis level of £10k for Property assets. Any properties valued at less than this are not generally added to the Council's balance sheet. The exception to this is when capital money has been used to buy the property, and it would then be included on the balance sheet.

The Council recognises schools in line with the provisions of the Code of Practice, consequently schools are recognised on the balance sheet only if the future economic benefits or service potential associated with the school will flow to the Council. The Council regards that the economic benefits or service potential of a school flows to the Council where the Council has the ability to employ the staff of the school and is able to set the admission criteria.

Voluntary Aided, Voluntary Controlled and Academy schools are not recognised within the Councils financial statements as the Council does not exercise sufficient influence on the governing bodies to warrant recognition. The Council does, however, include the playing fields for Voluntary Aided and Voluntary Controlled schools where these are owned by the Council and have not been included in any Academy conversion.

All elements of the 16 Local Authority controlled schools are shown in the Council's financial statements.

Measurement

Assets are initially measured at cost, comprising:

- the purchase price
- any costs attributable to bringing the asset to the location and condition necessary for it to be capable of operating in the manner intended by management
- the initial estimate of the costs of dismantling and removing the item and restoring the site on which it is located.

The Council does not capitalise borrowing costs incurred whilst assets are under construction.

The cost of assets acquired other than by purchase is deemed to be its fair value, unless the acquisition does not have commercial substance (ie it will not lead to a variation in the cash flows of the Council). In the latter case, where an asset is acquired via an exchange, the cost of the acquisition is the carrying amount of the asset given up by the Council.

Donated assets are measured initially at fair value. The difference between fair value and any consideration paid is credited to the Taxation and Non-Specific Grant Income line of the Comprehensive Income and Expenditure Statement, unless the donation has been made conditionally. Until conditions are satisfied, the gain is held in the Donated Assets Account. Where gains are credited to the Comprehensive Income and Expenditure Statement, they are reversed out of the General Fund Balance to the Capital Adjustment Account in the Movement in Reserves Statement.

Assets are then carried in the Balance Sheet using the following measurement bases:

Community assets & Infrastructure assets – depreciated historical cost

NOTES TO THE IPage 74 IAL STATEMENTS

- assets under construction historical cost
- dwellings current value, determined using the basis of existing use value for social housing (EUV-SH)
- surplus assets the current value measurement base is fair value, estimated at highest and best use from a market participant's perspective
- Specialised assets, for example school buildings, residential homes and hostels, and sports facilities – current value, but because of their specialist nature, are measured at depreciated replacement cost which is used as an estimate of current value
- all other assets:
 - equipment is measured using depreciated historical cost as a proxy for current value
 - buildings and land are measured at current value, determined as the amount that would be paid for the asset in its existing use (existing use value – EUV).

Where there is no market-based evidence of current value because of the specialist nature of an asset, depreciated replacement cost (DRC) is used as an estimate of current value.

Where non-property assets that have short useful lives or low values (or both), depreciated historical cost basis is used as a proxy for current value.

Assets included in the Balance Sheet at current value are revalued sufficiently regularly to ensure that their carrying amount is not materially different from their current value at the year-end, but as a minimum every five years. Increases in valuations are matched by credits to the Revaluation Reserve to recognise unrealised gains. Exceptionally, gains might be credited to the Comprehensive Income and Expenditure Statement where they arise from the reversal of a loss previously charged to a service.

Where decreases in value are identified, they are accounted for by:

- where there is a balance of revaluation gains for the asset in the Revaluation Reserve, the carrying amount of the asset is written down against that balance (up to the amount of the accumulated gains)
- where there is no balance in the Revaluation Reserve or an insufficient balance, the carrying amount of the asset is written down against the relevant service line(s) in the Comprehensive Income and Expenditure Statement.

The Revaluation Reserve contains revaluation gains recognised since 1 April 2007 only, the date of its formal implementation. Gains arising before that date have been consolidated into the Capital Adjustment Account.

Componentisation

All Property assets containing a building are split into two components - Land and Buildings. The buildings are then further reviewed to assess if there are additional components which should be recognised. This assessment is based on the value of the building and the value of the components. A materiality level has been set, below which this additional review will not be done. Only buildings with a valuation greater than £1m will be considered for componentisation, which accounts for approximately 89% of depreciation charged to the Comprehensive Income & Expenditure Account for buildings. The cost of the component should be at least 20% of the value of the building.

Components whose value is under this level will be considered if the circumstances are deemed appropriate. Componentisation will only be done either at the full 5 yearly valuations or when major capital improvements are undertaken.

NOTES TO THE MAPage 75 L STATEMENTS

Impairment

Assets are assessed at each year-end as to whether there is any indication that an asset may be impaired. Where indications exist and any possible differences are estimated to be material, the recoverable amount of the asset is estimated and, where this is less than the carrying amount of the asset, an impairment loss is recognised for the shortfall.

Where impairment losses are identified, they are accounted for by:

- where there is a balance of revaluation gains for the asset in the Revaluation Reserve, the carrying amount of the asset is written down against that balance (up to the amount of the accumulated gains)
- where there is no balance in the Revaluation Reserve or an insufficient balance, the carrying amount of the asset is written down against the relevant service line(s) in the Comprehensive Income and Expenditure Statement.

Where an impairment loss is reversed subsequently, the reversal is credited to the relevant service line(s) in the Comprehensive Income and Expenditure Statement, up to the amount of the original loss, adjusted for depreciation that would have been charged if the loss had not been recognised.

Depreciation

Depreciation is provided for on all Property, Plant and Equipment assets by the systematic allocation of their depreciable amounts over their useful lives. An exception is made for assets without a determinable finite useful life (ie freehold land and certain Community Assets) and assets that are not yet available for use (ie assets under construction).

Depreciation is calculated on the following bases:

- dwellings and other buildings straight-line allocation over the useful life of the property as estimated by the valuer
- Mechanical and electrical components for Allerton Waste Recycling plant reducing balance or straight-line over the life of the components as advised by the valuer.
- vehicles, plant, furniture and equipment straight-line allocation over 3-10 years

Where an item of Property, Plant and Equipment asset has major components whose cost is significant in relation to the total cost of the item, the components will be depreciated separately.

Revaluation gains are also depreciated, with an amount equal to the difference between current value depreciation charged on assets and the depreciation that would have been chargeable based on their historical cost being transferred each year from the Revaluation Reserve to the Capital Adjustment Account.

Disposals and Non-current Assets Held for Sale

When it becomes probable that the carrying amount of an asset will be recovered principally through a sale transaction rather than through its continuing use, it is reclassified as an Asset Held for Sale. The asset is revalued immediately before reclassification and then carried at the lower of this amount and fair value less costs to sell. Where there is a subsequent decrease to fair value less costs to sell, the loss is posted to the Other Operating Expenditure line in the Comprehensive Income and Expenditure Statement. Gains in fair value are recognised only up to the amount of any previous losses recognised in the Surplus or Deficit on Provision of Services. Depreciation is not charged on Assets Held for Sale.

If assets no longer meet the criteria to be classified as Assets Held for Sale, they are reclassified back to non-current assets and valued at the lower of their carrying amount before they were classified as held for sale; adjusted for depreciation, amortisation or revaluations that would have been recognised

NOTES TO THE IPage 76: IAL STATEMENTS

had they not been classified as Held for Sale, and their recoverable amount at the date of the decision not to sell.

Assets that are to be abandoned or scrapped are not reclassified as Assets Held for Sale. When an asset is disposed of or decommissioned, the carrying amount of the asset in the Balance Sheet (whether Property, Plant and Equipment or Assets Held for Sale) is written off to the Other Operating Expenditure line in the Comprehensive Income and Expenditure Statement as part of the gain or loss on disposal. Receipts from disposals (if any) are credited to the same line in the Comprehensive Income and Expenditure Statement also as part of the gain or loss on disposal (ie netted off against the carrying value of the asset at the time of disposal). Any revaluation gains accumulated for the asset in the Revaluation Reserve are transferred to the Capital Adjustment Account.

Amounts received for a disposal in excess of £10,000 are categorised as capital receipts. A proportion of receipts relating to a housing disposal is payable to the Government. The balance of receipts is required to be credited to the Capital Receipts Reserve and can then only be used for new capital investment or set aside to reduce the Council's underlying need to borrow (the capital financing requirement).

The written-off value of disposals is not a charge against council tax, as the cost of non-current assets is fully provided for under separate arrangements for capital financing. Amounts are appropriated to the Capital Adjustment Account from the General Fund Balance in the Movement in Reserves Statement.

XXI. Private Finance Initiative (PFI) and Similar Contracts

PFI and similar contracts are agreements to receive services, where the responsibility for making available the property, plant and equipment needed to provide the services passes to the PFI contractor. As the Council is deemed to control the services that are provided under its PFI schemes, and as ownership of the property, plant and equipment will pass to the Council at the end of the contracts for no additional charge, the Council carries the assets used under the contracts on its Balance Sheet as part of Property, Plant and Equipment.

The original recognition of these assets at fair value (based on the cost to purchase the property, plant and equipment) was balanced by the recognition of a liability for amounts due to the scheme operator to pay for the capital investment. For the Schools PFI, the liability was written down by an initial capital contribution of £4.2m. Four schools are incorporated in the PFI scheme – Hob Moor Primary, Hob Moor Oaks, St Barnabas Primary and St Oswalds Primary. St Barnabas and St Oswalds Primaries belong to the Church of England Diocese and were never included on the LAs balance sheet. However, the two Hob Moor schools was previously owned by the council and were recognised as assets. These two schools became Academies during 2018/19, therefore the accounting treatment is now the same as the two other schools and they are no longer included as assets.

The amounts payable to the PFI operators each year are analysed into five elements:

- fair value of the services received during the year debited to the relevant service in the Comprehensive Income and Expenditure Statement
- finance cost an interest charge on the outstanding Balance Sheet liability, debited to the Financing and Investment Income and Expenditure line in the Comprehensive Income and Expenditure Statement
- contingent rent increases in the amount to be paid for the property arising during the
 contract, debited to the Financing and Investment Income and Expenditure line in the
 Comprehensive Income and Expenditure Statement

NOTES TO THE MAPage 77 L STATEMENTS

- payment towards liability applied to write down the Balance Sheet liability towards the PFI
 operator (the profile of write-downs is calculated using the same principles as for a finance
 lease)
- **lifecycle replacement costs** proportion of the amounts payable is posted to the Balance Sheet as a prepayment and then recognised as additions to Property, Plant and Equipment when the relevant works are eventually carried out.

XXII. Provisions, Contingent Liabilities and Contingent Assets

Provisions

Provisions are made where an event has taken place that gives the Council a legal or constructive obligation that probably requires settlement by a transfer of economic benefits or service potential, and a reliable estimate can be made of the amount of the obligation. For instance, the Council may be involved in a court case that could eventually result in the making of a settlement or the payment of compensation.

Provisions are charged as an expense to the appropriate service line in the Comprehensive Income and Expenditure Statement in the year that the Council becomes aware of the obligation, and are measured at the best estimate at the Balance Sheet date of the expenditure required to settle the obligation, taking into account relevant risks and uncertainties.

When payments are eventually made, they are charged to the provision carried in the Balance Sheet. Estimated settlements are reviewed at the end of each financial year – where it becomes less than probable that a transfer of economic benefits will now be required (or a lower settlement than anticipated is made), the provision is reversed and credited back to the relevant service.

Where some or all of the payment required to settle a provision is expected to be recovered from another party (eg from an insurance claim), this is only recognised as income for the relevant service if it is virtually certain that reimbursement will be received if the Council settles the obligation.

Contingent Liabilities

A contingent liability arises where an event has taken place that gives the Council a possible obligation whose existence will only be confirmed by the occurrence or otherwise of uncertain future events not wholly within the control of the Council. Contingent liabilities also arise in circumstances where a provision would otherwise be made but either it is not probable that an outflow of resources will be required or the amount of the obligation cannot be measured reliably.

Contingent liabilities are not recognised in the Balance Sheet but disclosed in a note to the accounts.

Contingent Assets

A contingent asset arises where an event has taken place that gives the Council a possible asset whose existence will only be confirmed by the occurrence or otherwise of uncertain future events not wholly within the control of the Council.

Contingent assets are not recognised in the Balance Sheet but disclosed in a note to the accounts where it is probable that there will be an inflow of economic benefits or service potential.

XXIII. Reserves

The Council sets aside specific amounts as reserves for future policy purposes or to cover contingencies. Reserves are created by appropriating amounts out of the General Fund Balance in the Movement in Reserves Statement. When expenditure to be financed from a reserve is incurred, it

NOTES TO THE IPage 78: IAL STATEMENTS

is charged to the appropriate service in that year to score against the Surplus or Deficit on the Provision of Services in the Comprehensive Income and Expenditure Statement. The reserve is then appropriated back into the General Fund Balance in the Movement in Reserves Statement so that there is no net charge against council tax for the expenditure.

The category of Unusable Reserves includes those reserves that are kept to manage the accounting processes for non-current assets, financial instruments, and retirement and employee benefits and do not represent usable resources for the Council – these reserves are explained in the relevant notes.

Earmarked Reserves

Amounts set aside for purposes falling outside the definition of provisions, e.g. for future policy purposes or to cover contingencies, have been accounted for as reserves. In line with the code the creation of a reserve is shown by an appropriation entry on the Movement in Reserves. When expenditure to be financed from a reserve is incurred, it is charged to the appropriate service revenue account in that year, and shown in the Net Cost of Services in the Income and Expenditure Account. The use of the reserve is then appropriated back into the General Fund Balance statement so that there is no net charge against council tax for the expenditure.

The earmarked reserves held by the Council are shown in the Core Statements and detailed in note 8.

Usable Reserves

In addition to those funds under the Earmarked Reserves classification there are a number of usable reserves for specific and non specific purposes.

Councils are required by the Accounts and Audit Regulations 2015 to maintain the Major Repairs Reserve (MRR), which controls an element of the capital resources required to be used on HRA assets or for capital financing purposes. Under the new arrangements in the self-financing HRA, to establish the resources available on an annual basis in the Major Repairs Reserve, the regulations require the MRR to be credited with an amount equivalent to the total depreciation charges for all HRA assets.

Unusable Reserves

Certain reserves are kept to manage the accounting processes for non-current assets and retirement benefits and that do not represent usable resources for the Council. These reserves are shown in Note 26.

XXIV. Revenue Expenditure Funded from Capital under Statute

Expenditure incurred during the year that may be capitalised under statutory provisions but that does not result in the creation of a non-current asset has been charged as expenditure to the relevant service in the Comprehensive Income and Expenditure Statement in the year. Where the Council has determined to meet the cost of this expenditure from existing capital resources or by borrowing, a transfer in the Movement in Reserves Statement from the General Fund Balance to the Capital Adjustment Account then reverses out the amounts charged so that there is no impact on the level of council tax.

XXV. Schools

The Code confirms that the balance of control for local authority maintained schools (ie those categories of school identified in the School Standards and Framework Act 1998, as amended) lies with the local authority. The Code also stipulates that those schools' assets, liabilities, reserves and cash flows are recognised in the local authority financial statements (and not the group accounts).

NOTES TO THE MAPage 79L STATEMENTS

Therefore schools' transactions, cash flows and balances are recognised in each of the financial statements of the authority as if they were the transactions, cash flows and balances of the authority.

XXVI. Value Added Tax (VAT)

The Comprehensive Income and Expenditure Account excludes amounts relating to VAT and will be included as an expense only if it is not recoverable from HMRC. VAT receivable is excluded from income within the Council's income and expenditure account.

XXVII. Highways Infrastructure Assets

Highways infrastructure assets include carriageways, footways and cycle tracks, structures (e.g. bridges, underpasses), street lighting, street furniture (e.g. illuminated traffic signals, bollards), traffic management systems and land which together form a single integrated network.

Recognition

Expenditure on the acquisition or replacement of components of the network is capitalised on an accrual basis, provided that it is probable that the future economic benefits associated with the item will flow to the Council and the cost of the item can be measured reliably.

Measurement

Highways infrastructure assets are generally measured at depreciated historical cost. However, this is a modified form of historical cost – opening balances for highways infrastructure assets were originally recorded in balance sheets at amounts of capital undischarged for sums borrowed as at 1 April 1994 (England), which was deemed at that time to be historical cost.

Where impairment losses are identified, they are accounted for by the carrying amount of the asset being written down to the recoverable amount.

Depreciation

Depreciation is provided on the parts of the highways network infrastructure assets that are subject to deterioration or depletion and by the systematic allocation of their depreciable amounts over their useful lives. Depreciation is charged on a straight-line basis.

Annual depreciation is the depreciation amount allocated each year. The useful lives of all Highways Infrastructure assets are reviewed annually and have been amended in 2022/23 to the following:

- Carriageways, Footways and Cycleways 30 years
- Structures 115 years
- Street Lighting and Street Furniture 35 years
- Bus Shelters 25 years
- Traffic Management systems 10 years

Disposals and derecognition

When a component of the network is disposed of or decommissioned, the carrying amount of the component in the Balance Sheet is written off to the 'Other operating expenditure' line in the Comprehensive Income and Expenditure Statement as part of the gain or loss on disposal. Receipts from disposals (if any) are credited to the same line in the Comprehensive Income and Expenditure Statement, also as part of the gain or loss on disposal (ie netted off against the carrying value of the asset at the time of disposal).

NOTES TO THE IPage 80: IAL STATEMENTS

The written-off amounts of disposals are not a charge against council tax, as the cost of non-current assets is fully provided for under separate arrangements for capital financing. Amounts are transferred to the capital adjustment account from the General Fund Balance in the Movement in Reserves Statement.

2. ACCOUNTING STANDARDS THAT HAVE BEEN ISSUED BUT NOT YET ADOPTED

The Code of Practice on Local Authority Accounting in the United Kingdom (the Code) requires the disclosure of information relating to the expected impact of an accounting change that will be required by a new standard which has been issued but is yet to be adopted by the 2022/23 Code.

The Code also requires that changes in accounting policy are to be applied retrospectively unless transitional arrangements are specified, this would, therefore result in an impact on disclosures spanning two financial years.

Accounting changes that are introduced by the 2023/24 Code are:

- IFRS 16 Leases (but only for those Local Authorities that have decided to voluntarily implement IFRS 16 in the 2023/24 year);
- Where an Authority adopted IFRS 16 in 2022/23 but chose to defer implementation of IFRS 16 to PFI/PPP arrangements until 2023/24 information on that more specific accounting change will be required in its 2022/23 Statements of Accounts;
- Definition of Accounting Estimates (Amendments to IAS 8) issued in February 2021;
- Disclosure of Accounting Policies (Amendments to IAS 1 and IFRS Practice Statement 2) issued in February 2021;
- Deferred Tax related to Assets and Liabilities arising from a Single Transaction (Amendments to IAS 12) issued in May 2021; and
- Updating a Reference to the Conceptual Framework (Amendments to IFRS 3) issued in May 2020. Work on the implementation of the Code changes is still ongoing and the full impact on the Council's single entity and group accounts has not been fully assessed yet.

These changes are not expected to have a material impact on the Council's Statement of Accounts.

3. CRITICAL JUDGEMENTS IN APPLYING ACCOUNTING POLICIES

In applying the accounting policies set out in Note 1, the Council has had to make certain judgements about complex transactions or those involving uncertainty about future events.

Future levels of funding for local government – the main critical judgement made in the statement of accounts is regarding the high degree of uncertainty about future levels of funding for local government. There remains no firm date set by Government for the move to 75% business rates retention and changes to how funding is distributed between councils under the fair funding review. Therefore whilst this uncertainty continues it is highly likely that there will be no immediate change to the level of funding

Accounting for schools – Consolidation - In line with the requirements of the Code of Practice on Group Accounts, all maintained schools are now considered to be entities controlled by the Council. Rather than prepare group accounts however, the income, expenditure, liabilities, reserves and cash flows of each schools are recognised in the Council's single entity accounts.

Accounting for schools – Balance sheet recognition – The Council recognises schools in line with the provisions of the Code of Practice, consequently schools are recognised on the balance sheet

NOTES TO THE MAPage 81 L STATEMENTS

only if the future economic benefits or service potential associated with the school will flow to the Council. The Council regards that the economic benefits or service potential of a school flows to the Council where the Council has the ability to employ the staff of the school and is able to set the admission criteria. The Council has undertaken a detailed review to assess the level of control it exercises in relation to both the VA & VC schools. The analysis undertaken considered the governing bodies majority appointment rights and concluded that in all cases the Council did not exercise sufficient influence to warrant recognition of assets in relation to the schools on its balance sheet.

Accounting for schools – Transfer to Academy status – When a school that is held on the Council's balance sheet transfers to Academy status the Council accounts for this as a disposal and subsequent creation of a finance lease (at nil consideration) on the date that the school converts to Academy status.

Further information on the treatment of Voluntary Aided and Voluntary Controlled schools can be found under Accounting Policies point XX.

Group Accounts Boundaries – The Councils group boundaries have been assessed using the criteria outlined in the Code of Practice, which has confirmed the Council has a number of interests in other entities which therefore fall within the boundary. However, the Council's interests in aggregate are not sufficiently material to warrant producing consolidated financial statements when reviewing both quantitative and qualitative information. The Council therefore considers that the reader of the accounts is better served by expanding the related party disclosure note in respect of these interests rather than completing separate group accounts statements. The enhanced related parties note can be found at Note 41.

Allerton Waste Recycling Plant – Componentisation and Depreciation – The Council holds a share in Allerton Waste Recycling Plant which is included in the Council's accounts in Other Land and Buildings (Note 12). Following an external valuation of the site in 2020/21, a judgement was made to continue show the whole asset, including the mechanical and electrical components, under Other Land and Buildings as it is felt that components are an integral part of the site. However, within the Other Land and Buildings header, the asset is split into land, building, and mechanical and electrical component for the purpose of depreciation to reflect their different useful economic lives. The various mechanical and electrical components identified in the valuation have been grouped together as one component but are depreciated separately using the methods and asset lives provided by the valuer. The accounting treatment for Allerton Waste Recycling Plant will be reviewed regularly to ensure the accuracy of depreciation.

4. ASSUMPTIONS MADE ABOUT THE FUTURE AND OTHER MAJOR SOURCES OF ESTIMATION UNCERTAINTY

The Statement of Accounts contains estimated figures based on assumptions made by the Council about the future or that are otherwise uncertain. Estimates are made taking into account historical experience, current trends and other relevant factors. However, as balances cannot be determined with certainty, actual results could be materially different from the assumptions and estimates.

The items in the Council's Balance Sheet at 31 March 2023 for which there is a significant risk of material adjustment in the forthcoming financial year are as follows:

Pensions

Estimation of the net obligation to pay pensions depends on a number of complex judgements relating to the discount rate used, the rate at which salaries are projected to increase, changes in retirement ages, mortality rates and expected returns on pension fund assets. A firm of consulting actuaries is

NOTES TO THE IPage 82: IAL STATEMENTS

engaged to provide the Council with expert advice about the assumptions to be applied. Variations in the key assumptions would have the following impact on the net liability:

- A 0.1% increase in the discount rate would reduce the net pension liability by £11.807m
- A 0.1% increase in the assumed level of pension increases will increase the net pension liability by £11.113m
- An increase in one year of longevity would increase the net pension liability by £18.058m

Property, Plant & Equipment including Investment properties

Assets are depreciated over useful lives that are dependent on assumptions about the level of repairs and maintenance that will be incurred in relation to individual assets. The current economic climate makes it uncertain that the Council will be able to sustain its current spending on repairs and maintenance, bringing into doubt the useful lives assigned to assets. If the useful life of assets is reduced, depreciation increases and the carrying amount of the assets falls. The closing Net Book Value of these assets at 31 March 2023 is £1,251.406m for Property, Plant & Equipment and £72.826m for Investment Properties. It is estimated that the annual depreciation charge for buildings would increase by £0.741m for every year that useful lives are reduced.

5. MATERIAL ITEMS OF INCOME AND EXPENSE

This note identifies material items of income and expenditure that are not disclosed on the face of the Comprehensive Income and Expenditure Statement. For 2022/23 there were no material items of income and expenditure.

6. EVENTS AFTER THE REPORTING PERIOD

Events after the Balance Sheet date are those events, both favourable and unfavourable, that occur between the end of the reporting period and the date when the Statement of Accounts is authorised for issue. Two types of events can be identified

Adjusting Events:

Adjusting events after the balance sheet date are those that are indicative of conditions that existed at the balance sheet date. The Code sets out that where material the financial statements should be amended to reflect the impact of these events.

Non- adjusting Events:

Non Adjusting events after the balance sheet date are those that are indicative of conditions that arose after the reporting period – the Statement of Accounts is not adjusted to reflect these events however material items are disclosed in terms of the nature of the events and their financial effects.

There are no adjusting or non-adjusting events after the balance sheet in 2022/23.

NOTES TO THE MAPage 83L STATEMENTS

7. ADJUSTMENTS BETWEEN ACCOUNTING BASIS AND FUNDING BASIS UNDER REGULATIONS

This note details the adjustments that are made to the total comprehensive income and expenditure recognised by the Council in the year in accordance with proper accounting practice to the resources that are specified by statutory provisions as being available to the Council to meet future capital and revenue expenditure. The movement in reserves statement includes the totals shown in this note.

Adjustments between Accounting Basis and Funding Basis under Regulations – 2022/23

2022/23						
	General Fund Balance	Housing Revenue Account	Major Repairs Reserve	Capital Receipts Reserve	Capital Grants Unapplied	Movement in Unusable Reserves
	£000	£000	£000	£000	£000	£000
Adjustments primarily involving the Capital Adjustm	ent Account	:				
Reversal of items debited or credited to the Compreh	nensive Inco	me and Ex	penditure S	tatement:		
Charges for depreciation and impairment of non- current assets	(22,866)	(10,386)	-		-	33,252
Revaluation losses on Property Plant and Equipment	97	(1,029)	-	-	-	932
Movements in the market value of Investment Properties	(18,635)		-	-	-	18,635
Amortisation of intangible assets	(1,025)	(165)	-	-	-	1,190
Capital grants and contributions applied	27,350	1,318		-	-	(28,668)
Revenue expenditure funded from Capital under statute	(13,136)	-	-	-	-	13,136
Amounts of non-current assets written off on disposal or sale as part of the gain/ loss on disposal to the Comprehensive Income and Expenditure Statement	(4,100)	(14,484)	-	-	-	18,584
Insertion of items not debited or credited to the Com	prehensive i	income and	l Expenditu	re Stateme	nt:	
Statutory provision for the financing of capital investment	6,763	-	-	-	-	(6,763)
Capital expenditure charged against the General Fund and HRA balances	482	2,865	-		<u>-</u>	(3,347)
Adjustments primarily involving the Capital Grants U	Inapplied Ac	count:				
Capital grants and contributions unapplied credited to the Comprehensive Income and Expenditure Statement	13,525	1,947	-	-	(15,472)	-
Application of grants to capital financing transferred to the Capital Adjustment Account	(11,918)	(133)		-	12,051	
Adjustments primarily involving the Capital Receipts	Reserve:					
Transfer of cash sale proceeds credited as part of the gain/ loss on disposal to the Comprehensive Income and Expenditure Statement	2,950	15,906	-	(18,856)	-	-
Transfer of cash loan repayment to the Capital Receipts Reserve	-	- 1	-	(602)	-	602
Use of the Capital Receipts Reserve to finance new capital expenditure Contribution from the Capital Receipts Reserve towards revenue costs under Capital Receipts	-	-	-	15,001	-	(15,001)

flexibility

NOTES TO THE IPage 843IAL STATEMENTS

	General Fund Balance	Housing Revenue Account	Major Repairs Reserve	Capital Receipts Reserve	Capital Grants Unapplied	Movement in Unusable Reserves
	£000	£000	£000	£000	£000	£000
Contribution from the Capital Receipts Reserve to finance the payments to the Government Capital receipts pool	-	-	-	-	-	_
Contribution from the Capital Receipts Reserve to finance disposal costs	-	(69)	-	69	-	-
Contribution from the Capital Receipts Reserve to finance repayment of 141 RTB receipts	-	-	_	-	-	-
Adjustment primarily involving the Major Repairs Re	serve:					
Reversal of Major Repairs Allowance credited to the HRA	-	10,386	(10,386)	-	-	-
Use of the Major Repairs Reserve to finance new capital expenditure		_	9,377			(9,377)
Adjustment primarily involving the Financial Instrum	nents Adjust	ment Acco	unt:			
Amount by which finance costs charged to the Comprehensive Income and Expenditure Statement are different from finance costs chargeable in the year in accordance with statutory requirements	19	,	_		_	(19)
Adjustments primarily involving the Financial Instru		luation Res	erve			(/
Movement in fair value of Financial Instruments			_	_	_	_
Adjustment primarily involving the Pensions Reserv	e:					
Employer's pensions contributions and direct payments to pensioners payable in the year	12,756	522		_	-	(13,278)
Reversal of items relating to retirement benefits debited or credited to the Comprehensive Income and Expenditure Statement	(36,275)	(1,552)		_	_	37,827
Adjustments primarily involving the Collection Fund						0.,02.
Amount by which council tax income credited to the Comprehensive Income and Expenditure Statement is different form council tax income calculated for the year in accordance with statutory requirements	14,331	-	-	<u>-</u>	_	(14,331)
Adjustments primarily involving the Dedicated Scho		diustment A	ccount.			
Transfer of deficit in respect of schools budget		-	-	_	_	_
Adjustment primarily involving the Accumulated Ab	sences Acco	ount:				
Amount by which officer remuneration charged to the Comprehensive Income and Expenditure Statement on an accruals basis is different from remuneration chargeable in the year in accordance with statutory requirements	(471)	1				470
Total Adjustments:	(30,153)	5,127	(1,009)	(4,388)	(3,421)	33,844
. C.a	(55,155)	J, 121	(1,000)	(.,000)	(0,721)	30,044

NOTES TO THE MAPage 85L STATEMENTS

Adjustments between Accounting Basis and Funding Basis under Regulations – 2021/22

2021/22

2021/22	General Fund Balance	Housing Revenue Account	Major Repairs Reserve	Capital Receipts Reserve	Capital Grants Unapplied	Movement in Unusable Reserves
	£000	£000	£000	£000	£000	£000
Adjustments primarily involving the Capital Adjustm	ent Account	t:				
Reversal of items debited or credited to the Compreh	nensive Inco	me and Ex	penditure S	Statement:		
Charges for depreciation and impairment of non- current assets	(17,268)	(8,906)	-	-	-	26,174
Revaluation losses on Property Plant and Equipment	2,043	(369)	-	-	-	(1,674)
Movements in the market value of Investment Properties	273	-	-	-	-	(273)
Amortisation of intangible assets	(1,058)	(3)	-	-	-	1,061
Capital grants and contributions applied	19,279	979	-	-	-	(20,258)
Revenue expenditure funded from Capital under statute	(6,091)	-		-	-	6,091
Amounts of non-current assets written off on disposal or sale as part of the gain/ loss on disposal to the Comprehensive Income and Expenditure Statement	(3,544)	(14,670)	_		-	18,214
Insertion of items not debited or credited to the Com	prehensive	income and	l Expenditu	re Stateme	nt:	
Statutory provision for the financing of capital investment	6,061		-	-	-	(6,061)
Capital expenditure charged against the General Fund and HRA balances	37	3,439	<u> </u>			(3,476)
Adjustments primarily involving the Capital Grants U	Inapplied Ad	count:				
Capital grants and contributions unapplied credited to the Comprehensive Income and Expenditure Statement	20,832	2,502	-	-	(23,334)	-
Application of grants to capital financing transferred to the Capital Adjustment Account	(6,611)	_	-	-	6,611	-
Adjustments primarily involving the Capital Receipts	Reserve:					
Transfer of cash sale proceeds credited as part of the gain/ loss on disposal to the Comprehensive Income and Expenditure Statement	662	17,119	-	(17,781)	-	-
Transfer of cash loan repayment to the Capital Receipts Reserve	-	-	-	(100)	-	100
Use of the Capital Receipts Reserve to finance new capital expenditure	-	-	-	11,854	-	(11,854)
Contribution from the Capital Receipts Reserve towards revenue costs under Capital Receipts flexibility	-	-	-	-	-	-

NOTES TO THE IPage 86 SIAL STATEMENTS

	General Fund Balance	Housing Revenue Account	Major Repairs Reserve	Capital Receipts Reserve	Capital Grants Unapplied	Movement in Unusable Reserves
	£000	£000	£000	£000	£000	£000
Contribution from the Capital Receipts Reserve to finance the payments to the Government Capital receipts pool	-	(1,179)	-	1,179	-	-
Contribution from the Capital Receipts Reserve to finance disposal costs	-	(96)	-	96	-	-
Contribution from the Capital Receipts Reserve to finance repayment of 141 RTB receipts	-	-	-	-	-	-
Adjustment primarily involving the Major Repairs Res	serve:					
Reversal of Major Repairs Allowance credited to the HRA	-	8,905	(8,905)	-	-	-
Use of the Major Repairs Reserve to finance new capital expenditure	-		12,185	-	-	(12,185)
Adjustment primarily involving the Financial Instrum	ents Adjust	ment Accou	unt:			
Amount by which finance costs charged to the Comprehensive Income and Expenditure Statement are different from finance costs chargeable in the year in accordance with statutory requirements	79	_	_		_	(79)
Adjustments primarily involving the Financial Instrum		luation Res	erve			(10)
Movement in fair value of Financial Instruments						
Adjustment primarily involving the Pensions Reserve	9:	-			-	<u> </u>
Employer's pensions contributions and direct payments to pensioners payable in the year	13,108	603		-	-	(13,711)
Reversal of items relating to retirement benefits debited or credited to the Comprehensive Income and Expenditure Statement	(37,855)	(1,779)		<u>-</u>	_	39,634
Adjustments primarily involving the Collection Fund						00,004
Amount by which council tax income credited to the Comprehensive Income and Expenditure Statement is different form council tax income calculated for the year in accordance with statutory requirements	17,023	-	-	_	_	(17,023)
Adjustments primarily involving the Dedicated School		djustment A	ccount:			
Transfer of deficit in respect of schools budget	-	-	-	-	-	-
	ences Acco	ount:				
Adjustment primarily involving the Accumulated Abs	onocs Acce					
Amount by which officer remuneration charged to the Comprehensive Income and Expenditure Statement on an accruals basis is different from remuneration chargeable in the year in accordance with statutory requirements	(233)	(2)	_	_	_	235

NOTES TO THE MAPage 87 L STATEMENTS

8. TRANSFERS TO/FROM EARMARKED RESERVES

This note sets out the amounts set aside from the General Fund and HRA balances in earmarked reserves to provide financing for future expenditure plans and amounts posted back from earmarked reserves to meet General Fund and HRA expenditure in 2022/23:

	Transfers Out	Transfers In	Net mov't	Balance at	Balance at
	During Year	During Year	During Year	31-Mar-23	31-Mar-22
	£000's	£000's	£000's	£000's	£000's
General Fund					
Developers Contributions Unapplied	929	(1,932)	(1,003)	(10,386)	(9,383)
Venture Fund	-	(154)	(154)	(4,538)	(4,384)
Waste Management Reserve	1,202	-	1,202	(829)	(2,031)
Better Care Fund	1,541	-	1,541	-	(1,541)
Yearsley Pool Reserve	536	-	536	(595)	(1,131)
Mental Health Accomodation Programme Public Health COMF Funding	86	-	86	(794)	(880)
Reserve	100	_	100	-	(100)
DSG Reserve	-	(3,120)	(3,120)	(7,217)	(4,097)
NNDR Reserve	29,877	(16,118)	13,759	(9,338)	(23,097)
Miscellaneous	23,758	(18,038)	5,720	(10,608)	(16,328)
Subtotal General Fund	58,029	(39,362)	18,667	(44,305)	(62,972)
HRA					
Miscellaneous	- `	(52)	(52)	(92)	(40)
53rd Week Rent	119	-	119	328	209
HRA Investment Reserve	1,748	-	1,748	(4,507)	(6,255)
Subtotal HRA	1,867	(52)	1,815	(4,271)	(6,086)
Total Earmarked Reserves	59,896	(39,414)	20,482	(48,576)	(69,058)

Reserves

The most significant item held within **Developers Contributions** relates to the Community Stadium.

Venture Fund - This fund was established with an initial capital balance of £4m. The fund makes monies available for Council projects that have the ability to generate expenditure savings or increased income. Advances from the fund are required to be repaid over an appropriate life of the project in relation to the life of the asset

Waste Management Reserve – When the Long Term Waste Contract was agreed by Council, it was agreed to set aside additional funds in order to build up sufficient budget to fund the contractual obligations. These increased budgets have funded waste contractual increases such as Landfill Tax and the balance has been added to a Waste Reserve. This reserve has funded and will continue to fund one off costs relating to the Waste Project such as \$106 obligations, highway improvements and lease payments.

DSG Reserve - This reserve represents the surplus achieved on the Dedicated Schools Grant in the two years since the MHCLG ring-fencing of deficits at 31/03/2021. To understand the overall DSG

NOTES TO THE IPage 88 IAL STATEMENTS

position, reference to Note 39 and the Unusable Reserves section of the Statement of Accounts is required.

Better Care Fund – The Better Care Fund is a pooled budget between City of York Council and Humber & North Yorkshire Integrated Care Board for the provision of certain aspects of health and social care. The s75 agreement governing this arrangement provides the legal mechanism to carry forward and use funds in this reserve

Yearsley Pool Reserve – This reserve was created following a Council decision in February 2015 to approve a sum of £1.5m over a 5 year period towards support for maintaining Yearsley Pool, to be funded from unallocated New Homes Bonus monies

Public Health Contain Outbreak Management Fund – The Contain Outbreak Management Fund (COMF) is funding provided by the Government to Support the additional Public Health Costs incurred dealing with the Covid 19 pandemic. The funding is provided for expenditure incurred in areas such as testing, contact tracing, communications and marketing of public health messages, enforcement measures, support for vulnerable people, support of commercial areas and rough sleepers. Funding was available to cover expenditure up to 31st March 2022 and residual costs into 2022/23.

Mental Health Accommodation Programme - Mental Health Accommodation Programme. This reserve holds the Tees, Esk & Wear Valleys NHS Foundation Trust's initial contribution to the development of specialist mental health housing and support for people with multiple and complex needs in York. The programme was agreed by the Executive in August 2020, with work starting in 2021/22

NNDR reserve - The NNDR Reserve was created to account for 'timing differences' between NNDR receipts in the Collection Fund and General Fund, which occur mainly due to S31 grants. When central government provide a discount on a business sector's NNDR liability, central government compensates the Council by providing a S31 grant equivalent to the discount given, which is allocated to the General Fund. This 'discount' results in a deficit on the Collection Fund and a corresponding surplus on the General Fund. The surplus on the General Fund is transferred to the NNDR earmarked reserve to use in the following year against the Collection Fund deficit. During the pandemic, Central Government support for businesses' NNDR liability significantly increased. This resulted in a corresponding increase in the NNDR reserve in 2020/21. During 2021/22, a proportion of the reserve built up due to Covid-19 S31 grants has been transferred into the General Fund to offset the deficit in the Collection Fund. In 2022/23 the reserve has been further utilised to offset the deficit on the collection fund yet further.

Miscellaneous reserves include a range of earmarked reserves to hold monies over the year end period pending investment, such as Care Act funds and the York Financial Assistance Scheme.

In 2012 the Localism Act introduced a significant change to the way that Council Housing is financed by dismantling the previous system of HRA subsidy and introducing self financing. As part of the self financing HRA Business Plan a reserve was created for HRA investment in new build / redevelopment opportunities.

NOTES TO THE MAPage 89L STATEMENTS

9. OTHER OPERATING EXPENDITURE

	2022/23	2021/22
	£'000's	£'000's
Parish council precepts	866	807
Payments to the Government Housing Capital Receipts Pool	-	1,179
Gains/losses on the disposal of non-current assets	(272)	433
Total	594	2,419

10. FINANCING AND INVESTMENT INCOME AND EXPENDITURE

	2022/23 £'000's	2021/22 £'000's
Interest payable and similar charges	14,335	14,363
Net interest on the net defined benefit liability	2,336	3,159
Interest receivable and similar income	(1,181)	(122)
Income and expenditure in relation to investment properties		
and changes in their fair value	14,621	(4,668)
Other investment income	(504)	(208)
Total	29,607	12,524

11. TAXATION AND NON SPECIFIC GRANT INCOME

	2022/23	2021/22
	£'000's	£'000's
Council tax income	(102,259)	(97,995)
Non domestic rates	(47,845)	(50,769)
Non-ringfenced or government grants	(35,638)	(59,207)
Capital grants and contributions	(21,849)	(34,329)
Total	(207,591)	(242,300)

12. PROPERTY, PLANT AND EQUIPMENT


2022/23	Council Dwellings	Other Land & Buildings	Plant / Vehicle / Equipment	Community Assets	Surplus Assets	Assets Under Construction	Total Property, Plant & Equipment	Service concession assets included in Property, Plant & Equipment
	£000	£000	£000	£000	£000	£000	£000	£000
Cost or Valuation (GCA)								
At 1 April 2022	508,425	369,558	42,187	115	27,495	89,020	1,036,800	47,233
Additions	11,269	6,000	4,472	-	-	31,738	53,479	-
Acc Dep & Imp WO to GCA	(9,471)	(7,439)	-	(7)		-	(16,917)	-
Revaluation increases/(decreases) recognised in the Revaluation Reserve	85,319	17,934	-	60	1,464) -	104,777	-
Revaluation increases/(decreases) recognised in the Surplus/Deficit on the Provision of Services	-	(620)	-	(14)	(113)	(186)	(933)	-
Derecognition - Disposals	(4,334)	(2,926)	(4,589)	-	(3,020)	-	(14,869)	-
Derecognition - Other	-	-	-	-	-	-	-	-
Assets reclassified (to)/from Held for Sale	-	(8,259)	-	-	-	-	(8,259)	-
Assets reclassified (to)/from Investment Property	-	-	-	-	-	(23,446)	(23,446)	-
Other movements in Cost or Valuation	2,393	12,247	916	130	-	(22,129)	(6,443)	-
At 31 March 2023	593,601	386,495	42,986	284	25,826	74,997	1,124,189	47,233
Accumulated Depreciation & Impairment								
At 1 April 2022	-	(9,312)	(24,045)	(6)	-	(2)	(33,365)	(3,182)
Depreciation Charge for 2022/23	(9,471)	(10,337)	(4,123)	(1)	-	-	(23,932)	(2,917)
Acc. Depreciation WO to GCA	9,471	7,431	-	7	-	-	16,909	-
Acc. Impairment WO to GCA	-	8	-	-	-	-	8	-
Impairment Losses/(Reversals) recognised in the Surplus/Deficit on the Provision of Services	-	(8)	-	-	<u>-</u>	-	(8)	-
Derecognition - Disposals	- 1	5	4,540	-	-	-	4,545	-
Assets reclassified (to)/from Investment Property	-	-	-	-	-	2	2	-
Other movements in Depreciation and Impairment	-	-	-	<u>-</u> -	-	-	-	
At 31 March 2023	-	(12,213)	(23,628)	-	-	-	(35,841)	(6,099)
Net Book Value								_
At 31 March 2023	593,601	374,282	19,358	284	25,826	74,997	1,088,348	41,134
At 31 March 2022	508,425	360,246	18,142	109	27,495	89,018	1,003,435	44,051

63

NOTES TO THE MAIN FINANCIAL STATEMENTS

Comparative Movements in 2021/22:

	£000	
£000 £000 £000 £000 £000 £000		£000
Cost or Valuation (GCA)		
At 1 April 2021 484,542 369,504 39,810 115 23,827 76,925	994,723	47,233
Additions 14,498 6,296 5,167 38,408	64,369	-
Acc Dep & Imp WO to GCA (15,942) (12,813)	(28,755)	-
Revaluation increases/(decreases) recognised in the Revaluation Reserve 20,689 9,100 2,178 -	31,967	-
Revaluation increases/(decreases) recognised in the Surplus/Deficit on the Provision of Services (129) 1,793 10 -	1,674	-
Derecognition - Disposals (5,037) (3,694) (4,611) - (42) (8,736)	(22,120)	-
Derecognition - Other	-	-
Assets reclassified (to)/from Held for Sale	-	-
Assets reclassified (to)/from Investment Property - (818)	(818)	-
Other movements in Cost or Valuation 9,804 190 1,821 - 1,522 (17,577)	(4,240)	
At 31 March 2022 508,425 369,558 42,187 115 27,495 89,020	1,036,800	47,233
Accumulated Depreciation & Impairment		
At 1 April 2021 (7,884) (12,952) (25,158) (4) - (2)	(46,000)	-
Depreciation Charge for 2021/22 (8,058) (9,531) (3,369) (2) -	(20,960)	(3,182)
Acc. Depreciation WO to GCA 15,942 12,813	28,755	-
Derecognition - Disposals - 229 4,482	4,711	-
Assets reclassified (to)/from Held for Sale	-	-
Assets reclassified (to)/from Investment Property - 129	129	-
Other movements in Depreciation and Impairment		<u> </u>
At 31 March 2022 - (9,312) (24,045) (6) - (2)	(33,365)	(3,182)
Net Book Value		
At 31 March 2022 508,425 360,246 18,142 109 27,495 89,018	1,003,435	44,051
At 31 March 2021 476,658 356,552 14,652 111 23,827 76,923	948,723	47,233



NOTES TO THE IPage 92: IAL STATEMENTS

Depreciation

The following useful lives and depreciation rates have been used in the calculation of depreciation:

- Council Dwellings & Shared Ownership Properties 45 years
- · Other Land and Buildings As advised by the valuer
- Vehicles, Plant, Furniture & Equipment 3-10 years
- Infrastructure (shown in separate table below) 30 years for Carriageways, Footways and Cycleways; 115 years for Structures; 35 years for Street Lighting and Street Furniture; 25 years for Bus Shelters; 10 years for Traffic Management Systems.

Capital Commitments

 At 31 March 2023, the Council has entered into a number of contracts for the construction or enhancement of Property, Plant and Equipment in 2023/24 and future years budgeted to cost c£7.031m. Similar commitments as 31 March 2022 were c£15.490m.

Revaluations

The Council carries out a rolling programme that ensures all Property, Plant and Equipment required to be measured at current value is revalued at least every five years. All valuations are carried out internally with the exception of Allerton Waste Recycling Plant which was valued in 2020/21 by external valuers due to its specialist nature. Valuations of land and buildings were carried out in accordance with the methodologies and bases for estimation set out in the professional standards of the Royal Institute of Chartered Surveyors. Valuations of vehicles, plant, furniture and equipment are based on depreciated cost. The effective date for Property, Plant and Equipment valuations is usually 31st March, with the exception of Housing Revenue Account assets which usually have an effective valuation date of 1st April.

The council's housing stock normally has a full revaluation every 5 years, with the latest full revaluation undertaken in 2022/23. On the interim years, desktop revaluations are normally undertaken. This year an additional valuation was undertaken at 31/03/2023 due to significant changes in house prices over the period. The value of the council's housing stock increased by £59.843m as a result of the desktop revaluation at 01/04/2022 and increased by a further £25.476m as a result of the desktop revaluation at 31/03/2023.

Other

		Otner					
	Council	land and	Vehicles,	Community	Surplus	Asset under	
	dwellings	buildings	plant etc.		Assets	Construction	
							TOTAL
	£000's	£000's	£000's	£000's	£000's	£000's	£000's
Carried at historical cost		_	42,986	-	-	73,361	116,347
Valued at Current Value as at:							
31-Mar-23							
31-Mar-22	593,601	199,444	-	284	25,826	-	819,155
OT WAI ZZ	-	45,797	-	-	-	1,636	47,433
31-Mar-21		00.000					C2 222
31-Mar-20	-	63,222	-	-	-	-	63,222
	-	45,869	-	-	-	-	45,869
31-Mar-19		32,163		-		-	32,163
Total Cost or Valuation	593,601	386,495	42,986	284	25,826	74,997	1,124,189

NOTES TO THE MAPage 93L STATEMENTS

Fair Value measurement of Non-operational Property, Plant and Equipment (Surplus Assets)

All of the Council's Surplus Properties have been categorised as Level 2 within the fair value hierarchy as at 31 March 2023. The fair value of Surplus Properties as at 31 March 2023 is £25.826m. There were no transfers between Levels 1 and 2 during the year.

Valuation Techniques used to determine Level 2 Fair Values for Surplus Properties

The fair value for surplus properties has been based on the market approach using current market conditions and recent sales prices and other relevant information for similar properties in the local authority area. Market conditions are such that similar properties are actively purchased and sold and the level of observable inputs are significant, leading to the properties being categorised at Level 2 in the fair value hierarchy.

In estimating the fair value of the Council's surplus properties, the highest and best use of the properties is their current use.

There has been no change in the valuation techniques used during the year for surplus properties.

HIGHWAYS INFRASTRUCTURE ASSETS

Movements on balances

In accordance with the temporary relief offered by the Update to the Code on infrastructure assets this note does not include disclosure of gross cost and accumulated depreciation for infrastructure assets because historical reporting practices and resultant information deficits mean that this would not faithfully represent the asset position to the users of the financial statements.

The Council has chosen not to disclose this information as the previously reported practices and resultant information deficits mean that gross cost and accumulated depreciation are not measured accurately and would not provide the basis for the users of the financial statements to take economic or other decisions relating to infrastructure assets.

Movement in Highways Infrastructure balances:

	2022/23	2021/22
	£000	£000
Net Book Value at 1st April	155,623	150,091
Additions	11,055	7,188
Derecognitions	-	-
Depreciation	(9,312)	(5,214)
Impairment	-	-
Other Movements in cost	5,692	3,558
Net Book Value at 31st March	163,058	155,623

The Council has determined in accordance with Regulation 30M of the Local Authorities (Capital Finance and Accounting) (England) (Amendment) Regulations 2022 that the carrying amounts to be derecognised for infrastructure assets when there is replacement expenditure is nil.

NOTES TO THE IPage 94: IAL STATEMENTS

The total for Property, Plant and Equipment as seen on the Balance Sheet is made up as follows:

	31 March 2023	31 March 2022
	£000£	£000
Infrastructure assets	163,058	155,623
Other PPE assets	1,088,348	1,003,435
Total PPE assets	1,251,406	1,159,058

In 2022/23, the council made changes to its accounting estimates for Infrastructure assets. The remaining useful lives for the different classes of Infrastructure were reviewed following updated guidance being issued. As a result, the depreciation charge for Infrastructure assets of £9.312m for 2022/23 was £3.774m higher that it would have been if the useful lives from 2021/22 had been used for calculations. The impact of this change will carry forward into 2023/24 and future years.

13. HERITAGE ASSETS

Reconciliation of the Carrying Value of Heritage Assets Held by the Council House Castle Heritage Art Collection & TOTAL Museum Properties Collection Civic Collections Regalia £000 £000 £000 £000 £000 **Cost or Valuation** 1 April 2021 1,387 88,485 8,517 1,205 99,594 Revaluations 249 18,144 31 18,424 31 March 2022 1,636 106,629 8,517 1,236 118,018 **Cost or Valuation** 1 April 2022 1,636 106,629 8,517 1,236 118,018

All heritage assets in the Council are tangible assets and have been reported at valuation rather than cost. The different heritage assets have been valued in accordance with the nature of the category.

1,636

3,113

109,742

1,046

9,563

Heritage Properties

Revaluations

31 March 2023

The Council's valuer, values assets in accordance with the property RICS guidance and for heritage assets where a market value exists, the assets are valued at current value market value. Where no market value exists, the value stated is replacement cost. All valuations are recorded on a valuation certificate.

The code recognises that it may not be possible to value all heritage assets due to their size and unique historical importance. Four such assets have been identified:

- (a) Medieval City Walls
- (b) Yorkshire Museum and Gardens and Hospitium
- (c) Abbey Walls Marygate and Bootham
- (d) Roman Multangular Tower and adjoining Walls

113

1,349

4,272

122,290

NOTES TO THE MAPage 95L STATEMENTS

Art Collection

The Council's collection of art is located at the City Art Gallery and is reported in the Balance Sheet at insurance valuation which is based on market values. The insurance valuation is reviewed annually and used to update the values as necessary.

Mansion House Collection and Civic Regalia

An external Antiques & Fine Art valuer carried out a full valuation of the Mansion House collection and Civic Regalia in March 2023. The valuation for the Mansion House Collection and Civic Regalia is included at the Balance Sheet date.

The valuation details all contents of the Mansion House and details all items individually including furniture, pictures, works of art, ceramics & glassware, etc. Specifically, the Regalia includes the Bowes Sword, the Emperor Sigismund's Sword, the Great Mace, the Lady Mayoress' staff of Honour, the Lord Mayor's gold chain of office.

Museum Collections

Both Castle Museum and Yorkshire Museum are incorporated into Museums Trust which is a separate charitable organisation. The Museum's collections have been considered as part of the Council's heritage assets as the ownership / responsibility for the collections is with the Council.

The Castle Museum collection has a relatively low insurance valuation included on the Balance Sheet as the nature of the museum is that of a social history collection and therefore many items are of low value. Insurance valuations are reviewed annually.

Yorkshire Museum collection has not been included on the Balance Sheet as no monetary value is available. There are many unique items held at Yorkshire Museum where it would be difficult to obtain an insurance valuation, for example. The CIPFA Code recognises that in some circumstances it is not possible to gain a valuation without considerable cost to the Council, where by it would not be beneficial to obtain one.

NOTES TO THE IPage 96: IAL STATEMENTS

14. INVESTMENT PROPERTY

The following items of income and expense have been accounted for in the Financing and Investment Income and Expenditure line in the Comprehensive Income and Expenditure Statement:

	2022/23	2021/22
	£000's	£000's
Commercial rental income from investment property	(5,188)	(5,431)
Commercial direct operating expenses arising from investment property	19,809	763
Net Income	14,621	(4,668)

There are no restrictions on the Council's ability to realise the value inherent in its investment property or on the Council's right to the remittance of income and the proceeds of disposal. The Council has no contractual obligations to purchase, construct or develop investment property or repairs, maintenance or enhancement. The following table summarises the movement in the fair value of investment properties over the year.

	2022/23	2021/22
	£000's	£000's
Balance at start of the year	66,466	65,149
Additions:		
Acquisitions	-	-
Enhancements	1,552	355
Disposals	-	-
Net gain or loss on Fair Value	(18,635)	273
Transfers:		
to/ from Property, Plant & Equipment	23,443	689
Balance at end of year	72,826	66,466

Fair Value measurement of Investment Property

All of the Council's Investment Properties have been categorised as Level 2 within the fair value hierarchy as at 31 March 2023. The fair value of Investment Properties as at 31 March 2023 is £72.826m. There were no transfers between Levels 1 and 2 during the year.

Valuation Techniques used to determine Level 2 Fair Values for Investment Properties

The fair value for investment properties has been based on the market approach using current market conditions and recent sales prices and other relevant information for similar properties in the local authority area. Market conditions are such that similar properties are actively purchased and sold and the level of observable inputs are significant, leading to the properties being categorised at Level 2 in the fair value hierarchy.

In estimating the fair value of the Council's investment properties, the highest and best use of the properties is normally their current use. However, there is 1 Investment Properties where this is not

NOTES TO THE MAPage 97 L STATEMENTS

the case. It is a unit in a retail parade which is being used as a housing office. When the existing lease expires, the usage can be reviewed.

There has been no change in the valuation techniques used during the year for investment properties.

Valuation Processes for Investment Properties

The fair value of the council's investment property is measured annually at each reporting date. Properties valued at over £0.5m are subject to a full revaluation annually whilst those less than £0.5m are subject to a full revaluation every 5 years as part of the rolling programme, and a desktop review is undertaken on the interim years. All valuations are carried out internally, in accordance with the methodologies and bases for estimation set out in the professional standards of the Royal Institute of Chartered Surveyors.

15. INTANGIBLE ASSETS

The Council accounts for its software as intangible assets, to the extent that the software is not an integral part of a particular IT system and accounted for as part of the hardware item of Property, Plant and Equipment. The intangible assets are purchased licenses and software.

All software is given a finite useful life, based on assessments of the period that the software is expected to be of use to the Council. The useful lives assigned to the major software suites used by the Council are:

	Internally Generated	
	Assets	Other Assets
1 - 3 years	None	Schools & Children's Services, Corporate, Financial & Audit, Property, Legal, Highways, Environmental, Leisure, Adult Services
4 - 5 years	None	Schools & Children's Services, Corporate, Financial & Audit, Highways, Environmental, Leisure, Adult Services, Housing
6 - 10 years	None	Highways, Human Resources, Schools & Children's Services, Adult Services

The carrying amount of intangible assets is amortised on a straight-line basis and the amortisation charge in 2022/23 was £1,190k (2021/22 was £1,061k), contained in this figure is £166k relating to HRA assets.

NOTES TO THE IPage 98 IAL STATEMENTS

The movement on Intangible Asset balances during the year is shown in the following table:

	2022/23				2021/22	
	Internally	Other	Total	Internally	Other	Total
	Generated	Assets		Generated	Assets	
	Assets			Assets		
	£000	£000	£000	£000	£000	£000
Balance at start of year:						
- Gross carrying amounts	-	8,065	8,065	-	7,679	7,679
Category Adjustments	-	751	751	-	682	682
- Revised Gross carrying amounts	-	8,816	8,816	<u>-</u>	8,361	8,361
- Accumulated amortisation	-	(5,360)	(5,360)	<u> </u>	(4,799)	(4,799)
Net carrying amount at the start of the year	-	3,456	3,456	-	3,562	3,562
Purchases	-	100	100	-	219	219
Other disposals	-	-	-	-	(15)	(15)
Amortisation for the period	-	(1,190)	(1,190)	-	(1,061)	(1,061)
Net carrying amount at the end of year	-	2,366	2,366	-	2,705	2,705
Comprising:						
- Gross carrying amounts	-	8,505	8,505	-	8,065	8,065
- Accumulated amortisation	-	(6,139)	(6,139)	-	(5,360)	(5,360)
		2,366	2,366	-	2,705	2,705

NOTES TO THE MAIN FINANCIAL STATEMENTS

16. FINANCIAL INSTRUMENTS

Categories of Financial Instruments

The following categories of financial instrument are carried in the Balance Sheet.

Financial Assets	Non-Current			Current					
		Investments		Debtors		Investments		Debtors	Total
	31-Mar-23	31-Mar-22	31-Mar-23	31-Mar-22	31-Mar-23	31-Mar-22	31-Mar-23	31-Mar-22	31-Mar-23
	£'000	£'000	£'000	£'000	£'000	£'000	£'000	£'000	£'000
Fair Value through Profit or Loss	-	-	-	-	-	-	-	-	-
Amortised Cost	-	-	4,210	4,913	251	51	30,311	29,369	34,772
Fair Value through Other Comprehensive Income - designated equity instruments	5,080	4,596	-	-	-	-	-	-	5,080
Fair Value through Other Comprehensive Income - other	-	_		-	-	-	-	-	ס
Total financial assets	5,080	4,596	4,210	4,913	251	51	30,311	29,369	39,85
Non-financial assets	_	-	-	-	-	-	20,151	33,873	20,15 n
Total	5,080	4,596	4,210	4,913	251	51	50,462	63,242	60,00 ഗ്ര

Financial Liabilities		Non-Cu	ırrent			Curre	ent		
		Borrowings		Creditors		Borrowings		Creditors	Total
	31-Mar-23	31-Mar-22	31-Mar-23	31-Mar-22	31-Mar-23	31-Mar-22	31-Mar-23	31-Mar-22	31-Mar-23
	£'000	£'000	£'000	£'000	£'000	£'000	£'000	£'000	£'000
Fair Value through Profit or Loss	-	-	-	-	-	-	-	-	-
Amortised Cost	(294,365)	(300,480)	-	-	(8,084)	(6,575)	(35,426)	(31,939)	(337,875)
PFI	(41,742)	(42,791)	-	-	(1,064)	(1,216)	-	-	(42,806)
Total financial liabilities	(336,107)	(343,271)	-	-	(9,148)	(7,791)	(35,426)	(31,939)	(380,681)
Non-financial liabilities	· · · · · ·		-	-	-	-	(26,657)	(48,717)	(26,657)
Total	(336,107)	(343,271)	-	-	(9,148)	(7,791)	(62,083)	(80,656)	(407,338)



NOTES TO THE Page 100 HAL STATEMENTS

Note 1 – Under accounting requirements the carrying value of the financial instrument value is shown in the balance sheet which includes the principal amount borrowed or lent and further adjustments for breakage costs or stepped interest loans (measured by an effective interest rate calculation) including accrued interest. Accrued interest is shown separately in current assets/liabilities where the payments/receipts are due within one year. The effective interest rate is effectively accrued interest receivable under the instrument, adjusted for the amortisation of any premiums or discounts reflected in the purchase price.

Note 2 - The above table does not include cash held by the authority that is either on call, instant access or on a notice period of 30 days or less. These amounts are included in Note 21 Cash and Cash Equivalents totalling £13.292 in 2022/23 (£39.048m in 2021/22). Short term investments within Note 21 Cash and Cash Equivalents total £10.182m in 2022/23 (£36.112m in 2021/22).

Fair value of Equity Instruments designated to Fair Value through Other Comprehensive Income

With the introduction of IFRS 9 in 2018/19 the authority designated the following equity at 1st April 2018 as Fair Value through Other Comprehensive Income:

			31-Mar-23	31-Mar-23	31-Mar-22
	Nominal	Gain / (Loss) within equity	Fair Value	Dividend	Dividend
	£'000s	£'000s	£'000s	£'000s	£'000s
Yorwaste	1,008	968	1,976	33	-
Veritau Shares	- 1	5	5	-	-
Municipal Bonds Agency Shares	40	(40)	-	-	-
Make It York	_	-	-	-	-
City of York Trading Ltd	-	1,540	1,540	154	36
Leeds City Region Revolving			•	162	20
Investment Fund	1,372	187	1,559		
Total	2,420	2,660	5,080	349	56

- Yorwaste Equity instrument not held for trading and is held as part of a business model to meet a
 service objective. Following government legislation in 1992/93 all local authorities had to outsource
 their waste disposal functions. Yorwaste Limited created and owned by NYCC. Upon local
 government reorganisation at 01/04/96 CYC gained 22.27% shareholding in Yorwaste (based on %
 of population).
- Veritau Shares Equity instrument not held for trading and is held as part of a business model to
 meet a service objective provision of internal audit and counter-fraud services. The company is
 jointly owned by City of York Council and North Yorkshire County Council, with each Council holding
 50% of the shares.
- Make It York Equity instrument not held for trading and is held as part of a business model to meet
 a service objective. The objects of the Company are to carry on activities which benefit the City of
 York and its functioning economic area within the areas of marketing, culture, tourism and business
 development

NOTES TO THE MAPage 101 STATEMENTS

- City of York Trading Ltd Equity instrument not held for trading and is held as part of a business model to meet a service objective supply of temporary staff to the Council.
- Leeds City Region Revolving Investment Fund Equity instrument not held for trading and is held as part of a business model to meet a strategic objective. The Leeds City Region Revolving Investment Fund provides short term loans of over £1m to support businesses to accelerate economic growth and job creation within the Leeds City Region.
- Municipal Bonds Agency Equity instrument not held for trading and is held as part of a business
 model to meet a strategic objective. The UK Municipal Bonds Agency PLC was set up in June 2014
 with the primary aim of helping to reduce local authority finance costs, backed by 56 local authority
 shareholders and the Local Government Association (LGA).

Fair value of Equity Instruments designated to Fair Value through Other Comprehensive Income disclosures on derecognition

	31 March 2023	31 March 2022
Non-company coasts (languages)	£'000s	£'000s
Non-current assets (long-term)		
Fair value on Derecognition:		
Innovation Centre	-	453
Total	-	453
Gains/Losses on Derecognition:		
Innovation Centre	-	47
Total	-	47

No equity instruments were derecognised in 2022/23. In 2021/22 the council disposed of and derecognised its shareholder interest in York Science Park Ltd for £0.500m.

Fair value

Basis for recurring fair value measurements:

- Level 1 Inputs quoted prices (unadjusted) in active markets for identical assets or liabilities that the authority can access at the measurement date.
- Level 2 Inputs inputs other than quoted prices included within Level 1 that are observable for the asset or liability, either directly or indirectly.
- Level 3 Inputs unobservable inputs for the asset or liability.

Fair value of Financial Assets

Some of the authority's financial assets are measured at fair value on a recurring basis and are described in the following table, including the valuation techniques used to measure them.

NOTES TO THE Page 102 IAL STATEMENTS

Financial assets measured a Recurring fair value measurements	at fair value Input level in fair value hierarchy	Valuation technique used to measure fair value	As at 31/03/23	Investment / Redemption	As at 31/03/22	Gain / (Loss) posted to Other Comprehensive Income and Expenditure
			£'000s	£'000s	£'000s	£'000s
Equity Shareholding in Yorwaste	Level 3		1,976	_	1,840	136
Equity Shareholding in Veritau Shares	Level 3		5	_	-	5
Equity Shareholding in Make It York	Level 3	IFRS 13 Fair Value	-	_	-	_
Equity Shareholding in City of York Trading Ltd	Level 3	Measurement - Adjusted	1,540		1,272	268
Equity Shareholding in Leeds City Region Revolving	Level 3	Net Asset Value Method				
Investment Fund Equity Shareholding in UK Municipal Bonds Agency PLC	Level 3		1,559	-	1,484	75
Total			5,080	-	4,596	484

Note 3 – Fair value has been measured with reference to IFRS 13 Fair Value Measurement - Adjusted Net Asset Value Method. The adjusted net asset method involves deriving the fair value of an equity instrument by reference to the fair value of the investees assets and liabilities. The adjusted net asset method requires an investor to measure the fair value of the individual assets and liabilities recognised in an investee's statement of financial position. This method is deemed appropriate to measure the Councils equity investments as they are not held for trading and are part of specific service or strategic business models.

The fair values of Financial Assets and Financial Liabilities that are not measured at fair value (but for which fair value disclosures are required)

Except for the financial assets carried at fair value (described in the table above), all other financial liabilities and financial assets, including Long-term debtors and creditors are represented by Amortised Cost in the Balance Sheet. Their fair value can be assessed by calculating the present value of the cash flows that take place over the remaining life of the instruments, using the following assumptions:

- For loans from the PWLB payable, PWLB premature repayment rates have been applied to
 provide the fair value under PWLB debt redemption procedures. An additional note to the table
 sets out the alternative fair value measurement applying the borrowing rates (the alternative to
 the above), highlighting the impact of the alternative valuation;
- For non-PWLB loans payable, PWLB premature repayment rates have been have been applied to provide the fair value under PWLB debt redemption procedures;
- For loans taken out at concessionary rates the value of the loan is discounted using a prevailing market rate to reflect the fair value. For more information see Note 26 Unusable Reserves -Financial Instruments Adjustment Account;
- For loans receivable prevailing benchmark market rates have been used to provide the fair value;

NOTES TO THE MAPage 103 STATEMENTS

- No early repayment or impairment is recognised;
- Where an instrument has a maturity of less than 12 months the fair value is taken to be the carrying amount;
- The fair value of trade and other receivables and payables is taken to be the invoiced or billed amount.
- Short-term debtors and creditors are carried at cost as this is a fair approximation of their value.

The fair values calculated are as follows:

Financial Liabilities

	31 March 2023		31 Marc	h 2022
	Carrying Amount £'000s	Fair Value £'000s	Carrying Amount £'000s	Fair Value £'000s
Financial Liabilities held at Amortised Cost:	£ 0005	£ 0005	£ 0005	£ 0005
PWLB debt	(293,403)	(282,366)	(298,044)	(363,143)
Interest on PWLB debt	(1,773)	(1,773)	(1,778)	(1,778)
Market debt	(5,000)	(5,670)	(5,000)	(9,591)
Interest on Market debt	(96)	(96)	(97)	(97)
WYCA debt	(2,177)	(2,350)	(2,136)	(2,350)
Interest on WYCA debt	-	-	-	-
Short-term creditors	(35,426)	(35,426)	(31,939)	(31,939)
Long-term creditors	-	-	_	-
PFI liabilities	(42,806)	(42,806)	(44,007)	(44,007)
Finance lease liabilities	-	-	-	-
Total	(380,681)	(370,487)	(383,001)	(452,905)

The fair value of the liabilities is lower than the carrying amount because the Council's portfolio of loans includes a number of fixed rate loans where the interest rate payable is lower than the rates available for similar loans in the market at the balance sheet date. This shows a notional future gain (based on economic conditions at 31 March 2023) arising from a commitment to pay interest to lenders below current market rates.

The fair value of Public Works Loan Board (PWLB) loans of £284.139m measures the economic effect of the terms agreed with the PWLB compared with estimates of the terms that would be offered for market transactions undertaken at the Balance Sheet date. The difference between the carrying amount of £295.176m and the fair value of £284.139m is £-11.037m; £-11.549m PWLB fair value amount and £0.512m PWLB carrying value adjustment. The £-11.549m measures the reduced interest that the authority will pay over the remaining terms of the loans under the agreements with the PWLB, against what would be paid if the loans were at prevailing market rates.

The authority has a continuing ability to borrow at concessionary rates from the PWLB rather than from the markets. A supplementary measure of the additional or reduced interest that the authority will pay as a result of its PWLB commitments for individual fixed rate loans is to compare the terms of these individual loans with the new borrowing rates available from the PWLB. If a value is calculated on this basis, the existing PWLB loans principal amount £293.915m (Carrying value £295.176m plus £0.512m PWLB carrying value adjustment and less £1.773m accrued interest) would be valued at £259.179m, the fair value being £-34.736m. But, if the authority were to seek to realise the overall projected gain by repaying the loans to the PWLB, the PWLB would raise a penalty charge for early redemption in addition to giving a discount for the reduced interest income that will be avoided. The exit price for the PWLB loans including the penalty charge would be £-11.037m.

NOTES TO THE Page 104 STATEMENTS

Financial Assets

	31 Marcl	h 2023	31 March 2022	
	Carrying Amount £'000s	Fair Value £'000s	Carrying Amount £'000s	Fair Value £'000s
Financial Assets held at Amortised Cost:				
Cash (current bank accounts and held)	3,110	3,110	2,936	2,936
Cash callable in less than 30 days	10,150	10,150	36,100	36,100
Investment Interest	32	32	12	12
Investments less than 365 days	251	251	51	51
Investments greater than 365 days	-	-	-	-
Short-term debtors	30,311	30,311	29,369	29,369
Long-term debtors	4,210	4,210	4,913	4,913
Total	48,064	48,064	73,381	73,381

Fair value hierarchy for Financial Assets and Financial Liabilities that are not measured at fair value

31 March 2023

	Quoted prices in active markets for identical assets (Level 1)	Other significant observable inputs (Level 2)	Significant unobservable inputs (Level 3)	Total
Recurring fair value	£'000	£'000	£'000	£'000
measurements using: Financial Liabilities	2.000	2,000	2,000	£ 000
Financial Liabilities held				
at amortised cost:				
PWLB debt			(284,139)	(284,139)
Market debt			(5,766)	(5,766)
WYCA debt			(2,350)	(2,350)
Short-term creditors			(35,426)	(35,426)
Long-term creditors			-	-
PFI liabilities			(42,806)	(42,806)
Finance lease liabilities			-	-
Total	-	-	(370,487)	(370,487)
Financial Assets				
Financial Assets held at				
amortised cost:				
Cash and Cash				
Equivalents	13,292			13,292
Investments	251			251
Short-term debtors	v		30,311	30,311
Long-term debtors			4,210	4,210
Total	13,543		34,521	48,064

notes to the maPage 105 statements

Comparator year 2021/22:

31 March 2022

	Quoted prices in active markets for identical assets (Level 1)	Other significant observable inputs (Level 2)	Significant unobservable inputs (Level 3)	Total
Recurring fair value measurements using:	£'000	£'000	£'000	£'000
Financial Liabilities				
Financial Liabilities held at amortised cost:				
PWLB debt			(364,921)	(364,921)
Market debt			(9,688)	(9,688)
WYCA debt			(2,350)	(2,350)
Short-term creditors			(31,939)	(31,939)
Long-term creditors			-	-
PFI liabilities			(44,007)	(44,007)
Finance lease liabilities			-	
Total	-	-	(452,905)	(452,905)
Financial Assets Financial Assets held at amortised cost: Cash and Cash				
Equivalents	39,048			39,048
Investments	51			51
Short-term debtors			29,369	29,369
Long-term debtors			4,913	4,913
Total	39,099	-	34,282	73,381

17. INVENTORIES

	Consumabl	e Stores	Total	Total
	31-Mar-23	31-Mar-22	31-Mar-23	31-Mar-22
	£000's	£000's	£000's	£000's
Balance Outstanding at 1 April	507	412	507	412
Purchases	1,510	1,281	1,510	1,281
Recognised as an Expense in the Year	(1,657)	(1,186)	(1,657)	(1,186)
Balance Outstanding at 31 March	360	507	360	507

NOTES TO THE Page 106 HAL STATEMENTS

18. TRUST FUNDS

The Council administers various trust/third party funds. These funds do not represent assets of the Council and are therefore not included in the Council's Balance Sheet. The balances of these funds are invested with the Council. There are over 20 funds; the table shows the movements in the year, with details on the main trusts following.

	Expenditure	Income	Balance at	Balance at
	During Year	During Year	31-Mar-23	31-Mar-22
	£000's	£000's	£000's	£000's
Haughton/Gardiner Trust	-	(1)	(57)	(56)
Staff Lottery	6	(4)	(19)	(21)
Other Funds	23	(30)	(33)	(26)
	29	(35)	(109)	(103)

In August 2009 a new Trust Fund was established for the **Staff Lottery** Scheme, half of the money from ticket sales is paid out in prize money and the balance is used for funding staff benefits. In the years where not all funds have been used up, then the balance of staff contributions is transferred to a trust fund at the end of the year.

The **Haughton/Gardiner Trust** Fund was amended by 'power of resolution' on 8 August 2001, with consolidation being on 1 September 2002, from the original foundation regulated by will dated 23 July 1770. It also now incorporates six other funds. The income is to be used for the benefit of young people under 25, who are in need of financial assistance.

19. DEBTORS

	Balance at 31-Mar-23 £000's	Balance at 31-Mar-22 £000's
Trade Receivables	34,327	33,225
Prepayments	4,345	3,971
Other receivable amounts	22,225	35,715
Sub-total	60,897	72,911
Impairment	(10,435)	(9,669)
Total Debtors	50,462	63,242

Other receivable amounts include statutory debtors of £11.225m due for Council Tax and NNDR (£11.389m in 2021/22) and £2.133m due from HMRC (£2.385m in 2021/22). All other amounts included in other receivable amounts are for Collection Fund. These balances are treated as non-financial assets within the Financial Instruments Note 16. The £11.225m Council Tax and NNDR has an impairment allowance of £6.419m for 2022/23 (£5.813m in 2021/22) which assumes a collection rate of 96.8% for Council Tax and 98% for NNDR (96.6% for Council Tax and 96.4% for NNDR in 2021/22). The £6.419m is included in the £10.435m impairment allowance (£9.669m in 2021/22) shown in the table above. The £2.133m due from HMRC is VAT owed and has no provision against it.

NOTES TO THE MAPage 107 STATEMENTS

20. LONG TERM DEBTORS

	Expenditure During Year £000's	Income During Year £000's	Balance at 31-Mar-23 £000's	Balance at 31-Mar-22 £000's
Housing Loans	-	(1)	9	10
Yorwaste Loan Finance Lease	-	(601)	1,000	1,601
Receivables	-	(7)	165	172
PFI Schemes	-	(89)	2,978	3,067
Other	-	(5)	58	63
	-	(703)	4,210	4,913

21. CASH AND CASH EQUIVALENTS

The balance of Cash and Cash Equivalents is made up of the following elements:

	E	Balance at	Balance at
		31-Mar-23	31-Mar-22
		£000's	£000's
Cash Held by the Authority		5,536	6,386
Bank Current Accounts		(2,426)	(3,450)
Short Term Deposits		10,182	36,112
Total Cash and Cash Equivalents		13,292	39,048

22. ASSETS HELD FOR SALE

	2022/23 £000's	2021/22 £000's
Balance outstanding at start of year	-	790
Assets newly classified as held for sale:		
- Property, Plant and Equipment	8,259	-
Revaluation losses	-	-
Assets declassified as held for sale:		
- Property, plant and Equipment	-	-
Assets sold	(8,259)	(790)
Balance outstanding at year-end	-	-

Fair Value measurement of Assets Held for Sale

All of the Council's Assets Held for Sale have been categorised as Level 2 within the fair value hierarchy as at 31 March 2023. The fair value of Assets Held for Sale as at 31 March 2023 is nil. The fair value can be higher than the balance sheet value for Assets Held for Sale as, in line with accounting policies, Assets Held for Sale are held on the balance sheet at the lower of the carrying value on transfer to this category and fair value less costs to sell.

NOTES TO THE Page 108 IAL STATEMENTS

23. CREDITORS

	Balance at 31-Mar-23 £000's	Balance at 31-Mar-22 £000's
Trade Payables	(35,426)	(31,939)
Receipts in Advance	(12,935)	(36,801)
Other Payables	(13,722)	(11,916)
Total Creditors	(62,083)	(80,656)
Other Short-Term Liabilities	(5,306)	(4,988)
Total Short-Term Liabilities	(67,389)	(85,644)

Other payable amounts include statutory creditors of £3.745m for Council Tax and NNDR (£3.241m in 2021/22), £4.825m for payroll taxes and pension payments to HMRC and the Pension Funds (£5.584m in 2021/22), and £0.013m for CIS taxes to HMRC (£0.016m in 2021/22). All other amounts included in other payables are for Collection Fund. Theses balances are treated as non-financial liabilities within the Financial Instruments Note 16.

Other Short term liabilities contain liabilities in relation to accumulated absences and PFI.

This note contains £0.000m (£0.120m 2021/22) of Capital Grants received in advance and £10.644m (£35.141m 2021/22) of Revenue Grants received in advance. Further details can be found in Note 40.

24. PROVISIONS

Total Provisions:				
	Insurance		Other	
	Fund	Business Rates	Provisions	Total
	£000's	£000's	£000's	£000's
Balance at 1 April 2022	(1,745)	(883)	(308)	(2,936)
Additional provisions made in 2022/23	(753)	(493)	-	(1,246)
Amounts Used In 2022/23	377	689	71	1,137
Unused amounts reversed in 2022/23	438	-	-	438
Unwinding of discounting in 2022/23	-	-	-	-
Balance at 31 March 2023	(1,683)	(687)	(237)	(2,607)

of which the following are due to be settled within 12 months:

	insurance		Otner	
	Fund	Business Rates	Provisions	Total
	£000's	£000's	£000's	£000's
Balance at 1 April 2022	(461)	(122)	(308)	(891)
Additional provisions made in 2022/23	(412)	(98)	-	(510)
Amounts Used In 2022/23	377	122	71	570
Unused amounts reversed in 2022/23	-	-	-	-
Unwinding of discounting in 2022/23	-	<u>-</u>	-	-
Balance at 31 March 2023	(496)	(98)	(237)	(831)

NOTES TO THE MAPage 109 STATEMENTS

Insurance Fund

The general insurance provision is based on information provided by the Council's insurers and is held to meet future potential liabilities in respect of claims outstanding but not received covering a period of several years.

Business Rates

Provision in relation to backdated revaluations arising from the Business Rates retention scheme.

Other Provisions

All other provisions are individually insignificant.

25. USABLE RESERVES

Movements in the Council's usable reserves are detailed in the Movement in Reserves Statement and note 7.

26. UNUSABLE RESERVES

	Balance at	Balance at
	2022/23	2021/22
	£000's	£000's
	2000 5	2000 5
Revaluation Reserve	(542,333)	(443,688)
Capital Adjustment Account	(431,109)	(443,880)
Financial Instruments Adjustment Account	1,127	1,146
Financial Instruments Revaluation Reserve	(2,660)	(2,176)
Dedicated Schools Grant Adjustment Account	9,940	9,940
Pensions Reserve	(60,918)	93,111
Collection Fund Adjustment Account	6,970	21,303
Accumulated Absences Account	4,242	3,772
Total Unusable Reserves	(1,014,741)	(760,472)

Revaluation Reserve

The Revaluation Reserve contains the gains made by the Council arising from increases in the value of its Property, Plant and Equipment and Intangible Assets. The balance is reduced when assets with accumulated gains are:

- revalued downwards or impaired and the gains are lost
- used in the provision of services and the gains are consumed through depreciation, or
- disposed of and the gains are realised.

The Reserve contains only revaluation gains accumulated since 1 April 2007, the date that the Reserve was created. Accumulated gains arising before that date are consolidated into the balance on the Capital Adjustment Account.

NOTES TO THE Page 110 HAL STATEMENTS

	2022/23	C0001-	2021/22	C00010
Balance at 1 April	£000's	£000's (443,688)	£000's	£000's (399,087)
Upward revaluation of assets Downward revaluation of assets and	(114,780)		(56,985)	
impairment losses not charged to the (Surplus)/Deficit on the Provision of Services	5,731		6,595	
(Surplus)/deficit on revaluation of non-current assets not posted to the (Surplus)/Deficit on the Provision of Services		(109,049)		(50,390)
Difference between fair value depreciation and	4	(103,010)		(==,===)
historical cost depreciation	6,193		4,664	
Accumulated gains on assets sold or scrapped	4,211		1,125	
Amount written off to the Capital Adjustment Account		10,404		5,789
Properties RR movement with CAA		/= 10.000 ;		// /2 225
Balance at 31 March		(542,333)		(443,688)

Capital Adjustment Account

The Capital Adjustment Account absorbs the timing differences arising from the different arrangements for accounting for the consumption of non-current assets and for financing the acquisition, construction or enhancement of those assets under statutory provisions. The Account is debited with the cost of acquisition, construction or enhancement as depreciation, impairment losses and amortisations are charged to the Comprehensive Income and Expenditure Statement (with reconciling postings from the Revaluation Reserve to convert fair value figures to a historical cost basis). The Account is credited with the amounts set aside by the Council as finance for the costs of acquisition, construction and enhancement.

The Account contains accumulated gains and losses on Investment Properties and gains recognised on donated assets that have yet to be consumed by the Council.

The Account also contains revaluation gains accumulated on Property, Plant and Equipment before 1 April 2007, the date that the Revaluation Reserve was created to hold such gains.

Note 7 provides details of the source of all the transactions posted to the Account, apart from those involving the Revaluation Reserve.

notes to the maPage 111 statements

	2022/23	2021/22
	£000's	£000's
Balance at 1st April	(443,880)	(434,150)
Barrers I of Marrie and Marrie an		
Reversal of items relating to capital expenditure		
debited or credited to the Comprehensive Income and		
Expenditure Statement:		
Charges for depreciation and impairment of non current assets	33,252	26,174
Revaluation losses on Property, Plant and Equipment	932	(1,674)
Amortisation of intangible assets	1,190	1,061
Revenue expenditure funded from capital under Statute	13,136	6,091
Amounts of non-current assets written off on disposal or sale		
as part of the gain/loss on disposal to the Comprehensive		
Income and Expenditure Statement	18,584	18,214
	67,094	49,866
Adjusting amounts written out of the Revaluation Reserve	(10,404)	(5,789)
Net written out amount of the cost of non-current assets consumed in the year	56,690	44,077
Capital financing applied in the year:		
Use of the Capital Receipts Reserve to finance new capital expenditure	(15,001)	(11,854)
Use of the Major Repairs Reserve to finance new capital expenditure	(9,377)	(12,185)
Capital grants and contributions credited to the		
Comprehensive Income and Expenditure Statement that have been applied to capital financing	(16,639)	(13,647)
Application of grants to capital financing from the Capital Grants Unapplied Account	(12,029)	(6,611)
Statutory provision for the financing of capital investment		
charged against the General Fund and HRA balances	(6,161)	(5,761)
Statutory provision for the financing of the HRA subsidy	-	-
Capital expenditure charged against the General Fund and HRA balances	(3,347)	(3,476)
THOUGHIOUS	(62,554)	(53,534)
Movements in the market value of Investment Properties debited or credited	(02,007)	(55,554)
to the Comprehensive Income and Expenditure Statement	18,635	(273)
		` -/
Revaluation Loss on AHFS	-	-

NOTES TO THE Page 112 HAL STATEMENTS

Financial Instruments Adjustment Account

The Financial Instruments Adjustment Account absorbs the timing differences arising from the different arrangements for accounting for income and expenses relating to certain financial instruments and for bearing losses or benefiting from gains per statutory provisions.

The Council uses the Account to manage premiums paid on the early redemption of loans. Premiums are debited to the Comprehensive Income and Expenditure Statement when they are incurred, but reversed out of the General Fund Balance to the Account in the Movement in Reserves Statement. Over time, the expense is posted back to the General Fund Balance in accordance with statutory arrangements for spreading the burden on council tax. In the Council's case, this period is the unexpired term that was outstanding on the loans when they were redeemed.

The Financial Instruments Adjustment Account is also used to manage the fair value / notional interest payable on loans at concessionary rates. For loans taken out at concessionary rates the value of the loan is discounted using a prevailing market rate to reflect the benefit obtained by the Council. The fair value is taken to the Account and amortised based on the assumed interest rate per annum and the balance on the Account is gradually written down as the value of the loan is amortised, until the value of the loan at redemption equals the value of the loan originally drawn down.

	2022/23		2021/22	
	£000's	£000's	£000's	£000's
Balance at 1st April		1,146		1,225
Premiums incurred in the year and charged to the Comprehensive				
Income and Expenditure Statement	(120)		(176)	
Proportion of premiums incurred in previous financial years to be				
charged against the General Fund Balance in accordance with				
statutory requirements	59		56	
Amount by which finance costs charged to the Comprehensive Income and Expenditure Statement are different from finance costs chargeable in the year in accordance with statutory requirements		(61)		(120)
NPV / Fair Value adj. for WYCA 0% loan (loan at concessionary rate) charged to CIES	-		-	
Concessionary rate loan interest charged to CIES	42		41	
Fair Value adjustment write up to reflect the benefit of having a				
loan at a concessionary rate		42		41
Balance at 31st March		1,127		1,146

NOTES TO THE MAPage 113 STATEMENTS

Financial Instruments Revaluation Reserve

The Financial Instruments Revaluation Reserve contains the gains made by the authority arising from increases in the value of its investments that are measured at fair value through other comprehensive income. The balance is reduced when investments with accumulated gains are:

- revalued downwards or impaired and the gains are lost;
- · disposed of and the gains are realised

	2022/23		2021/22	
	£000's	£000's	£000's	£000's
Balance at 1st April		(2,176)		(2,376)
Upward revaluation of investments	(484)		(233)	
Downward revaluation of investments			180	
Change in impairment loss allowances				
		(484)		(53)
Accumulated gains or losses on assets sold and maturing assets written out to the Comprehensive Income and Expenditure Statement as part of Other Investment Income		_		_
Accumulated gains or losses on assets sold and maturing assets written out to the General Fund Balances for financial assets designated to Fair Value through Other Comprehensive Income				253
Balance at 31st March		(2,660)		(2,176)

Pensions Reserve

The Pensions Reserve absorbs the timing differences arising from the different arrangements for accounting for post employment benefits and for funding benefits in accordance with statutory provisions. The Council accounts for post employment benefits in the Comprehensive Income and Expenditure Statement as the benefits are earned by employees accruing years of service, updating the liabilities recognised to reflect inflation, changing assumptions and investment returns on any resources set aside to meet the costs. However, statutory arrangements require benefit earned to be financed as the Council makes employer's contributions to pension funds or eventually pays any pensions for which it is directly responsible. The debit balance on the Pensions Reserve therefore shows a substantial shortfall in the benefits earned by past and current employees and the resources the Council has set aside to meet them. The statutory arrangements will ensure that funding will have been set aside by the time the benefits come to be paid.

	31-Mar-23	31-Mar-22
	£000's	£000's
Balance at 1 April	93,111	157,293
Actuarial gains or losses on pensions assets and liabilities	(178,578)	(90,105)
Net increase in assets & liabilities from disposals	-	-
Reversal of items relating to retirement benefits debited or credited to the Surplus or Deficit on the Provision of Services in the Comprehensive Income and Expenditure Statement	37,827	39,634
Employer's pensions contributions and direct payments to pensioners payable in the year.	(13,278)	(13,711)
Balance at 31 March	(60,918)	93,111

NOTES TO THE Page 114 HAL STATEMENTS

Collection Fund Adjustment Account

The Collection Fund Adjustment Account manages the differences arising from the recognition of council tax and business rates income in the Comprehensive Income and Expenditure Statement as it falls due from council tax payers and business ratepayers compared with the statutory arrangements for paying across amounts to the General Fund from the Collection Fund.

	31-Mar-23	31-Mar-22
	£000's	£000's
Balance at 1 April	21,303	38,326
Amount by which council tax and business rates income credited to the Comprehensive Income and Expenditure Statement is different from council tax and business rates income calculated for the year in accordance with statutory requirements	(14,331)	(17,023)
Write off of the CFMA balance	(2)	
Balance at 31 March	6,970	21,303

Accumulated Absences Account

The Accumulated Absences Account absorbs the differences that would otherwise arise on the General Fund Balance from accruing for compensated absences earned but not taken in the year, eg annual leave entitlement carried forward at 31 March. Statutory arrangements require that the impact on the General Fund Balance is neutralised by transfers to or from the Account.

	2022/23		2021	1/22
	£000's	£000's	£000's	£000's
Balance at 1 April		3,772		3,537
Settlement or cancellation of accrual made at				
the end of the preceding year Amounts accrued at the end of the current	(3,772)		(3,537)	
year	4,242		3,772	
		470		235
Amount by which officer remuneration				
charged to the Comprehensive Income and				
Expenditure Statement on an accruals basis				
is different from remuneration chargeable in				
the year in accordance with statutory				
requirements		-		<u>-</u>
Balance at 31 March		4,242		3,772

Dedicated Schools Grant Adjustment Account

The Dedicated Schools Grant Adjustment Account is a new statutory ring-fenced account introduced in 2020/21 for those authorities with a deficit on the schools budget, to allow separation of such deficits from the general fund. This is in response to the School and Early Years Finance (England) Regulations (2020) setting out that a schools budget deficit must be carried forward to be funded from

NOTES TO THE MAPage 115 STATEMENTS

future Dedicated Schools Grant income, unless permission is sought from the Secretary of State for Education to fund the deficit from general resources.

	31-Mar-23	31-Mar-22
	£000's	£000's
Balance at 1 April		
Deficit amount accumulated at 1st April	9,940	9,940
Amount by which expenditure chargeable to the DSG was exceeded by actual DSG Grant received for the financial Year 2022/23	-	<u>-</u>
Balance at 31 March	9,940	9,940

27. CASH FLOW STATEMENT - OPERATING ACTIVITIES

The cash flows for operating activities include the following items:

	Balance at	Balance at
	31-Mar-23	31-Mar-22
	£000's	£000's
Interest received	(1,225)	(35)
Interest paid	9,766	9,543
Dividends received	(433)	(314)

The analysis for the adjustments to the net surplus or deficit on the provision of services for non cash movements is illustrated below:

	31-Mar-23	31-Mar-22
	£000's	£000's
Depreciation, Impairment and Amortisation of fixed assets	(35,374)	(25,561)
(Increase)/decrease in impairment for bad debt	766	(575)
Increase/(decrease) in stocks and works in progress	(147)	96
Increase/(decrease) in debtors	(13,724)	(27,311)
(Increase)/decrease in creditors	16,529	(555)
Pension Liability:		
Net Charge to the CIES	(37,827)	(39,634)
Employers contributions to pension funds		
and direct payments to pensioners	13,278	13,711
Carrying amount of non-current assets sold	(18,584)	(18,214)
Other non-cash items charged to the net Surplus or Deficit		
on the Provision of Services:		
Provisions	330	87
Movements in the value of investment properties	(18,635)	273
Movements in the value of Finance Leases and PFI	(97)	(71)
Movement in the FIAA	(59)	(56)
Movement in the FIRR		
Adjustment to the Net Surplus or Deficit on Provision of Services for		
non-cash movements	(93,544)	(97,810)

NOTES TO THE Page 116 HAL STATEMENTS

The analysis for the adjustments to the net surplus or deficit on the provision of services that are investing and financing activities are illustrated below:

	31-Mar-23	31-Mar-22
	£000's	£000's
Proceeds from sale of property, plant and equipment, investment property and intangible assets	18,856	17,781
Grants applied to the financing of capital expenditure	32,089	36,981
Adjustments for items included in the net surplus or deficit on the Provision of Services that are investing and financing		
activities	50,945	54,762

28. CASH FLOW STATEMENT - INVESTING ACTIVITIES

	Balance at	Balance at
	31-Mar-23	31-Mar-22
	£000's	£000's
Purchase of property, plant and equipment, investment		
property and intangible assets	66,880	71,831
Purchase of short-term and long-term investments	282,100	190,201
Other payments for investing activities		-
Proceeds from the sale of property, plant and equipment,		
investment property and intangible assets	(18,856)	(17,781)
Proceeds from short-term and long-term investments	(281,900)	(190,150)
Other receipts from investing activities	(32,089)	(36,981)
Net cash flows from investing activities	16,135	17,120

29. CASH FLOW STATEMENT - FINANCING ACTIVITIES

	Balance at	Balance at
	31-Mar-23	31-Mar-22
	£000's	£000's
Cash receipts of short-term and long-term borrowing	-	(15,000)
Other receipts from financing activities	(607)	(100)
Cash payments for the reduction of the outstanding liabilities		
relating to finance leases and on-balance sheet PFI contracts	1,201	1,211
Repayments of short-term and long-term borrowing	4,700	7,000
Other payments for financing activities	1,021	1,373
Net cash flows from financing activities	6,315	(5,516)

NOTES TO THE MAPage 117 STATEMENTS

Reconciliation of borrowing and PFI liabilities arising from financing activities:

2022/23:

	2022/23	Financing		Changes which are not	2022/23
	01 April	cash flows		financing cash flows	31 March
			Acquisition	Other non-financing cash flows	
	£000's	£000's	£000's	£000's	£000's
Long-term borrowings	(301,265)	6,215	-	-	(295,050)
Short-term borrowings	(4,700)	(1,515)	_	-	(6,215)
- Lease liabilities	-	-	-	-	-
- On balance sheet PFI liabilities	(44,007)	1,201	-	-	(42,806)
Total liabilities financing activities	(349,972)	5,901	_	-	(344,071)

2021/22:

	2021/22	Financing		Changes which are not	2021/22
	01 April	cash flows		financing cash flows	31 March
			Acquisition	Other non- financing cash flows	
	£000's	£000's	£000's	£000's	£000's
Long-term borrowings	(290,965)	(10,300)	-	-	(301,265)
Short-term borrowings	(7,000)	2,300	-	-	(4,700)
- Lease liabilities		-	-	-	-
- On balance sheet PFI liabilities	(45,218)	1,211	-	-	(44,007)
Total liabilities financing activities	(343,183)	(6,789)	-	-	(349,972)

PFI liabilities include long term liabilities of £41.742m (£42.791m in 2021/22) as shown in the balance sheet under 'Other Long-Term Liabilities' and short term liabilities of £1.064m (£1.216km in 2021/22) as shown in the balance sheet under 'Other Short-Term Creditors'. Borrowings are included in the table above at their principal amounts.

NOTES TO THE Page 118 HAL STATEMENTS

30. EXPENDITURE AND INCOME ANALYSED BY NATURE

The authority's expenditure and income is analysed as follows:

	2022/23	2021/22
Expenditure/Income	£000	£000
Expenditure		
Employee benefits expenses	183,732	178,072
Other services expenses	314,192	315,710
Support service recharges	770	866
Depreciaton, amortisation, impairment	35,374	25,561
Interest payments	14,336	14,363
Precepts and levies	866	807
Payments to Housing Capital Receipts Pool	-	1,179
Gain on the disposal of assets	(272)	433
Total Expenditure	548,998	536,991
Income		
Customer and client receipts	(95,092)	(101,038)
Interest and investment income	(1,686)	(330)
Income from council tax and non domestic rates	(150,103)	(148,764)
Government grants and contributions	(217,723)	(240,979)
Other Operating Income	(38,489)	(44,230)
Total Income	(503,093)	(535,341)
Surplus or Deficit on the Provision of Services	45,905	1,650

31. ACQUIRED AND DISCONTINUED OPERATIONS

All council operations are categorised as continuing operations.

32. TRADING OPERATIONS

The Council had no significant external trading operations in 22/23. The Council has established a number of internal trading units where the service manager is required to operate in a commercial environment and balance their budget by generating income from other parts of the Council or other organisations.

Trading operations are incorporated into the Comprehensive Income and Expenditure Statement. Some are an integral part of one of the Council's services to the public (eg refuse collection), whilst others are support services to the Council's services to the public (eg school governor support such as advice, training and clerking). The expenditure of these operations is allocated or recharged to headings in Net Cost of Services.

NOTES TO THE MAPage 119 STATEMENTS

33. AGENCY SERVICES

The Council, as a billing Council, both bills and collects income on behalf of the central government, the Police and Crime Commissioner for North Yorkshire and the North Yorkshire Fire and Rescue Council for National Non-Domestic Rates and Council Tax. This statutory arrangement is treated in the Council's accounts as an agency agreement.

The Council provides payroll services to a number of external organisations including Multi Academy Trusts (MATs). The service is also provided for a college and various other small organisations mostly in the voluntary sector.

	2022/23	2021/22
	£000's	£000's
Expenditure incurred providing Payroll Services	57	68
Fee income earned	(21)	(79)
Net Position	36	(11)

34. ROAD CHARGING SCHEMES

There were no schemes under the Transport Act 2000 in 2022/23.

35. POOLED BUDGETS

Better Care Fund (BCF)

City of York Council (CYC) and the Vale of York Clinical Commissioning Group (VoY CCG) have entered into a pooled budget arrangements under section 75 of the Health Care Act 2006 for the management of commissioning resources related to the Better Care Fund (BCF). Both parties to this agreement contribute to a pooled commissioning budget which is overseen by the City of York Health and Wellbeing Board. The VoY CCG host the pooled budget

	2022/23 £000's	2021/22 £000's	
Contributions to the Better Care Fund			
Council - Disabled Facilities Grant*	1,468	1,468	
Council - Improved Better Care Fund Grant	5,368	5,211	
Vale of York CCG	14,086	13,331	
Adult Social Care Discharge Fund	1,728	-	
	22,6	50	20,010
Expenditure met from the Better Care Fund			
Council Commissioned Schemes	11,764	11,258	
Vale of York CCG Commissioned Schemes	9,158	8,752	
Adult Social Care Discharge Fund	1,728	-	
,	22,6	50	20,010
		·	

Net Surplus arising on the Pooled budget during the year

NOTES TO THE Page 120 SIAL STATEMENTS

36. MEMBERS ALLOWANCES

The Council paid the following amounts to members of the Council during the year.

	2022/23	2021/22
	£000's	£000's
Allowances	835	824
Expenses	7	5_
Total	842	829

NOTES TO THE MAIN FINANCIAL STATEMENTS

37. OFFICERS' REMUNERATION

Senior Officers' Remuneration

The Accounts and Audit Regulations (2015) requires authorities to include a note of the remuneration and the authority's contribution to the person's pension of senior officers in respect of their employment, whether on a permanent or temporary basis. Senior Officers are required to be listed individually and identified by way of job title only (except for persons whose salary is £150,000 or more per year, who must also be identified by name).

In addition, authorities must include in their statement of accounts, a note of the number of other employees in the financial year to which the accounts relate whose remuneration fell in each bracket of a scale in multiples of £5,000 starting with £50,000.

The remuneration paid to the Council's senior employees in 2022/23 was:

	Notes	Salary, fees and allowances ¹	Expenses ²	Compensation for loss of office	Total excluding employer's pension contribution ³	Employer's pension contribution	Total Remuneration Package
		£	£	£	£	£	£
Ian Floyd - Chief Operating Officer		152,267	-	-	152,267	23,297	175,564
Corporate Director Economy & Place		115,897	-	-	115,897	17,732	133,629
Corporate Director of Adults and Integration		105,335	-	-	105,335	16,116	121,451
Corporate Director Children and Education	Α	72,903	31	-	72,934	11,295	84,229
Director of Public Health		111,129	-	-	111,129	17,003	128,132
Director of Governance - Officer A	В	52,809	229	-	53,038	6,948	59,986
Director of Governance - Officer B	В	53,471	27	-	53,498	8,288	61,786
Chief Finance Officer		82,028	-	-	82,028	12,550	94,578
Assistant Director Customer Services & Digital		96,731	-	-	96,731	14,800	111,531
Head of Human Resources & Organisational Development		61,518	-	-	61,518	9,412	70,930
Total							1,041,816

- 1. No bonuses or benefits in kind were paid to any senior officer during the 2022/23 financial year
- 2. Expenses include any expenses claimed during the 2022/23 financial year
- 3. Employer pension contributions are not payments made directly to officers, rather they are payments employer contribution rate for 2022/23 was 15.3%.



NOTES TO THE MAIN FINANCIAL STATEMENTS

Notes

- A. The Council appointed the Corporate Director Children and Education on 15/08/2022 with an annualised salary (excluding pension contributions) of £115,672.00. The statutory role of Director of Children's Services was being covered by an interim employed through WorkWithYork prior to the appointment of this officer.
- B. The Council's Director of Governance (Officer A) resigned on 11/09/2022. The Council appointed a new Director of Governance (Officer B) on 12/09/2022. The annualised salary (excluding pension contributions) for this position is £96,506.00.

The remuneration paid to the Council's senior employees in 2021/22 was:

	Notes	Salary, fees and allowances ¹	Expenses ²	Compensation for loss of office	Total excluding employer's pension contribution³	Employer's pension contribution	Total Remuneration Package
		£	£	£	£	£	£
Chief Operating Officer		148,261	-	-	148,261	25,501	173,762
Corporate Director Economy & Place		113,966	-	-	113,966	19,602	133,568
Director of Public Health (Officer 1)	Α	113,966	-	-	113,966	19,602	133,568
Acting Director of Public Health (Officer 2)	Α	83,087	-	-	83,087	14,291	97,378
Director of Governance		101,536	689	-	102,225	17,464	119,689
Corporate Director of People	В	65,497	-	-	65,497	11,266	76,763
Corporate Director of Adults and Integration	С	60,720	-	-	60,720	10,444	71,164
Director of Adults Safeguarding	С	90,182	-	-	90,182	15,511	105,693
Chief Finance Officer		77,456	-	-	77,456	13,322	90,778
Director Customer and Communities		91,601	-	-	91,601	15,755	107,356
Head of Human Resources & Organisational Development	D	20,195		<u>-</u> _	20,195	3,474	23,669
Total							1,133,388

- 1. No bonuses or benefits in kind were paid to any senior officer during the 2021/22 financial year
- 2. Expenses include any expenses claimed during the 2021/22 financial year
- 3. Employer pension contributions are not payments made directly to officers, rather they are payments made directly to the relevant pension fund. The employer contribution rate for 2021/22 was 17.2%.



95

NOTES TO THE MAIN FINANCIAL STATEMENTS

Notes

- A. The Assistant Director in Public Health (Officer 2) began acting up into the role Director of Public Health from 01/01/2022 following a period of absence of the Director of Public Health (Officer 1).
- B. The Corporate Director of People left the Council on 31/10/2021.
- C. Following the departure of the Corporate Director Children, Education & Communities, the statutory role of Director of Adult Social Services was initially covered by the Director of Adults Safeguarding until the role of Corporate Director of Adults and Integration was filled on 07/03/2022. The statutory role of Director of Children's Services is currently being covered by an interim employed through WorkWithYork and this arrangement is expected to end in the early part of the 2022/23 financial year.
- D. The Council appointed the current Head of Human Resources & Organisational Development on 29/11/2021 following the departure of the previous postholder who was employed through North Yorkshire County Council. This role has an annualised salary of £59,593.00 plus employer pension contributions.



NOTES TO THE Page 124 HAL STATEMENTS

Other Officers' Remuneration

The authority's other employees receiving remuneration more than £50,000 for the year (excluding employer's pension contributions) were paid the following amounts:

	2022/23		2020/21	
Remuneration band	Non-Schools	Schools	Non-Schools	Schools
£50,000 - £54,999	79	58	73	33
£55,000 - £59,999	10	18	42	22
£60,000 - £64,999	27	13	7	6
£65,000 - £69,999	8	6	5	6
£70,000 - £74,999	1	10	1	7
£75,000 - £79,999	1	3	1	2
£80,000 - £84,999	0	0	1	0
£85,000 - £89,999	2	0	0	0
£90,000 - £94,999	0	0	3	3
£95,000 - £99,999	3	3	0	1
£105,000 - £109,999	0	1	0	1
Total	131	112	133	81

Exit packages

The numbers of exit packages with total cost per band and total cost of the compulsory and other departures are set out in the table below:

(a)	(b)		(c)		(d)	(e)	
Exit package cost band (including special payments)	Numbe compul redunda	sory	Number of departures		Total numb packages band [(b	by cost	Total cost packages in e	
	2022/23	2021/22	2022/23	2021/22	2022/23	2021/22	2022/23	2021/22
							£	£
£0 - £20,000	5	5	1	10	6	15	51,446	139,482
£20,001 - £40,000	0	3	0	4	0	7	-	202,375
£40,001 - £60,000	0	1	0	1	0	2	-	107,114
£100,001 - £150,000	1	0	0	0	1	0	144,436	
Total	6	9	1	15	7	24	195,882	448,971

The total cost of £196k (2020/21: £449k) in the table above includes £102k (2020/21: £328k) for exit packages that have been charged to the authority's comprehensive income and expenditure statement in the current year. The table above includes 0 exits from local authority maintained schools.

NOTES TO THE MAPage 125 STATEMENTS

38. EXTERNAL AUDIT COSTS

The Council has incurred the following costs in relation to the audit of the Statement of Accounts, certification of grant claims and statutory inspections and to non-audit services provided by the Council's external auditors:

	2022/23	2021/22
	£000's	£000's
Fees payable to Mazars LLP with regard to external audit services carried out by the appointed auditor	149	78
Fees payable in respect of other services provided by Mazars LLP	22	18
	171	96

The 2022/23 scale fee is £97k (21/22 £78k). The accrued fees for other services in 2022/23 relate to assurance work on the Teachers' Pensions return and certification of grants claims and returns (£22k). In 2021/22 the Council paid a revised scale fee for the 2020/21 accounts (£52k). The fees for other services payable in 2021/22 relate to assurance work on the Teachers' Pensions return (£6k) and certification of grants claims and returns (£12k)

39. DEDICATED SCHOOLS GRANT

The Council's expenditure on schools is funded primarily by grant monies provided by the Department for Education, the Dedicated Schools Grant (DSG). DSG is ring fenced and can only be applied to meet expenditure properly included in the Schools Budget, as defined in the School Finance and Early years (England) Regulations 2021.

The Schools Budget includes elements for a range of educational services provided on an authoritywide basis and for the Individual Schools Budget (ISB), which is divided into a budget share for each maintained school.

NOTES TO THE Page 126 NAL STATEMENTS

Details of the deployment of the DSG receivable for 2022/23 are as follows:

	Individual Central Schools		DCC Tatal
	Expenditure £000's	Budget £000's	DSG Total £000's
	2000 5	2000 5	2000 5
Final DSG for 2022/23 (before recoupment)			153,673
Academy and High needs recoupment for 2022/23			(78,105)
Total DSG available after recoupment			75,568
Brought forward from 2021/22			4,097
Carry forward to 2023/24 agreed in advance			-
DSG resources available for distribution in 2022/23	25,442	54,223	79,665
In year adjustments	4,500	898	5,398
Final resources available for distribution in 2022/23	29,942	55,121	85,063
Less actual central expenditure	(23,728)		23,728
Less actual ISB deployed to schools		(54,118)	- 54,118
Plus Local Authority contribution for 2022/23	-	-	-
Carry forward to 2023/24	6,214	1,003	7,217

In-year adjustments includes a £4.5m Safety Valve grant receipt during 2022/23

Prior year comparator - 2021/22

	Individual Central Schools		
	Expenditure £000's	Budget £000's	DSG Total £000's
Final DSG for 2021/21 (before recoupment)	2000	20000	2000
			148,282
Academy and High needs recoupment for 2021/22			(74,912)
Total DSG available after recoupment			73,370
Brought forward from 2020/21			-
Carry forward to 2022/23 agreed in advance			
DSG resources available for distribution in 2021/22	19,087	54,283	73,370
In year adjustments	7,600	- 180	7,420
Final resources available for distribution in 2021/22	26,687	54,103	80,790
Less actual central expenditure	(22,937)		22,937
Less actual ISB deployed to schools		(53,756)	- 53,756
Plus Local Authority contribution for 2021/22	-	-	-
Carry forward to 2022/22	3,750	347	4,097

In-year adjustments includes a £7.6m Safety Valve grant receipt in March 2022

notes to the maPage 127 statements

40. GRANT INCOME

The Council credited the following grants, contributions and donations to the Comprehensive Income and Expenditure Statement in 2022/23:

	2022/23	2021/22
	£000's	£000's
Credited to Taxation and Non Specific Grant Income		_
Government Grants:		
Capital Grants	(21,849)	(34,329)
Demand on Collection Fund	(102,259)	(97,995)
Non-Domestic Rates	(47,845)	(50,769)
DLUHC Business Rates Retention Grant	(15,272)	(17,183)
DLUHC Social Care	(12,049)	(9,956)
Covid Grants	(26)	(8,154)
DWP Household Support Fund	(2,071)	(35)
DFT Transport Grants	-	(136)
BIES Restart Grants	-	(20,141)
DOH Grants	(219)	
DLUHC Grants	(461)	
DLUHC Troubled Families Support Grants	(407)	
DLUHC & DFE Homes for Ukraines Grant	(864)	
DFE Education Grants	(956)	
Other Government Grants	(3,113)	(3,123)
Non-Government Grants:	, ,	,
Other Non-Government Grants	(200)	(479)
TOTAL	(207,591)	(242,300)
Credited to Services		
Government Grants:		
DFE Dedicated Schools Grant Base	(80,966)	(80,791)
DWP Council Tax, Housing Benefit & Administration Grant	(24,307)	(25,172)
DFE Education Grants	(8,294)	(6,946)
DFE Covid 19 Schools Grant	(438)	(577)
DOH Public Health Grants	(8,733)	(8,143)
DLUHC New Homes Bonus	• • •	(2,311)
DFE Pupil Premium Grant	(1,838) (2,382)	(2,293)
DFE Education Services Grant	• • •	, ,
DFE Universal Infant Free Schools Meals - Revenue Funding	(41) (718)	(90)
		(798) (4.331)
DFE Skills Funding Agency - Adult and Community Learning	(1,260)	(1,321)
DFE PFI Revenue Support	(1,186)	(1,186) (293)
DEFRA & Environment Agency Flood Grants Homes England Grants	(25)	(293)
	(25)	(4.00)
DFE Adoption Support Fund DFT Grants	(194)	(180)
	(864)	(791)
DWP Access to Work Grant	(61)	(77)
Homes Office Grants	(438)	(464)
DOH Covid Grants	-	(3,272)
DLUHC Covid / Welcome Back Fund	(040)	(2,076)
DOH Adult Social Care Discharge Programme	(610)	(3,935)
DLUHC & DFE Homes for Ukraines Grant	(468)	-
DLUHC UK Shared Prosperity Fund and Community Grants	(752)	-
DLUHC Homelessness Grants	(865)	-
DEFRA Air Quality Grants	(81)	
DLUHC Council Tax Energy Bills Rebate	(11,641)	
BIES Energy Bills Support Scheme / Alternative Fuel Payment Scheme	(151)	

NOTES TO THE Page 128 SIAL STATEMENTS

DFT Bus Service Improvement Plan Grant	(164)	
Other Government Grants	(572)	(8,457)
Non-Government Grants:		
Trading Standards Institute Grants	(1,544)	-
WYCA Grants	(314)	-
NHS	(81)	-
Integrated Care Board (ICB) Grants	(2,496)	-
Other Non-Government Grants	(1,331)	_
TOTAL	(152,815)	(149,173)

The Council has received a number of grants, contributions and donations that have yet to be recognised as income as they have conditions attached to them that will require the monies or property to be returned to the giver.

	2022/23 £000's	2021/22 £000's
Current Liabilities		
Grants Receipts in Advance (Capital Grants)		
Miscellaneous Other Grants (Capital)	-	120
TOTAL	-	120
Grants Receipts in Advance (Revenue Grants)		
Government Grants:		
MHCLG S31 NNDR	-	18,798
DFE Adoption Support Fund	82	231
DFT Opening Data Grant	59	79
Public Health England	-	36
DFE Pupil Premium Grant	175	169
DLUHC Domestic Abuse Support	514	299
DFE Grant Improvement Fund	948	1,067
DLUHC Homes England	262	287
DEFRA Air Quality Grants	312	292
DFT Travel Grants	340	363
DLUHC Community Renewal Funding	-	119
BIES Energy Efficiency	-	55
DLUHC Adult Social Care Grants	-	36
DLUHC Council Tax Energy Bills Rebate	245	11,632
BIES Energy Bills Support Scheme / Alternative Fuel Payment Scheme	769	-
DFE Education Funding	187	-
DLUHC & DFE Homes for Ukraines Grant	2,319	-
DFT Bus Service Improvement Plan Grant	2,036	-
Other Government Grants	579	1,674
Non-Government Grants:		
Skills for Care Social Worker Funding	-	4
Integrated Care Board (ICB) Grants	1,175	-
Other Non-Government Grants	642	-
TOTAL	10,644	35,141

NOTES TO THE MAPage 129 STATEMENTS

41. RELATED PARTIES

The Council is required to disclose material transactions with related parties – bodies or individuals that have the potential to control or influence the Council or to be controlled or influenced by the Council. Disclosure of these transactions allows readers to assess the extent to which the Council might have been constrained in its ability to operate independently or might have secured the ability to limit another party's ability to bargain freely with the Council.

Central Government

Central government has significant influence over the general operations of the Council – it is responsible for providing the statutory framework, within which the Council operates, provides the majority of its funding in the form of grants and prescribes the terms of many of the transactions that the Council has with other parties (eg council tax bills, housing benefits). Grants received from government departments and Grant receipts outstanding at 31 March 2022 are shown in Note 40.

Members

Members of the Council have direct control over the Council's financial and operating policies. The total of members' allowances paid in 2022/23 is shown in Note 36.

During 2022/23 no works and services of a significant value were commissioned from companies in which members had an interest outside of their Council responsibilities (2021/22 £0k).

The Council paid grants totalling £307k (2021/22 £368k) to York Museums & Gallery Trust, a private Limited company (Company number 04381647) of which two Council appointed members serve as directors. No other significant grants to voluntary organisations were paid during 2022/23 in which officers had positions on the governing body (2021/22 £0k).

In all instances, the grants and works/services commissioned were made with proper consideration of declarations of interest. Details of all these transactions are recorded in the Register of Members' Interest, open to public inspection at West Offices during office hours.

Chief Officers

During 2022/23 no works and services of a significant value were commissioned from companies in which officers had an interest outside of their Council responsibilities (2021/22 £0k).

No payments were made to organisations whose senior management included close family members of any chief officer (2021/22 £0k).

Entities Controlled or Significantly Influenced by the Council

The Council has interests in companies and other entities that have the nature of subsidiaries, associates and joint ventures, but due to the values involved these do not require the Council to prepare Group Accounts.

For detailed information relating to Yorwaste Limited, Veritau Limited, CYT and Make it York please see Long Term Investments section of this note.

YPO (formerly known as the **Yorkshire Purchasing Organisation**) was established as a joint committee of Local Authorities in 1974 and City of York Council is one of the thirteen founder member authorities. One elected member is on the board of YPO Procurement Holdings Ltd. There is no remuneration for this role.

NOTES TO THE Page 130 HAL STATEMENTS

Other

The following are not entities that are controlled or significantly influenced by the Council. However, there are elected members on the board and therefore this additional information has been included below to enhance transparency.

York BID

A Business Improvement District is a specifically designated area where businesses within it work together to invest in services, special projects and events with the aim to increase economic development and growth. BID projects and programmes are in addition to services provided by the City of York Council and funded by an annual contribution of 1% of the rateable value from businesses that are within the BID area. The current BID term levy is based on 2017 business rates evaluation. The York BID was voted in by businesses by a 86.1% majority in January 2021. This establishes the BID to operate for five years requiring all businesses within the BID area (of rateable value threshold which is currently £17,500 and above) to pay the mandatory levy

The York BID Board oversees the delivery of the BID initiatives set out in the BID business plan. As outlined in the Company Articles of Association, the Board is comprised of representatives from levy-paying business and representatives from the local authority and Make It York.

The Council collects income from ratepayers on behalf of the York BID and there are 2 Councillors on the board. There is no remuneration for these roles.

West Yorkshire Combined Authority

The WYCA brings together local councils and businesses so that everyone in the region can benefit from economic prosperity and a modern, accessible transport network. York is an associate member of the combined authority, which works closely with the private sector through the Leeds City Region Enterprise Partnership (LEP) to ensure that their work meets the needs of employers in the region. It is led by Combined Authority members and the LEP Board. The Council has one elected member on each of the following committees;

Committee	Remuneration
Board	None
Transport committee	£2,616
Overview & scrutiny committee	£648

NOTES TO THE MAPage 131 STATEMENTS

LONG TERM INVESTMENTS

The Council holds a number of investments for the medium / long term. They comprise mainly share investments in three companies: Yorwaste (£1,008k), Veritau (a nominal £1), City of York Trading (a nominal £1) and Make it York (a nominal £1). The shares are included in the balance sheet at Fair value which differs to the nominal value as detailed in Note 16.

Yorwaste

The Council has, as a result of the local government reorganisation in the area at 1 April 1996, a 22.27% shareholding in Yorwaste Ltd. The majority shareholder is North Yorkshire County Council who hold the remaining 77.73%. The Company's profit and loss account is not included as part of the Comprehensive Income and Expenditure Account. No dividends were received in 2022/23 (£0k in 2021/22). Similarly, the Company's assets and liabilities are not in the Consolidated Balance Sheet.

With effect from 1 October 2015 the Council has a service agreement with Yorwaste Limited for waste disposal services and is charged on a cost recovery basis. Prior to this contract prices were negotiated on an arms length commercial basis.

The Director of Economy and Place is also a director of Yorwaste, however no remuneration is paid for this role.

SJB Recycling Ltd is a sister company to Yorwaste and therefore also jointly owned with North Yorkshire County Council. It has the same Directors as Yorwaste and is managed by Yorwaste officers. It has no transactions with the Council. SJB Recycling ceased trading during 2021 was dissolved on 27 December 2022. A final dividend totalling £33k was paid to the Council in 2022/23.

Member Directors on Yorwaste are entitled to an allowance established in accordance with North Yorkshire County Council's (NYCC's) remuneration arrangements which are paid for by the Company. One member sits on the board of this company and received total remuneration of £8.9k from Yorwaste in 2022/23 (£8.8k 2021/22). No amounts were paid directly by the Council.

York Science Park

City of York Council had owned shares in the company since July 1994 with the nominal value of the shares being £1. The Council had held 200,000 shares which represented less than 10% of the total share capital of £2,166k, however it was agreed by the Council's executive in November 2020 to dispose of the council's shareholder interest in York Science Park Ltd for £500k, of which was received in July 2021. The Council received no dividends or profits from York Science Park and holds no liability. A non-remunerated officer of the Council was on the board of York Science Park Ltd.

Veritau

Since 1 April 2009, internal audit and counter-fraud services have been provided by Veritau Limited. The company is jointly owned by City of York Council and North Yorkshire County Council, with each Council holding 50% of the shares. Contract prices are negotiated on an arms length commercial basis. The Council is represented on the Board by the Chief Finance Officer and one Member of the Council. There is no remuneration for either of these roles.

City of York Trading

City of York Trading was incorporated as a private company on the 18th November 2011 and the company is 100% owned by the Council. The company has a Chief Executive and a Board of Directors, made up of the Chief Executive, 3 Members of the Council and 2 other independent non executive directors. No Council employees are on the Board. The company started trading in June 2013. The company provides temporary staff to the Council, schools and other external organisations.

NOTES TO THE Page 132 IAL STATEMENTS

Make it York

Make it York is a company limited by shares created on 1 April 2015 and the Council is the sole shareholder. Of the 12 directors, 2 will represent the Council and these representatives are currently 2 members of the Council. No remuneration is paid for either of these roles. In 2016/17 the ownership of Science City York and its remaining assets transferred from City of York Council to Make it York following Executive committee approval. No share capital transferred across, Make it York became the sole member and liable to contribute £1 in the event of the company being wound up.

Net Value of Transactions and Balances at Year End

The net value of transactions during the year with entities the Council has a related party relationship with are as follows:

	2022/23			2021/22		
	Expenditure	Income	Net Exp	Expenditure	Income	Net Exp
	£'000	£'000	£'000	£'000	£'000	£'000
City of York Trading						
Ltd	8,948	(96)	8,852	9,681	(54)	9,627
Make it York	747	(680)	67	1,073	(624)	449
Veritau	603	(27)	576	588	(45)	543
YorWaste Ltd	5,187	(1,713)	3,474	4,101	(1,408)	2,693
York Science Park	230	(201)	29	-	(24)	(24)
YPO	15		15	21	-	21
	15,730	(2,717)	13,013	15,464	(2,155)	13,309

The following amounts were due to related parties at 31 March 2023 and are included in debtors:

	2022/23	2021/22
	£'000	£'000
City of York Trading Ltd	-	33
Make it York	260	-
Veritau	8	-0
Yorwaste Ltd	183	233
	451	266

The following amounts were due from related parties at 31 March 2023 and are included in creditors:

	2022/23	2021/22
	£'000	£'000
Make it York	-	340
Veritau	2	-
Yorwaste Ltd	36	8
YPO	2	3
	40	351

The values associated with these companies are not deemed to be material to provide group accounts.

NOTES TO THE MAPage 133 STATEMENTS

42. CAPITAL EXPENDITURE AND FINANCING

The total amount of capital expenditure incurred in the year is shown in the table below (including the value of assets acquired under finance leases and PFI/PPP contracts), together with the resources that have been used to finance it. Where capital expenditure is to be financed in future years by charges to revenue as assets are used by the Council, the expenditure results in an increase in the Capital Financing Requirement (CFR), a measure of the capital expenditure incurred historically by the Council that has yet to be financed. The CFR is analysed in the second part of this note.

		0001/00
	2022/23	2021/22
	£000's	£000's
Opening Capital Financing Requirement	465,878	441,496
PFI Prepayment Adjustment	(105)	-
Restated Opening Capital Financing Requirement	465,773	
Capital Investment		
Property, Plant and Equipment	64,534	71,558
Investment Properties	1,551	356
Intangible Assets	100	218
Revenue Expenditure Funded from Capital under Statute	13,136	6,091
Sources of Finance		
Capital Receipts	(15,001)	(11,854)
Government Grants and Other Contributions	(28,668)	(20,258)
Direct Revenue Contributions	(3,347)	(3,476)
Major Repairs Reserve	(9,377)	(12,185)
MRP (Minimum Revenue Repayment)	(5,446)	(4,731)
PFI / PPP payments	(1,323)	(1,337)
Movement in Year	16,159	24,382
Closing Capital Financing Requirement	481,932	465,878
Explanations of movement in year		
Increase in underlying need to borrow (unsupported by government		
financial assistance)	22,928	30,450
MRP (Minimum Revenue Repayment)	(5,446)	(4,731)
PFI / PPP payments	(1,323)	(1,337)
Increase/ (decrease) in Capital Financing Requirement	16,159	24,382

The Capital Financing Requirement increased in 2022/23 as a result of the level of borrowing required to fund capital expenditure being greater than the provision set aside for the repayment of debt.

NOTES TO THE Page 134 STATEMENTS

43. LEASES

COUNCIL AS LESSEE

Finance Leases

The Council currently has no leased assets classified as finance leases, or assets acquired under these leases carried as Property, Plant and Equipment in the Balance Sheet.

Operating Leases

The Council has acquired the right to use a number of assets through entering into agreements with external suppliers. These agreements contain operating lease arrangements as well as maintenance charges and cost of materials. Examples of the assets that have been acquired include:

- Fleet of light commercial vehicles
- IT equipment in ICT managed services,
- Various property assets,

The future minimum lease payments due (including payments for non-lease elements) under non-cancellable leases in future years are:

	31-Mar-23	31-Mar-22
	£000's	£000's
Not later than one year	356	407
Later than one year and not later than five years	433	649
Later than five years	782	876
	1,571	1,932

The expenditure charged (including payments for non-lease elements) in the Comprehensive Income and Expenditure Statement during the year in relation to these leases in 2022/23 was £479k (2021/22 £595k)

NOTES TO THE MAPage 135 STATEMENTS

COUNCIL AS LESSOR

Finance Leases

The Council acts as lessor for a small number of property leases. The Council has a gross investment in the lease, made up of the minimum lease payments expected to be received over the remaining term and the residual value anticipated for the property when the lease comes to an end.

The minimum lease payments comprise settlement of the long-term debtor for the interest in the property acquired by the lessee and finance income that will be earned by the Council in future years whilst the debtor remains outstanding. The gross investment is made up of the following amounts:

	2022/23	2021/22
	£000's	£000's
Finance lease debtor (net present value of minimum lease payments)		
- Current	7	7
- Non-current	118	126
Unearned finance income	29	32
Gross Investment in the lease	154	165

The gross investment in the lease and the minimum lease payments will be received over the following periods:

	Gross Investment in the Lease 2022/23	Gross Investment in the Lease 2021/22	Minimum Lease payments 2022/23	Minimum Lease payments 2021/22
	£000's	£000's	£000's	£000's
Not later than one year	11	11	7	7
Later than one year and not later than five years	55	55	40	39
Later than five years	89	100	78	87
	155	166	125	133

The minimum lease payments include rents that are contingent on events taking place after the lease was entered into. There were £0k contingent rents in relation to finance leases in 2021/22 (£0k 2020/21).

NOTES TO THE Page 136 HAL STATEMENTS

Operating Leases

The Council leases out property under operating leases for the following purposes:

- for the provision of community and leisure services.
- for income generation purposes

The future minimum lease payments receivable under non-cancellable leases in future years are:

	2022/23	2021/22
	£000's	£000's
Not later than one year	2,943	2,557
Later than one year and not later than five years	8,533	6,863
Later than five years	46,191	45,748
	57,667	55,168

The minimum lease payments receivable do not include rents that are contingent on events taking place after the lease was entered into, such as adjustments following rent reviews. In 2022/23 contingent rents of £343k were receivable by the Council (2021/22 £330k)

44. PFI AND SIMILAR CONTRACTS

PFI - Schools

The Council has one PFI scheme for the provision of 3 primary schools and one special school, with Sewell Education (York) Ltd. PFI contracts are agreements to receive services, where the responsibility for making available the fixed assets needed to provide the services passes to the PFI contractor. The accounting requirements for PFI require that where ownership reverts to an entity at the end of the contract, PFI properties should be recognised on the Council's Balance Sheet along with a liability for the financing provided by the PFI operator. Payments made by the Council under a contract are generally charged to revenue to reflect the value of services received in each financial year and also relate to the repayment of the liability and finance costs associated with the asset. A prepayment of £4.032m was made prior to service commencement. Under the terms of the contract the Council has granted Sewell a licence for use of the land for 30 years.

Property Plant and Equipment

Prior to 2018/19, the asset used to provide the services at two of the schools (Hob Moor Primary School and Hob Moor Oaks Special School, both on one site) was recognised on the Council's Balance Sheet, with movements in the value over the year detailed in the analysis of the movement on the Property, Plant and Equipment balance in Note 12. The other 2 schools are voluntary aided where the asset does not revert back to the Council at the end of the contract. These assets are not included on the face of the Balance Sheet and the associated costs have been removed. However, on 1st May 2019 both Hob Moor schools converted to academy status. This means that, although still part of the PFI contract, these schools are no longer recognised on the Council's balance sheet. All the entries have therefore been removed, with treatment now consistent with the two VA schools.

Payments

The Council makes an agreed payment each year which is increased each year by inflation and can be reduced if the contractor fails to meet availability and performance standards in any year but which

NOTES TO THE MAPage 137 STATEMENTS

is otherwise fixed. Payments remaining to be made under the PFI contract at 31 March 2023 (excluding any estimation of inflation and availability/ performance deductions) are as follows:

	Payment for	Finance	Liability	Total
	Services	Payment	Repayment	Payments
	£000's	£000's	£000's	£000's
Within 1 Yr	1,491	383	301	2,175
Between 2 Yrs and 5 Yrs	6,318	1,328	1,185	8,831
Between 6 Yrs and 10 Yrs	7,853	1,672	1,952	11,477
Between 11 Yrs and 15 Yrs	4,396	1,092	1,725	7,213
	20,058	4,475	5,163	29,696

The payments made to the contractor are described as unitary payments and they have been calculated to compensate the contractor for the fair value of the services they provide.

PPP - Allerton Waste

Financial close for the Long Term Waste Services contract with Amey Cespa was achieved on 30th October 2014. Construction of the Allerton Waste Recovery Park commenced in January 2015 and the facility was completed becoming fully operational on 1st March 2018. The Council's commitments on the contract are: North Yorkshire County Council has entered into a contract with Amey Cespa and the City Council has entered into a Joint Waste Management Agreement with North Yorkshire which commits the City Council into the obligations set out in the main contract with Amey Cespa the main requirement being to provide a guaranteed minimum number of tonnes of municipal waste into the facility. Under the Joint Waste Management Agreement the City Council is responsible for paying 21% of the overall unitary charge.

The contract is to provide the services for 25 years at which time the asset transfers to the councils. The Council has therefore recognised 21% of the overall cost of the facility within its non current assets included on the Balance sheet during the year.

The Councils financial commitments under this are

	Repayment of Liability	Interest Payments	Provision of Services	Lifecycle costs	Total
	£'000	£'000	£'000	£'000	£'000
less than one year	763	3,856	3,003	272	7,894
between 2 and 5 years	3,387	14,050	12,859	1,987	32,283
between 6 and 10 years	4,696	13,981	18,095	5,325	42,097
between 11 and 15 years	11,416	9,848	20,547	2,458	44,269
between 16 and 20 years	17,380	1,198	22,372	3,052	44,002
4 4 4 4 1 1 4 4 4 4 4 4	37,642	42,933	76,876	13,094	170,545

NOTES TO THE Page 138 IAL STATEMENTS

The value of assets and liabilities for both PFI Schools and PPP Allerton Waste are as follows

Value of PFI Assets

	2022/23			2021/22		
	Schools	Waste	Total	Schools	Waste	Total
	£'000	£'000	£'000	£'000	£'000	£'000
Opening Balance	-	44,051	44,051	-	47,233	47,233
Depreciation	-	(2,917)	(2,917)	-	(3,182)	(3,182)
Additions	-	-	-	-	-	-
Revaluations	-	-	-	-	-	-
Disposals	-	-	-	-	-	-
Closing Balance	-	41,134	41,134	-	44,051	44,051

Value of PFI Liabilities

		2022/23			2021/22	
	Schools	Waste	Total	Schools	Waste	Total
	£'000	£'000	£'000	£'000	£'000	£'000
Opening Balance	5,485	38,522	44,007	5,820	39,398	45,218
Payments/Repayments	(321)	(880)	(1,201)	(335)	(876)	(1,211)
Additions	-		-	-	-	
Closing Balance	5,164	37,642	42,806	5,485	38,522	44,007

45. IMPAIRMENT LOSSES

Impairment losses are where a physical loss to the asset occurs. In comparison a revaluation loss is a reduction in market value of the asset. In 2022/23, the Council has recognised an impairment loss of £8k in relation to a property asset. The recoverable amount of the asset has been reduced to it's existing use value and the impairment loss has been charged to the Surplus or Deficit on the Provision of Services in the Comprehensive Income and Expenditure Statement during the year.

46. CAPITALISATION OF BORROWING COSTS

No borrowing costs were capitalised during 2022/23.

NOTES TO THE MAPage 139 STATEMENTS

47. TERMINATION BENEFITS

The Council terminated the contracts of a number of employees in 2021/22, incurring liabilities of £196k (£449k in 2021/22) of which £102k (2021/22 £328k) has been changed to the Authority's Comprehensive Income and Expenditure Statement in the current year. See Note 37 for further details of the number of exit packages and total cost per band. This sum consists of termination benefits payable to officers across all of the Council's directorates, including the pension strain payable to the relevant pension fund where applicable. The note includes 0 exits from schools controlled by the authority.

48. PENSIONS SCHEMES ACCOUNTED FOR AS DEFINED CONTRIBUTION SCHEMES

Teachers Pension Scheme

Teachers employed by the Council are members of the Teachers' Pension Scheme, which is administered by Capita Teachers' Pensions (CTP) on behalf of the Department for Education (DfE). The scheme provides teachers with specified benefits upon their retirement, and the Council contributes towards the costs by making contributions based on a percentage of members' pensionable salaries.

The scheme is a multi-employer defined benefit scheme. The scheme is unfunded and the Department for Education uses a notional fund as the basis for calculating the employers' contribution rate paid by local education authorities. However, it is not possible for the Council to identify its share of the underlying financial position and performance of the scheme with sufficient reliability for accounting purposes. For the purposes of the Statement of Accounts it is therefore accounted for on the same basis as a defined contribution scheme.

In 2022/23 the Council paid £5.703m (2021/22 £6.076m) to CTP in respect of teachers' retirement benefits, representing 23.68% (including a 0.08% administration levy) of pensionable pay since September 2019. The contributions due to be paid in the next financial year are estimated to be £5.602m.

The Council is responsible for the costs of any additional benefits awarded upon early retirement outside of the terms of the teachers' scheme. These amounted to £528k (2021/22 £528k) and are fully accrued in the pensions liability described in the figures that follow in Note 49. The Council is not liable to the scheme for any other entities obligation under the plan.

NHS Staff Pension Scheme

NHS Staff transferred to the Council over recent years have maintained their membership in the NHS Pension Scheme. The Scheme provides these staff with specified benefits upon their retirement and the Council contributes towards the costs by making contributions based on a percentage of members' pensionable salaries.

The scheme is an unfunded defined benefit scheme. However, the Council is not able to identify its share of the underlying financial position and performance of the Scheme with sufficient reliability for accounting purposes. For the purposes of this Statement of Accounts, it is therefore accounted for on the same basis as a defined contribution scheme.

In 2022/23, the Council paid £72k (2021/22 £102k) to the NHS Pension Scheme in respect of former NHS staff retirement benefits, representing 14.38% (2021/22 14.38%) of pensionable pay. There were no contributions remaining payable at the year end. The contributions due to be paid in the next financial year are estimated to be £61k. The Council is not liable to the scheme for any other entities obligation under the plan.

NOTES TO THE Page 140 HAL STATEMENTS

49. DEFINED BENEFIT PENSION SCHEMES

As part of the terms and conditions of employment of its officers, the Council makes contributions towards the cost of post-employment benefits. Although these benefits are not payable until the employees retire, the Council has a commitment to make the payments (for those benefits) and to disclose them at the time that employees earn their future entitlement.

The North Yorkshire Pension Fund, which is a Local Government Pension Scheme, is treated as a defined benefit scheme, since the Council's liabilities to its current and former employees can be identified within the fund, and the Council will be liable to meet these, irrespective of the future performance of the fund. This is a funded scheme, meaning that the Council and employees pay contributions into a fund, calculated at a level intended to balance the pension liabilities with investment assets. The information below relates to the cost of pension arrangements borne by this Council and included in the revenue accounts.

The principal risks to the Council of the scheme are the longevity assumptions, statutory changes to the scheme, structural changes to the scheme (i.e large-scale withdrawals from the scheme), changes to inflation, bond yields and the performance of the equity investments held by the scheme. These are mitigated to a certain extent by the statutory requirements to charge to the General Fund and the Housing Revenue Account the amounts as required by statute in the accounting policies note.

Discretionary post-retirement benefits on early retirement are an unfunded defined benefit arrangement, under which liabilities are recognised when awards are made. There are no plan assets built up to meet these pension liabilities.

NOTES TO THE MAPage 141 STATEMENTS

Transactions relating to post-employment benefits

We recognise the costs of retirement benefits in the reported cost of services when they are earned by employees, rather than when the benefits are eventually paid as pensions. However, the charge we are required to make against council tax is based on the cash payable in the year, so the real cost of retirement benefits is reversed out via the Movement in Reserves Statement. The following transactions have been made in the Comprehensive Income and Expenditure Statement and the General Fund Balance via the Movement in Reserves Statement during the year:

	LGPS £000's	Teachers £000's	2022/23 Total £000's	£000's	LGPS £000's	Teachers £000's	2021/22 Total £000's	£000's
Comprehensive Income and Expenditure Statement								
Cost of Services								
Current service cost	34,814		34,814		35,873		35,873	
Past service cost	188		188		227		227	
Administration expenses (Gain) / Loss from settlements and curtailments	489		489		375		375	
	35,491	-		35,491	36,475	-		36,475
Financing and Investment Income and Expenditure								
Interest cost	25,039	264	25,303		20,459	220	20,679	
Expected return on assets in the scheme	(22,967)		(22,967)		(17,520)		(17,520)	
Net Interest expense	2,072	264		2,336	2,939	220		3,159
Total Post Employment Benefit Charged to the Surplus or Deficit on the Provision of Services	37,563	264		37,827	39,414	220		39,634
Other Post Employment Benefit Charged to Comprehensive I&E statement								
Remeasurement of the net defined benefit liability comprising: Return on plan assets (excluding the amount included in the net	105,058			105,058	(3,400)			(3,400)
interest expense) Actuarial (gains) and losses arising on changes in demographic assumptions	51	391		442	350	(118)		232
Actuarial (gains) and losses arising on changes in financial assumptions	(364,749)	(2,281)		(367,030)	(64,161)	(327)		(64,488)
Experience (gains) and losses	82,061	891		82,952	(22,490)	41		(22,449)
Actuarial gains and losses Total post-employment benefits								
charged to the Comprehensive Income and Expenditure Statement	(177,579)	(999)		(178,578)	(89,701)	(404)		(90,105)
Movement in Reserves statement Reversal of net charges made to the Surplus or Deficit for the Provision of Services for post employment benefits in accordance with the Code	(37,563)	(264)		(37,827)	(39,414)	(220)		(39,634)
Actual amount charged against the General Fund Balance for pensions in the year: Employers' contributions payable to scheme	12,750	528		13,278	13,183	528		13,711

NOTES TO THE Page 142 IAL STATEMENTS

Pensions Assets and Liabilities Recognised in the Balance Sheet

	2022/23	2021/22
Present Value of Liabilities	£000's	£000's
Local Government Pension Scheme Unfunded Teachers Pensions	695,807 8,769	936,207 10,032
Fair Value of Assets		
Local Government Pension Scheme	(765,494)	(853,128)
(Surplus)/Deficit in the Scheme		
Local Government Pension Scheme	(69,687)	83,079
Unfunded Teachers Pensions	8,769	10,032
Net (asset)/liability arising from defined benefit obligation	(60,918)	93,111

Reconciliation of the movements in the fair value of the scheme assets

	As at 31-	Mar-23	As at 31-	-Mar-22	
	Local		Local		
	Government	Unfunded	Government	Unfunded	
	Pension	Teachers	Pension	Teachers	
	Scheme	Scheme	Scheme	Scheme	
	£000's	£000's	£000's	£000's	
Opening fair value of scheme assets	(853,128)		(835,949)		
Interest income	(22,967)		(17,520)		
Remeasurement (gain) / loss	105,058		(3,400)		
Net increase in assets from disposals	-		-		
Employer contributions	(12,750)	(528)	(13,183)	(528)	
Contributions by scheme participants	(5,352)		(4,891)		
Benefits/transfers paid	23,645	528	21,815	528	
Closing fair value of scheme assets	(765,494)	-	(853,128)	-	

NOTES TO THE MAPage 143 STATEMENTS

Reconciliation of present value of the scheme liabilities (defined benefit obligations)

	As at 31-	Mar-23	As at 31-	Mar-22
	Local		Local	
	Government	Unfunded	Government	Unfunded
	Pension	Teachers	Pension	Teachers
	Scheme	Scheme	Scheme	Scheme
	£000's	£000's	£000's	£000's
Opening balance at 1 April	936,207	10,032	982,498	10,744
Current service cost	35,303	-	36,248	-
Interest cost	25,039	264	20,459	220
Contributions by scheme participants	5,352	-	4,891	-
Remeasurement (gains)/losses: Actuarial (gains) and losses arising on changes in demographic assumptions	51	391	350	(118)
Actuarial (gains) and losses arising on changes in financial assumptions	(364,749)	(2,281)	(64,161)	(327)
Experience (gains) and losses net increases in liabilities from disposals	82,061	891	(22,490)	41
Benefits/transfers paid	(23,645)	(528)	(21,815)	(528)
Past service costs	188	-	227	-
Curtailments				
Settlements		-	-	
Closing balance at 31 March	695,807	8,769	936,207	10,032

The liabilities show the underlying commitments that the Council has to pay, namely retirement benefits in the long-term. The total defined benefit asset of £60.918m (2021/22 liability £93.111m) has a substantial impact on the net worth of the Council as recorded in the Balance Sheet.

Statutory arrangements for funding pension obligations means that the financial position of the Council remains healthy and the current funding position allows the Council to use its surplus to support the payment of future pension contributions to the Fund at a rate below the primary contribution rate in order to reduce the Council's surplus in the scheme.

Basis for estimating assets and liabilities

In calculating the Council's assets and liabilities Aon Hewitt Ltd, an independent firm of actuaries, make a number of assumptions about events and circumstances in the future. This means that the calculations are subject to uncertainties within a range of possible values. The liabilities have been assessed using the projected unit method, an estimate of the pensions that will be payable in future years dependent on assumptions about mortality rates, salary levels, etc.

NOTES TO THE Page 144 HAL STATEMENTS

The principal assumptions used by the actuary have been:

	As at	As at
	31-Mar-23	31-Mar-22
Life expectancy		
Of a male future pensioner aged 65 in 20 years time	23.5	23.4
Of a female future pensioner aged 65 in 20 years time	26.0	26.0
Of a male current pensioner aged 65	22.6	22.5
Of a female current pensioner aged 65	25.0	24.9

The following shows the inflation factors used:

	As at 31-Mar-23	As at 31-Mar-23	As at 31-Mar-22	As at 31-Mar-22
	% pa	% pa	% pa	% pa
	LGPS	UTS	LGPS	UTS
Rate of Inflation	2.70	2.70	3.00	3.00
Rate of increase in salaries	3.95	N/A	4.25	N/A
Rate of increase in pensions	2.70	2.70	3.00	3.00
Discount rate	4.70	4.70	2.70	2.70

The estimation of the defined benefit obligation is sensitive to the actuarial assumptions set out in the tables above. The sensitivity analyses below have been determined based on reasonably possible changes of the assumptions occurring at the end of the reporting period and assumes for each change that the assumption analysed changes while all other assumptions remain constant. The assumptions in longevity, for example, assume that life expectancy increases or decreases for men and women. In practice this is unlikely to occur and changes in some of the assumptions may be interrelated. The estimations in the sensitivity analysis have followed the accounting policies for the scheme, ie on an actuarial basis using the projected unit credit method. The method and types of assumptions used in preparing the sensitivity analysis below did not change from those used in the previous period.

Impact on the Defined Benefit Obligation in the Scheme

	Increase in assumption	Decrease in assumption
	£'000	£'000
Longevity (increase in 1 year)	18,058	
Rate of inflation (increase by 0.1%)	11,113	
Rate of increase in salaries (increase by 0.1%)	695	
Rate of increase in pensions (increase by 0.1%)	11,113	
Rate for discounting scheme liabilities (increase by 0.1%)		(11,807)

NOTES TO THE MAPage 145 STATEMENTS

Impact on the Council's Cash Flows

The total employer contributions expected to be made to the Local Government Pension Scheme by the Council in the year to 31 March 2024 is £12,190k. The weighted average duration of the defined benefit obligation for scheme members is 16.7 years (21 years in 2021/22).

The Unfunded Teacher's Pension Scheme has no assets to cover its liabilities. The Local Government Pension Scheme's assets comprised:

	As at		As at	•
	31-Mar-2	31-Mar-23		-22
	%	£m	%	£m
Equities	52.1%	398.8	55.7%	475.2
Property	6.4%	49.0	7.4%	63.1
Government Bonds	11.0%	84.2	16.8%	143.3
Corporate Bonds	7.2%	55.1	7.7%	65.7
Multi Asset Credit	5.3%	40.6	0.0%	0.0
Cash	1.4%	10.7	1.1%	9.4
Other	16.6%	127.1	11.3%	96.4
Total	100.0%	765.5	100.0%	853.1

Details on the nature and risks of the pension fund's assets and investment policies can be found in the North Yorkshire Pension Fund Annual Report and Accounts, which are available on the website of the North Yorkshire Pension Fund as well as in the pension fund disclosures within the North Yorkshire County Council Statement of Accounts, which are available on the website of the administering authority.

50. CONTINGENT LIABILITIES

No contingent liabilities have been identified.

51. CONTINGENT ASSETS

No contingent assets have been identified.

52. NATURE AND EXTENT OF RISKS ARISING FROM FINANCIAL INSTRUMENTS

Nature and Extent of Risks Arising from Financial Instruments

The Authority's activities expose it to a variety of financial risks:

- Credit risk the possibility that other parties might fail to pay amounts due to the Council;
- **Liquidity risk** the possibility that the Council might not have funds available to meet its commitments to make payments;
- Re-financing risk the possibility that the Council might be requiring to renew a financial instrument on maturity at disadvantageous interest rates or terms.

NOTES TO THE Page 146 HAL STATEMENTS

• Market risk - the possibility that financial loss might arise for the Council as a result of changes in such measures as interest rates or stock market movements.

Overall procedures for managing risk

The Council's overall risk management programme focuses on the unpredictability of financial markets, and seeks to minimise potential adverse effects on the resources available to fund services.

The procedures for risk management are set out through a legal framework in the Local Government Act 2003 and associated regulations. These require the Council to comply with the CIPFA Prudential Code, the CIPFA Code of Practice on Treasury Management in the Public Services and Investment Guidance issued through the Act. Overall, these procedures require the Council to manage risk in the following ways:

- by formally adopting the requirements of the CIPFA Treasury Management Code of Practice;
- by the adoption of a Treasury Policy Statement and treasury management clauses within its financial regulations/standing orders/constitution;
- by approving annually in advance prudential and treasury indicators for the following 3 years limiting:
 - The Council's overall borrowing;
 - Its maximum and minimum exposures to the maturity structure of its debt;
 - Its maximum annual exposures to investments maturing beyond a year.
- by approving an investment strategy for the forthcoming year setting out its criteria for both investing and selecting investment counterparties in compliance with the Government Guidance.

These are required to be reported and approved at or before the annual Budget Council or before the start of the year to which they relate. These items are reported in the annual treasury management strategy which outlines the detailed approach to managing risk in relation to the Council's financial instrument exposure. Actual performance is reported after each year, and through a mid year update.

The annual treasury management strategy which incorporates the prudential indicators was approved by Full Council on 17th February 2022 after recommendation by Executive on 7th February 2022 and is available on the Council website

https://democracy.york.gov.uk/ieListDocuments.aspx?Cld=733&Mld=12800 and https://democracy.york.gov.uk/ieListDocuments.aspx?Cld=331&Mld=12807

The key issues within the strategy were:

- The Authorised Limit for 2022/23 was set at £555.000m (prudential indicator 5A).
- The Operational Boundary for 2022/23 was set at £525.000m (prudential indicator 5B).
- The maximum and minimum exposures to the maturity structure of debt which are contained within prudential indicator 6. The maturity structure of debt table is contained within this note under the 'Refinancing and Maturity Risk' section.
- The setting out of borrowing and investment policies to manage risk.

Risk management is carried out by a central treasury team, under policies approved by the Council in the annual Treasury Management Strategy Statement.

Credit Risk

Credit risk arises from deposits with banks and financial institutions, as well as credit exposures to the authority's customers.

NOTES TO THE MAPage 147 STATEMENTS

Investments

This risk is minimised through the Annual Investment Strategy set out in the annual Treasury Management Strategy Statement, which is available on the authority's website https://democracy.york.gov.uk/documents/s156106/Trsy%20Mgt%20Strategy%2022-23%20v1.pdf

The Annual Investment Strategy details the principles and approach to investments in line with the principals of Security, Liquidity and Yield. Deposits are not made with financial institutions unless they meet identified minimum credit criteria in accordance with the Fitch, Moody's and Standard & Poor's credit ratings services. The Annual Investment Strategy also considers maximum amounts and time limits with a financial institution located in each investment instrument category.

The Council uses the creditworthiness service provided by Link Asset Services. This service uses a sophisticated modelling approach with credit ratings from all three rating agencies - Fitch, Moody's and Standard and Poor's, forming the core element. However, it does not rely solely on the current credit ratings of counterparties but also uses the following as overlays:

- credit watches and credit outlooks from credit rating agencies
- CDS spreads to give early warning of likely changes in credit ratings
- · sovereign ratings to select counterparties from only the most creditworthy countries

The full Investment Strategy for 2022/23 was approved by Full Council on 17th February 2022 after recommendation by Executive on 7th February 2022 and is available on the Council website https://democracy.york.gov.uk/ieListDocuments.aspx?Cld=733&MId=12800 and https://democracy.york.gov.uk/ieListDocuments.aspx?Cld=331&MId=12807

No breaches of the Council's counterparty criteria occurred during the reporting period and the Council does not expect any losses from non-performance by any of its counterparties in relation to deposits.

The Councils Treasury Investments are shown below:

	Balance at	Balance at
	31-Mar-23	31-Mar-22
	£000	£000
Fixed Term Investments	200	-
Notice Accounts	51	51
Money Market Funds	10,182	36,112
Total	10,433	36,163

The Council's maximum exposure to credit risk in relation to its investments in banks, building societies and Money Market Funds of £10.433m (£36.163m in 2021/22) is not assessed collectively as the risk of any institution failing to make interest payments or repay the principal sum will be specific to each individual institution. Recent experience has shown that it is rare for such entities to be unable to meet their commitments. A risk of irrecoverability applies to all of the Council's deposits, but there was no evidence at 31 March 2023 that this was likely to crystallise.

There were no circumstances known as at 31 March 2023 that would require impairment on any investments.

NOTES TO THE Page 148 HAL STATEMENTS

Long-term debtors

The Council has Long-term debtors of £4.210m (£4.913m in 2021/22) and further details can be found in Note 20.

When assessing impairment and Expected Credit Loss for long-term debtor loans an assessment is made separately as the risk is specific to each individual debtor. This includes, where applicable to the financial instrument, looking at the loan agreements and the individual debtor records as well as taking into account current known facts and circumstances regarding the individual debt.

There was no evidence at 31 March 2023 that indicated any loans to third parties or long-term debtors were credit impaired and Expected Credit Loss was deemed to be low, therefore no Expected Credit Loss was made.

Short-term debtors

Trade receivables form part of the Council's Short-term debtors. The Council does not generally allow credit for its invoiced trade receivables, such that £9.677m of the £34.327m Short term trade receivables debtors balance is past its due date for payment in 2022/23 (£10.182m of the £33.225m in 2021/22). A balance is past its due date if it is over 28 days old. The past due date amounts can be analysed by age as follows:

	Balance at	Balance at
	31-Mar-23	31-Mar-22
	£000's	£000's
Less than 3 months	2,960	2,925
3 to 6 months	1,216	966
6 months to 1 year	1,542	2,033
More than 1 year	3,959	4,258
Total	9,677	10,182

The Council makes an annual impairment allowance and at 31 March 2023 the Councils total impairment was £10.435m (£9.669m at 31 March 2022) for all Short-term debtors, of which £4.016m (£3.856m at 31 March 2022) related to trade receivables.

When assessing impairment and Expected Credit Loss, debtors are assessed collectively rather than individually using the simplified approach allowable under IFRS 9 for short-term receivables.

Further details on Short-term debtors can be found at Note 19 and in the table below showing exposure to credit risk.

Bad debts are written off in line with the Councils bad debt policy as outlined in its Financial Regulations within the Constitution. During the year, the authority wrote off financial assets with a contractual amount outstanding of £0.312m (£0.757m in 2021/22).

NOTES TO THE MAPage 149 STATEMENTS

Amounts Arising from Expected Credit Losses and Credit Risk Exposure

The authority has the following exposure to credit risk at 31 March 2023:

Financial Instrument Type	Credit Rating	Gross Carrying Amount	Gross Carrying Amount	Total Expected Credit Loss	Total Expected Credit Loss	Change in Expected Credit Loss from previous year
		31-Mar-23	31-Mar-22	31-Mar- 23	31-Mar-22	,
		£000	£000	£000	£000	£000
Investments	AAA to A+	10,433	36,163	-	-	-
Loans to third parties	Not Rated	1,067	1,674	-	-	-
Finance lease receivables	Not Rated	165	172	-	-	-
PFI	Not Rated	2,978	3,068	_	-	-
Short term debtors - trade receivables	Not Rated	34.327	33,225	(4,016)	(3,856)	(160)

Note 1 – As per the CIPFA code, equity instruments designated into the category of Fair Value through Other Comprehensive Income are not within the scope of impairment. Further details on equity instruments can be found in Note 16.

Note 2 – Short-term debtors in the above table includes trade receivables and any impairment allowance against these. It excludes prepayments and other receivable amounts and any impairment allowance against these. Further details on Short-term debtors can be found in Note 19.

Liquidity risk

The Council manages its liquidity position through the risk management procedures above (the setting and approval of prudential indicators and the approval of the treasury and investment strategy reports), as well as through a comprehensive cash flow management system, as required by the CIPFA Code of Practice. This seeks to ensure that cash is available when needed.

The Council has ready access to borrowings from the money markets to cover any day to day cash flow need and the PWLB and money markets for access to longer term funds. There is therefore no significant risk that it will be unable to raise finance to meet its commitments under financial instruments.

The maturity analysis of financial liabilities is as follows:

Council loans outstanding

	Balance at	Balance at
	31 March	31 March
	2023	2022
	£000	£000
Interest Due within one year	(1,869)	(1,875)
Maturing within one year	(4,315)	(4,700)
Maturing in 1 - 2 years	(15,300)	(4,315)
Maturing in 2 - 5 years	(45,950)	(44,750)
Maturing in 5 - 10 years	(70,700)	(82,200)
Maturing in more than 10 years	(165,000)	(170,000)
Carrying Value Adjustment	512	571
Total	(302,622)	(307,269)

NOTES TO THE Page 150 HAL STATEMENTS

Note 3 – The Councils LOBO loan is shown at its maturity date not the next call date in the above table. The Councils WYCA loan is shown at its principal amount.

The table below shows the Council loans outstanding split by loan type / lender:

	Interest Rates Payable	Balance at 31 March 2023 £000	Balance at 31 March 2022 £000
	1.50% to		
Public Works Loan Board (PWLB)	4.75%	(293,915)	(298,615)
PWLB (Carrying Value Adjustment)		512	571
Dexia Bank LOBO	3.88%	(5,000)	(5,000)
WYCA	0.00%	(2,350)	(2,350)
Interest Owed on Long Term Debt at 31st March		(1,869)	(1,875)
Total		(302,622)	(307,269)

All trade payables of £35.426m (£31.939m in 2021/22) are due to be paid in less than one year and are not shown in the table above. Further details for short term creditors can be found in Note 23.

Refinancing and Maturity Risk

The Council maintains a significant debt and investment portfolio. Whilst the cash flow procedures above are considered against the refinancing risk procedures, longer-term risk to the Council relates to managing the exposure to replacing financial instruments as they mature. This risk relates to both the maturing of longer term financial liabilities and longer term financial assets.

The approved treasury indicator limits for the maturity structure of debt and the limits placed on investments placed for greater than one year in duration are the key parameters used to address this risk. The Council approved treasury and investment strategies address the main risks and the central treasury team address the operational risks within the approved parameters. This includes:

- monitoring the maturity profile of financial liabilities and amending the profile through either new borrowing or the rescheduling of the existing debt; and
- monitoring the maturity profile of investments to ensure sufficient liquidity is available for the Council's day to day cash flow needs, and the spread of longer term investments provide stability of maturities and returns in relation to the longer term cash flow needs.

The maturity analysis of financial liabilities is as follows, with the maximum and minimum limits for fixed interest rates maturing in each period (Prudential Indicator 6) as approved in the Treasury Management Strategy approved by Full Council on 17th February 2022 after recommendation by Executive on 7th February 2022 and is available on the Council website

https://democracy.york.gov.uk/ieListDocuments.aspx?Cld=733&Mld=12800 and https://democracy.york.gov.uk/ieListDocuments.aspx?Cld=331&Mld=12807

NOTES TO THE MAPage 151 STATEMENTS

	Approved Minimum Limits at	Approved Maximum Limits at	Authority Actual at	Authority Actual at	Authority Actual at	Authority Actual at
	31-Mar-23	31-Mar-23	31-Mar-23	31-Mar-23	31-Mar-22	31-Mar-22
	%	%	£000's	£000's	£000's	£000's
Less than 1 year	0	30	(4,315)	1.43%	(4,700)	1.54%
Between 1 and 2 years	0	30	(15,300)	5.08%	(4,315)	1.41%
Between 2 and 5 years	0	40	(45,950)	15.25%	(44,750)	14.63%
Between 5 and 10 years	0	40	(70,700)	23.47%	(82,200)	26.87%
More than 10 years	30	90	(165,000)	54.77%	(170,000)	55.56%
Total			(301,265)	100.00%	(305,965)	100.00%

Note 4 – This table shows the principal loan amount outstanding excluding interest. The Councils LOBO loan is shown at its maturity date not the next call date in the above table. The Councils WYCA loan is shown at its principal amount.

Market Risk

Interest Rate Risk

The Council is exposed to interest rate movements on its borrowings and investments. Movements in interest rates have a complex impact on the Council, depending on how variable and fixed interest rates move across differing financial instrument periods. For instance, a rise in variable and fixed interest rate would have the following effects:

- Borrowings at variable rates the interest expense charged to the Comprehensive Income and Expenditure Statement will rise;
- Borrowings at fixed rates the fair value of the borrowing will fall (no impact on revenue balances);
- Investments at variable rates the interest income credited to the Comprehensive Income and Expenditure Statement will rise;
- Investments at fixed rates the fair value of the assets will fall (no impact on revenue balances).

Borrowings are not carried at fair value on the balance sheet, so nominal gains and losses on fixed rate borrowings would not impact on the Surplus or Deficit on the Provision of Services or Other Comprehensive Income and Expenditure. However, changes in interest payable and receivable on variable rate borrowings and investments will be posted to the Surplus or Deficit on the Provision of Services and affect the General Fund Balance, Movements in the fair value of fixed rate investments that have a quoted market price will be reflected in the Other Comprehensive Income and Expenditure Statement.

The Council has a number of strategies for managing interest rate risk. The Annual Treasury Management Strategy draws together Council's prudential and treasury indicators and its expected treasury operations, including an expectation of interest rate movements. The central treasury team will monitor market and forecast interest rates within the year to adjust exposures appropriately. For instance during periods of falling interest rates, and where economic circumstances make it favourable, fixed rate investments may be considered for longer periods to secure better long term returns, similarly the drawing of longer term fixed rate borrowing would be postponed.

NOTES TO THE Page 152 IAL STATEMENTS

According to this assessment strategy, at 31 March 2023, if interest rates had been 1% higher (with all other variables held constant) the financial effect would be:

	Balance at	Balance at
	31-Mar-23	31-Mar-22
	£000's	£000's
Increase in interest payable on variable rate investments borrowings	-	-
Increase in interest receivable on variable rate investments	(104)	(362)
Impact on Surplus or Deficit on the Provision of Services	(104)	(362)
Decrease in fair value of fixed rate investment assets	-	-
Impact on Other Comprehensive Income and Expenditure	-	-
Decrease in fair value of fixed rate borrowing liabilities (no impact on Surplus or Deficit on Provision of Services or Other Comprehensive		
Income and Expenditure)	35,787	(53,562)

The approximate impact of a 1% fall in interest rates would be as above but with the movements being reversed.

Price risk

The Council, excluding the pension fund, does not generally invest in equity shares or marketable bonds. However, it does have shareholdings to the value of £5.080m (£4.596m in 2021/22) in a number of equity investments detailed further in Note 16 to the Statement of Accounts. Whilst these holding are generally illiquid, the Council is exposed to gains or losses arising from movements in the value of the shares.

These shareholdings have arisen due to specific service or strategic objectives; the Council is not in a position to limit its exposure to price movements by diversifying its portfolio. In line with the Councils accounting policy for these types of investments the shares have all been designated as Fair Value through Other Comprehensive Income, meaning that all movements in price will impact on gains and losses recognised in the Financial Instrument Revaluation Reserve. A general shift of 5% in the general price of shares (positive or negative) would thus have resulted in a £0.254m (£0.230m in 2021/22) gain or loss being recognised in the Financial Instrument Revaluation Reserve.

Foreign Exchange Risk

The Council has no financial assets or liabilities denominated in foreign currencies. It therefore has no exposure to loss arising from movements in exchange rates.


NOTES TO THE MAIN FINANCIAL STATEMENTS

53. EXPENDITURE AND FUNDING ANALYSIS (EFA)

2021/22					2022/23	
Net Expenditure Chargeable to the General Fund and HRA Balances	Adjustments between the Funding and Accounting Basis	Net Expenditure in the Comprehensive Income and Expenditure Statement		Net Expenditure Chargeable to the General Fund and HRA Balances	Adjustments between the Funding and Accounting Basis	Net Expenditure in the Comprehensive Income and Expenditure Statement
£000	£000	£000		£000	£000	£000
(3,037)	2,697	(340)	Public Health	(417)	1,153	736
10,847	(15,509)	(4,662)	Housing Revenue Account Adult Social Care and	12,610	(14,750)	(2,140)
63,511	4,776	68,287	Integration	65,489	5,886	71,375
24,558	2,137	26,695	Children and Education	27,468	5,881	33,349
24,431	13,559	37,990	Place	25,911	19,532	45,443
74,736	(911)	73,825	Corporate Services and Governance Customer and	43,701	242	43,943
19,483	7,730	27,213		22,261	8,328	30,589
214,529	14,479	229,008	Net Cost of Services	197,023	26,272	223,295
(216,238)	(11,120)	(227,358)	Other Income and Expenditure	(196,626)	19,236	(177,390)
(1,709)	3,359	1,650	Surplus or Deficit	397	45,508	45,905
(39,990)			Opening General Fund and HRA Balance	(41,699)		
(1,709)			Surplus or Deficit	397		
(41,699)			Closing General Fund and HRA Balance at 31 March 2023	(41,302)		

The objective of the EFA is to demonstrate to council tax payers how the funding available to the authority (i.e. government grants, rents, council tax and business rates) for the year has been used in providing services in comparison with those resources consumed or earned by authorities in accordance with generally accepted accounting practices.

The Expenditure and Funding Analysis also shows how this expenditure is allocated for decision making purposes between the Authority's Services. Income and expenditure accounted for under generally accepted accounting practices is presented more fully in the Comprehensive Income and Expenditure Statement.



NOTES TO THE MAIN FINANCIAL STATEMENTS

The adjustments between the funding and accounting basis can be further analysed between:

- Adjustments for Capital purposes
- The net change in relation to Pensions adjustments
- Other differences

Adjustments for Capital Purposes - this column adds in depreciation and impairment and revaluation gains and losses in the services line, and for:

- Other Operating Expenditure adjusts for capital disposal with a transfer of income on disposal of assets and the amounts written off for those assets;
- Taxation and non-specific grant income and expenditure capital grants are adjusted for income not chargeable under generally accepted accounting practices. Revenue grants are adjusted from those receivable in the year to those receivable without conditions or for which conditions were satisfied throughout the year. The Taxation and non-specific grant income and expenditure line is credited with capital grants receivable in the year without conditions or for which conditions were satisfied in the year.

Net Change for Pension Adjustments – net change for the removal of pension contributions and the addition of IAS 19 Employee Benefit pension related expenditure and income:

- For Services this represents the removal of the employer pension contributions made by the Authority as allowed by statute and the replacement with current service costs and past service costs; and
- For Financing and Investment Income & Expenditure the net interest on the defined benefit liability is charged to the CIES.

Other differences - between amounts debited/credited to the CIES and amounts payable/receivable to be recognised under statue and include:

- For services this includes adjustments made from accruing compensated absences earned but not taken in the year;
- For Financing and Investment Income & Expenditure the adjustments relate to the timing differences for premiums and discounts; and
- The charge under Taxation and no-specific grant income and expenditure represents the difference between what is chargeable under statutory regulations for Council Tax and NDR that was projected to be received at the start of the year and the income recognised under generally accepted accounting practices in the Code. This is a timing difference as any difference will be brought forward in future Surpluses or Deficits on the Collection Fund.



NOTES TO THE MAIN FINANCIAL STATEMENTS

• Financing and Investment Income & Expenditure – the statutory charges for capital i.e. Minimum Revenue Provision and other revenue contributions are deducted from other income and expenditure as these are not chargeable under generally accepted accounting practices; and

2021/22 2022/23

Adjustments for Capital Purposes £000	Net change for the Pensions Adjustments £000	Other Differences £000	Total Adjustments £000	Adjustments from General Fund to arrive at the Comprehensive Income and Expenditure Statement amounts	Adjustments for Capital Purposes £000	Net change for the Pensions Adjustments £000	Other Differences £000	Total Adjustments £000
4	843	1,850	2,697	Public Health Housing Revenue	6	814	333	1,153
9,278	1,043	(25,830)	(15,509)	Account Adult Social Care and	11,580	944	(27,274)	(14,750)
2,082	2,676	18	4,776	Integration	956	2,532	2,398	5,886
1,778	4,650	(4,291)	2,137	Children and Education	4,002	4,308	(2,429)	5,881
11,232	6,113	(3,786)	13,559	Place Corporate Services and	17,135	6,005	(3,608)	19,532
13	4,290	(5,214)	(911)	Governance Customer and	149	4,286	(4,193)	242
3,710	3,149	871	7,730	Communities	3,507	3,324	1,497	8,328
28,097	22,764	(36,382)	14,479	Net Cost of Services Other Income and Expenditure from the Expenditure and Funding	37,335	22,213	(33,276)	26,272
(14,231)	3,159	(48)	(11,120)	Analysis	16,727	2,336	173	19,236
13,866	25,923	(36,430)	3,359	Difference between General Fund surplus or deficit and Comprehensive Income and Expenditure Statement Surplus or Deficit on the Provision	54,062	24,549	(33,103)	45,508
				of Services				

OTHER STATEMENTS

HOUSING REVENUE ACCOUNT

HOUSIPage 158 ACCOUNT

Income and Expenditure Statement:

	Note	2022/23 £000's	2021/22 £000's
Income			
Dwellings Rents	(3)	(32,669)	(31,517)
Non-dwelling rents		(436)	(429)
Charges for Services and Facilities		(2,607)	(2,323)
Contributions Towards Expenditure		(264)	(328)
Total Income		(35,976)	(34,597)
Expenditure			
Repairs and maintenance		9,016	7,976
Supervision and management		11,899	11,769
Rents, Rates, Taxes and Other Charges		707	500
Depreciation, impairment and revaluation losses of non-current		707	300
assets	(6)	11,580	9,278
Debt Management Costs	()	55	53
Movement in the allowance for bad debts	(4)	580	357
Total Expenditure	` '	33,837	29,933
Share of Corporate Costs HRA share of other amounts included in the Council's Net Cost of Services but not allocated to specific services		(1)	2
Net Cost of HRA Services		(2,140)	(4,662)
HRA share of operating income and expenditure included in the Comprehensive Income and Expenditure Statement:			
Payments to the Government Housing Capital Receipts pool		-	1,179
(Gain) or loss on sale of HRA non-current assets		(1,421)	(2,448)
Interest payable and similar charges		4,642	4,382
Interest and investment income		(1,183)	(27)
Pensions interest cost and expected return on pension assets	(5)	86	133
Capital grants and contributions receivable		(3,153)	(3,481)
(Surplus)/Deficit on Provision of Services		(3,169)	(4,924)

HOUSING FPage 159count

Movement on the HRA Statement

	2022/23		202	1/22
	£000's	£000's	£000's	£000's
Polones on the UDA at the and of the				
Balance on the HRA at the end of the previous year		(29,569)		(20 022)
previous year		(29,569)		(28,832)
(Surplus)/Deficit for the year on the HRA Income				
and Expenditure Statement	(3,169)		(4,924)	
F 1 1 1 1 1 1 1 1 1 1 1 1 1 1 1 1 1 1 1	(1, 11,		(, - ,	
Adjustments between accounting basis &				
funding basis under regulations				
			()	
Depreciation and impairment charges	(11,580)		(9,278)	
Capital grants applied in year	1,318		979	
Transfer to Capital Grants Reserve	1,814		2,503	
Non-current assets written off	(14,484)		(14,670)	
Capital Expenditure funded by the HRA Income from non-current asset sales	2,864		3,439	
	15,906		17,119	
Transfer from Capital Receipts Reserve Depreciation costs met by MRR	(68) 10,386		(1,279) 8,906	
Retirement benefits	1,439		1,620	
Pension payments	(2,469)		(2,796)	
i ension payments	(2,403)		(2,730)	
Net Increase/Decrease before Transfers to or				
from reserves	1,957		1,619	_
			,	
Transfers to/(from) reserves	(1,815)		(2,356)	
(Increase)/Decrease in Year on the HRA		142		(737)
		_		(/
Balance on the HRA at the end of the current				
year		(29,427)		(29,569)

HOUSINPage 160 ACCOUNT

1. SIGNIFICANCE OF THE STATUTORY HOUSING REVENUE ACCOUNT

The HRA Income and Expenditure Account shows the economic cost in the year of providing housing services in accordance with generally accepted accounting practices, rather than the amount to be funded from rents and government grants. Councils charge rents to cover expenditure in accordance with regulations; this may be different from the accounting cost. The increase or decrease in the year, on the basis on which rents are raised, is shown in the Movement on the Housing Revenue Account Reserve.

The surplus or deficit on the HRA Income and Expenditure Account is the best measure of the Council's operating financial performance for the year for HRA services. However, the statutory surplus or deficit on the Statutory HRA is also an important amount since it indicates whether the Council added to or drew from the brought forward balance on its Statutory HRA Reserve during the year. This in turn, affects the amount of the balance on the HRA that the Council can take into account when determining its spending plans on HRA services for the following year.

There is a surplus of £3.169m (2021/22 surplus of £4.924m) on the Housing Revenue Account Income and Expenditure Account, this reduces to a deficit of £0.142m (2021/22 surplus of £0.737m) for the year on the Statutory Housing Revenue Account.

2. LEGISLATIVE BACKGROUND

The Housing Revenue Account (HRA) shows the major elements of housing revenue expenditure to reflect the Council's activities as landlord: maintenance, administration and capital financing costs, and how these are met by rents and other income. There is also a statutory requirement to show revenue financing of any HRA capital expenditure within the account.

The Local Government and Housing Account 1989 sets out the framework for ring-fencing the HRA, thereby preventing rents being subsidised from the general income of the Council and vice versa.

3. GROSS RENTS

Gross rental income is the total amount due for the year before the allowance for voids of £1,030k (2021/22 £1,027k) which represents 3.06% (2021/22 3.16%) of the gross rental income including charges for services. The average weekly rent for 2022/23 was £84.07 compared to £80.80 in 2021/22.

Assistance with rents is available under the Housing Benefits Scheme for those on low incomes. The cost of rebates granted is met by the Council's General Fund not by the HRA

	2022/23	2021/22
	£000's	£000's
Rents due from Tenants	(24,360)	(22,950)
Rents remitted by Rent Rebates through the Housing Benefit System	(9,339)	(9,594)
Total Gross Rental Income	(33,699)	(32,544)
Less void loss	1,030	1,027
Net Dwelling Rental Income	(32,669)	(31,517)

HOUSING Page 161:OUNT

The Council was responsible for managing 7,565 dwellings at 31 March 2023. In addition a further 245 properties were managed on behalf of a Housing Association and 50 properties on behalf of private landlords through the social lettings agency, Yorhome, although these properties are not part of the HRA stock.

The HRA dwelling stock was made up as follows:

	2022/	/23	2021/22
Houses	3,4	62	3,490
Bungalows	4	90	490
Flats, Bedsits & Maisonettes	3,4	57	3,469
Hostel Places		63	63
Shared Ownership*		93	76
	7.5	65	7.588

^{*}This is the total number of properties in which the Council holds an equity share - the retained proportion of each property will vary.

The changes in the HRA dwelling stock within the year can be summarised as follows:

	2022/23	2021/22
Stock at 31st March	7,588	7,583
Dwelling Sales	(52)	(74)
Shared Ownership Freehold sales	(3)	(1)
Additions to Council dwelling stock	10	55
Additions to Shared ownership stock	20	19
Temporary use of additional Hostel units	-	7
Re-categorised to HRA non-dwelling stock	2	(1)
	7,565	7,588

4. RENT ARREARS

The arrears as at 31 March for rent not paid to the Council are shown in the table below. During 2022/23 rent arrears as a proportion of gross rent income have increased from 5.50% of the amount due to 7.29%.

		2022/23	2021/22
		£000's	£000's
Arrears at 31 March	- Current tenants	2,105	1,475
	- Former tenants	350	315
Amounts Written Off during the Year		141	77
Increased/(Reduced) Provision during the Year		567	342
Provision for Bad and Doubtful Debts		1,725	1,300

The rent arrears as a proportion of gross rent income split between current and former tenants is shown in the following table:

HOUSPage 162 ACCOUNT

		2022/23	2021/22
		%	%
Dwelling rent arrears as a % of gross rent de	ebit		
	- Current tenants	6.25%	4.53%
	- Former tenants	1.04%	0.97%
		7.29%	5.50%

An Impairment Allowance is made for the expected credit loss that maybe incurred on rechargeable repairs. The arrears figures are as follow:

	2022/23	2021/22
	£000's	£000's
Arrears at 31 March	60	53
Amounts Written Off during the Year	18	(8)
Increased/(Reduced) Provision during the Year	13	15
Provision for Bad and Doubtful Debts	40	45

5. IAS19 TRANSACTIONS FOR THE HRA

The HRA share of pension adjustments is based on the proportion of employees charged to the HRA. The IAS19 transactions included in the HRA are shown in the following table:

	2022/23		202	1/22
	£000's	£000's	£000's	£000's
Income and Expenditure Account Entries				
Net Cost of HRA Services				
Current service cost	1,439		1,620	
Past service cost	7		9	
Administration Expenses	20		17	
Curtailment Cost	-		-	
		1,466		1,646
Financing and Investment Income and Expenditure				
Interest cost	1,035		924	
Expected return on assets in the scheme	(949)		(791)	
		86		133
\				
Net Charge to the Income and Expenditure Account		1,552		1,779
Statement of Movement on the Housing Revenue Account Balance Entries				
Reversal of net charges made for retirement benefits				
Contribution to/(from) Pensions Reserve		(1,552)		(2,382)
Actual amount charged to the Housing Revenue Account				
for Pensions in the year		522		603
				50

HOUSING Page 163:OUNT

6. CONTRIBUTION TO/(FROM) MAJOR REPAIRS RESERVE (MRR)

Councils are required by an amendment to the Accounts and Audit Regulations 1996, to establish and maintain an MRR. The main credit to the reserve is an amount equivalent to the total depreciation charges for all HRA assets.

Councils are also able to charge capital expenditure directly to the reserve. The following table shows the depreciation charged during the year:

	2022/23	2021/22
	£000's	£000's
Dwellings	9,471	8,058
Other Land and Buildings	874	813
Intangible assets	-	3
Plant, Vehicles & Equipment	40	34
Infrastructure	1	1
	10,386	8,909
Reversal of Revaluation loss/Impairment	1,029	369
	11,415	9,278

As well as the depreciation credit which must be transferred back to the HRA, councils can also charge capital expenditure directly to the MRR. The following table shows the movement in the year:

	2022/23	2021/22
	£000's	£000's
Balance at 1 April	(497)	(3,777)
Depreciation on HRA dwellings	(9,471)	(8,058)
Depreciation on other HRA assets	(915)	(847)
Capital expenditure on houses within the HRA charged to the reserve	9,377	12,185
Balance at 31 March	(1,506)	(497)

7. MOVEMENT OF PROPERTY, PLANT AND EQUIPMENT

The HRA owns land, houses and other property where the value is included in the Council's balance sheet. The Council dwellings are revalued annually on 1st April to comply with Housing Resource Accounting requirements, however this year a further desktop valuation was completed on 31st March 2023 due to the significant changes in the housing market during the year. The analysis of the movement on the HRA element of the tangible non-current assets is as follows:

HOUSPage 164 ACCOUNT

2022/23 Movement of Property, Plant and Equipment

			Vehicles,				Assets	Total
		Other	plant	Infra-	Commu-		under	Property,
	Council	land and	furniture &	structure	nity		Cons-	plant &
	dwellings	buildings	equipment	Assets	Assets	Surplus	truction	Equipment
	£000's	£000's	£000's	£000's	£000's	£000's	£000's	£000's
Cost or Valuation (GCA)								
At 1 April 2022	508,425	32,120	392	17	-	1,269	20,542	562,765
Additions	11,269	2,434	321	-	-	-	14,743	28,767
Acc Dep & Imp WO to GCA	(9,471)	(828)	-	-	-	-	-	(10,299)
Revaluation increases/(decreases) recognised in the Revaluation Reserve	85,319	4,043	-		_	740	-	90,102
Revaluation increases/(decreases) recognised in the Surplus/Deficit on the		(4.045)			440			(4 aaa)
Provision of Services	- (4.00.4)	(1,015)	-	-	(14)	-	-	(1,029)
Derecognition - Disposals	(4,334)	(1,896)	-		-	-	-	(6,230)
Assets reclassified (to)/from Held for Sale	-	(8,259)	-		-	_	-	(8,259)
Other movements in Cost or Valuation	2,393	9,798	-		130	_	(12,728)	(407)
At 31 March 2023	593,601	36,397	713	17	116	2,009	22,557	655,410
Accumulated Depreciation & Impairment								
At 1 April 2022	-	(50)	(84)	(8)	-	-	-	(142)
Depreciation Charge for 2022/23	(9,471)	(874)	(40)	(1)	-	-	-	(10,386)
Acc. Depreciation WO to GCA	9,471	828		_	_	_	_	10,299
Derecognition - Disposals	-	5	-	_	_	_	_	5
20.000giilloii Diopoodio								J
Other movements in Depreciation and Impairment			_		-	-	-	
At 31 March 2023	-	(91)	(124)	(9)	-	-	-	(224)
Net Book Value								
At 31 March 2023	593,601	36,306	589	8	116	2,009	22,557	655,186
At 31 March 2022	508,425	32,070	308	9	-	1,269	20,542	562,623

HOUSING Page 165:OUNT

2021/22 Movement of Property, Plant and Equipment

			Vehicles,				Assets	Total
		Other	plant	Infra-	Commu-		under	Property,
	Council	land and	furniture &	structure	nity		Cons-	plant &
	dwellings	buildings	equipment	Assets	Assets	Surplus	truction	Equipment
	£000's	£000's	£000's	£000's	£000's	£000's	£000's	£000's
Cost or Valuation (GCA)								
At 1 April 2021	484,542	31,891	289	42	-	456	27,145	544,365
Additions Acc Dep & Imp WO to	14,498	1,714	60	-	-	-	12,181	28,453
GCA	(15,942)	(792)	-	-	-	-	-	(16,734)
Revaluation increases/(decreases) recognised in the Revaluation Reserve	20,689	1,274	<u>-</u>			113	_	22,076
Revaluation increases/(decreases) recognised in the Surplus/Deficit on the	·							,
Provision of Services Derecognition -	(129)	(240)	-	-	-	-	-	(369)
Disposals	(5,037)	(897)		-	-	-	(8,736)	(14,670)
Assets reclassified (to)/from Held for Sale	-	-		-	-	-	-	-
Other movements in Cost or Valuation	9,804	(830)	43	(25)	-	700	(10,048)	(356)
At 31 March 2022	508,425	32,120	392	17		1,269	20,542	562,765
Accumulated Depreciation & Impairment	300,120	32,123				.,=00	=0,0:=	332,133
At 1 April 2021	(7,884)	(29)	(50)	(9)	-	-	-	(7,972)
Depreciation Charge for 2021/22 Acc. Depreciation WO	(8,058)	(813)	(34)	(1)	-	-	-	(8,906)
to GCA	15,942	792	-	-	-	-	-	16,734
Other movements in Depreciation and Impairment				2	_	_		2
At 31 March 2022	-	(50)	(84)	(8)				(142)
Net Book Value		(30)	(04)	(0)				(172)
At 31 March 2022	508,425	32,070	308	9	_	1,269	20,542	562,623
At 31 March 2021	476,658	31,862	239	33	-	456	27,145	536,393
	,	- '					,	

8. VACANT POSSESSION VALUE OF COUNCIL DWELLINGS

In accordance with the Department for Levelling Up, Housing and Communities guidance, council house valuations are reduced from an open market value by a regional adjustment factor in recognition of their status as social housing. The adjustment factor is 41%. The council recognises council dwellings at a value of £593.6m (2021/22 £508.43m) on the balance sheet. The vacant possession value of the council dwellings at 31st March 2023 was £1,420.426m (2021/22 £1,215.029m). The difference between vacant possession value and balance sheet value of dwellings shows the economic cost of providing council housing at less than market rents.

HOUSPage 166 ACCOUNT

9. SUMMARY OF CAPITAL EXPENDITURE AND FINANCING

The capital expenditure to be financed in 2022/23 is £28.502m (2021/22 £27.889m). The analysis of the expenditure and the sources of financing used are set out in the following table:

			2022/23				2021/22	
	Dwellings	Equipment	Intangibles	Total	Dwellings	Equipment	Intangibles	Total
	£000's	£000's	£000's	£000's	£000's	£000's	£000's	£000's
Total capital expenditure				-	28,594	1	184	28,779
Financing								
Capital Receipts Major Repairs	(14,903)			(14,903)	(11,002)			(11,002)
Reserve	(9,377)			(9,377)	(12,185)			(12,185)
Grants Revenue	(1,312)			(1,312)	(877)			(877)
Contributions	(2,865)			(2,865)	(3,032)		(407)	(3,439)
Other Contributions	(45)			(45)	(386)			(386)
	(28,502)	-	-	(28,502)	(27,482)	-	(407)	(27,889)

10. CAPITAL RECEIPTS

In accordance with Part 1 of the Local Government Act 2003 housing capital receipts are subject to capital pooling requirements. A proportion of dwelling receipts can be retained with the remainder paid to the Government. However, 100% of the value of land sales may be retained if it is to be used for affordable housing. The receipts received can be analysed as follows:

		2022/23			201/22	
	Council	Other		Council	Other	
	Dwellings	Properties	Total	Dwellings	Properties	Total
	£000's	£000's	£000's	£000's	£000's	£000's
Sales proceeds	(5,686)	(10,143)	(15,829)	(7,159)	(9,904)	(17,063)
less: administrative costs	68		68	96		96
Net proceeds	(5,618)	(10,143)	(15,761)	(7,063)	(9,904)	(16,967)
Right to buy discount repaid	(77)		(77)	(56)		(56)
Mortgage principal repaid	-		-			
	(5,695)	(10,143)	(15,838)	(7,119)	(9,904)	(17,023)
of which:						
Usable	(5,695)	(10,143)	(15,838)	(5,940)	(9,904)	(15,844)
Payable to Housing Pooled Capital Receipts			-	(1,179)		(1,179)
	(5,695)	(10,143)	(15,838)	(7,119)	(9,904)	(17,023)

HOUSING Page 167:OUNT

11. INVESTMENT PROPERTIES

There are no restrictions on the Council's ability to realise the value inherent in its investment property or on the Council's right to the remittance of income and the proceeds of disposal. The Council has no contractual obligations to purchase, construct or develop investment property or repairs, maintenance or enhancement.

The following table summarises the movement in the fair value of investment properties over the year:

	2022/23	2021/22
	£000's	£000's
Balance 1 April	71	71
Additions	-	-
Disposals	-	-
Net gain or loss on Fair Value	-	-
Transfers:		
- To / From Property, Plant & Equipment	-	
Balance 31 March	71	71

12. ASSETS HELD FOR SALE

	2022/23	2021/22
Description	£000's	£000's
Balance outstanding at Start of Year	-	-
Assets newly classified as Held for Sale :		
Property, Plant and Equipment	8,259	-
Assets Sold	(8,259)	-
Balance outstanding at End of Year	-	

COLLECTION FUND

coLiPage 169

INCOME AND EVENDITURE ACCOUNT					
INCOME AND EXPENDITURE ACCOUNT	Note	2022/23	2022/23	2022/23	2021/22
		Business	Council		
		Rates	Tax	Total	Total
		£000	£000	£000	£000
Income					
Council Tax Receivable	2		(127,391)	(127,391)	(121,994)
Business Rates Receivable	3	(87,477)	(1=1,001)	(87,477)	(73,968)
Total Income		(87,477)	(127,391)	(214,868)	(195,962)
Expenditure					
Apportionment of Prior Year Surplus					
Central Government		(17,476)		(17,476)	(34,403)
City of York Council		(17,127)	_	(17,127)	(34,149)
North Yorkshire Police & Crime Commissione	er		-	-	-
North Yorkshire Fire & Rescue Authority		(349)	-	(349)	(692)
		(34,952)	-	(34,952)	(69,244)
Precepts, Demands and Shares					
Central Government		45,558		45,558	52,838
City of York Council		44,646	102,043	146,689	149,833
Parish Councils			866	866	807
North Yorkshire Police & Crime Commissione	er		19,174	19,174	18,300
North Yorkshire Fire & Rescue Authority		911	5,158	6,069	6,062
		91,115	127,241	218,356	227,840
Disregarded amounts - Enterprise Zone growth		-		-	-
Charges to Collection Fund					
Write Offs		-	-	-	143
Interest on refunds		-	-	-	-
Increase/(Decrease) in Bad Debt Provision Increase/(Decrease) in Provision for		1,119	957	2,076	594
Appeals		1,006		1,006	1,566
Appeals charged to the Collection Fund		(1,406)		(1,406)	(1,566)
Cost of Collection		290		290	289

Cost of Collection	290		290	289
Transitional Protection	165		165	1,481
	1,174	957	2,131	2,507
Total Expenditure	57,337	128,198	185,535	161,103
(Surplus)/Deficit Arising In Year	(30,140)	807	(29,333)	(34,859)
(Surplus)/Deficit Brought Forward	37,991	3,047	41,038	75,897
(Surplus)/Deficit Carried Forward	7,851	3,854	11,705	41,038

(Page 170 UND

1. LEGISLATIVE BACKGROUND

This fund is an agent's statement that reflects the statutory obligation, under the Local Government Finance Act 1988, for billing authorities (i.e. City of York Council) to maintain a separate Collection Fund. This is a fund specifically for the collection and distribution of amounts due in respect of Council Tax and National Non-Domestic Rates (NNDR).

The statement shows the transactions of the Council in relation to the collection from taxpayers of sums due for council tax and NNDR, and their distribution to the Council, North Yorkshire Police and Crime Commissioner (NYPCC), North Yorkshire Fire and Rescue Authority (NYFRA), parish councils and central government.

2. COUNCIL TAX

The Council Tax is a charge on domestic property. Each property has been independently valued and put into one of eight bands (A to H). The charge for each property is calculated by reference to the 'band' charge. The Council Tax base for 2022/23 was 68,220.4 (67,511.6 in 2021/22).

In order to calculate the charge to be levied the estimated number of properties for each band for the year is converted to a Band D Equivalent figure (e.g. 20 band H properties is equivalent to 40 band D properties - 20 x 18/9). A new band, band A reduced, was introduced by the government to allow a discount to be given to those people who are entitled to a one-band discount but who live in a band A property.

This gives the tax base for the Council. The valuation bands, the Band D equivalent figures originally estimated for the year, the year-end Band D equivalent figures and the 2022/23 charges are included in the table below.

In addition, the government makes a contribution for properties classed as "Crown" properties in lieu of paying Council Tax. These contributed £594k (2021/22 £604k) to the Council Tax income.

Property Band	Property Value			Estimated Chargeable dwellings		Proportion of Band D	Estimated Tax Base	Average Charge In Year
A reduced	up to		£40,000	14.6		5/9	8.1	£1,029.14
Α	up to		£40,000	7,453.4		6/9	4,968.9	£1,234.97
В	£40,000	to	£52,000	19,084.9		7/9	14,843.8	£1,440.79
С	£52,000	to	£68,000	22,046.3		8/9	19,596.7	£1,646.62
D	£68,000	to	£88,000	11,872.8		9/9	11,872.8	£1,852.45
Е	£88,000	to	£120,000	7,058.4		11/9	8,626.9	£2,264.11
F	£120,000	to	£160,000		3,392.0	13/9	4,899.6	£2,675.76
G	£160,000	to	£320,000	1,737.1		15/9	2,895.1	£3,087.42
H	over		£320,000	87.2		18/9	174.4	£3,704.90
TOTAL				72,746.6			67,886.3	
Crown Properties							334.1	
Taxbase for the calculation of Council Tax							68,220.4	

collPage 171)

The impact of Covid-19 was to reduce the Council Tax amount collectable due to an increased number of applicants for council tax support in comparison to prior to Covid. Post pandemic, this effect continues to be seen as a result of the cost of living crisis. The in year collection rate has increased again slightly to 96.84% compared to last year of 96.58%, but is still below pre Covid levels. It should be noted that the majority of amounts not collected in year are usually collected in the following financial year.

Outstanding arrears that are irrecoverable are written off against the provision for bad and doubtful debts made in prior years, although wherever possible action continues to be taken to recover as much of these sums as possible. During the year arrears of £351k (2021/22 £143k) were written off against the impairment allowance for non-collection. An annual assessment of the level of arrears and their age and recoverability, the amount to be provided as provision for future write-offs and the value of outstanding appeals against the council tax band that has been awarded for new properties is undertaken. Following this exercise the level of provision set-aside against the impairment allowance for non-collection on the current level of arrears was increased by £957k (increase in 2021/22 of £757k). The impairment allowance continues to be much higher than it was pre Covid, but this is considered prudent at this stage, given the impact of the cost of living crisis as well.

3. INCOME FROM BUSINESS RATES

Under the arrangements for business rates, the Council collects NNDR for its area based on the local rateable value multiplied by a uniform rate. The rateable value at 31 March 2023 was 252,801,976 (2021/22 255,734,051) and the rate for 2022/23 was 51.2p (2021/22 51.2p), with a reduction to 49.9p (2021/22 49.9p) for small businesses. The Council has no control over these values.

The current business rates retention scheme aims to give Council's a greater incentive to grow businesses but also increases the financial risk due to volatility and non- collection rates. Instead of paying NNDR to a central pool, local authorities retain a proportion of the collectable rates due. In 2022/23 as a member of the Leeds City Region (LCR) Business Rates pool, the Council retains 49% and the remainder is distributed to central government (50%) and the preceptors which in the case of York is 1% to North Yorkshire Fire and Rescue Authority (NYFRA).

The business rates shares payable for 2022/23 were estimated before the start of the financial year as £45.557m (£52.838m in 2021/22) to central government, £0.350m (£1.057m in 2021/22) to NYFRA and £44.646m (£51.782m in 2021/22) to City of York Council. These sums have been paid in 2022/23 and charged to the Collection Fund in year.

The impact of Covid-19 on the business rates account resulted in a significant deficit in 2020/21. As the pandemic restrictions eased in the UK, 2021/22 saw an increase in the total income from business rate payers which reduced the deficit. This has continued in 2022/23 where income collected was £87.477m (£73.968m in 2021/22) During the pandemic as part of central government's support for business, reductions were applied to business rate bills, which account for the deficit on the NNDR collection fund account since less rates were billed and therefore collected. The reduction applied by central government was reimbursed to the Council through the General Fund account through the use of S31 grants. The deficit on the collection fund is offset by additional grant income on the General Fund account which is held in reserve until the deficit is fully realised.

The in year collection rate has continued to improve since the pandemic when there was a significant reduction (as low as 90% in 2020/21). In 2022/23 this has improved to 98% which is similar to pre-Covid levels. It should be noted that the majority of amounts not collected in year are usually collected in the following financial year. Although the collection rate has improved and overall arrears level has fallen, 2022/23 saw a high level of write offs against the impairment allowance for non-collection and as a result the allowance has needed to be increased back to the required level through, an increase of £1,119k (a decrease of £163k in 2021/22).

In addition to the local management of business rates, authorities are expected to finance appeals made in respect of rateable values as defined by the Valuation Office Agency (VAO) and hence

(Page 172:UND

business rates outstanding as at 31 March 2023. As such, authorities are required to make a provision for these amounts. Appeals are charged and provided for in proportion of the precepting shares. The increase in provision charged to the collection fund for 2022/23 has been calculated at £1,006k (£1,566k in 21/22).

4. DISTRIBUTION OF YEAR END (SURPLUS)/DEFICIT

As set out in note 1 the year-end (surplus)/deficit is distributed to Central Government, City of York Council, the North Yorkshire Police and Crime Commissioner (NYPCC) and the North Yorkshire Fire and Rescue Authority (NYFRA).

	2022/23	2022/23	2022/23	2021/22
	Business Rates	Council Tax	Total	Total
	£'s	£'s	£'s	£'s
Central Government	3,925,657	-	3,925,657	18,995,634
City of York Council	3,847,141	3,114,713	6,961,854	21,079,834
North Yorkshire Police Authority	-	580,278	580,278	459,114
North Yorkshire Fire and Rescue Authority	78,513	158,515	237,028	503,423
	7,851,311	3,853,506	11,704,817	41,038,005

ANNUAL GOVERNANCE STATEMENT





Accounting Concepts

The fundamental accounting principles that are applied to ensure that the Statement of Accounts 'present fairly' the financial performance and position of the Council.

Accounting Period

The period of time covered by the accounts, normally a period of twelve months commencing on 1 April. The end of the accounting period is the balance sheet date, 31 March.

Accounting Policies

Accounting Policies and estimation techniques are the principles, bases, conventions, rules and practices applied by the Council that specify how the effects of transactions and other events are to be reflected in its financial statements. An accounting policy will, for example, specify the estimation basis for accruals where there is uncertainty over the amount.

Accruals

Sums included in the final accounts to cover income or expenditure, whether revenue or capital in nature, attributable to the accounting period but for which payment has not been made/received at the balance sheet date.

Accruals Basis

The accruals principle is that income is recorded when it is earned rather than when it is received, and expenses are recorded when goods or services are received rather than when the payment is made

Actuarial Gains and Losses

For a defined benefit pension scheme, the changes in actuarial deficits or surpluses which arise because either events have not coincided with the actuarial assumptions made for the last valuation (experience gains and losses) or the actuarial assumptions have changed.

Agency

The provision of services by one body (the Agent) on behalf of, and generally reimbursed by, the responsible body.

Amortisation

The gradual elimination of a debt by periodic payments over a specified number of years.

Appropriation of Land or Buildings

The transfer of a holding of land or buildings from one service area to another, at current market value.

Asset

Something of worth which is measurable in monetary terms. These are normally divided into current assets and fixed assets.

Assets Under Construction

This is the value of work on uncompleted tangible fixed assets at the balance sheet date.

Authorised Limit

The level of external debt that the Council may have. This limit cannot be breached in any circumstances and is set annually by the Council.

Balance Sheet

A statement of the recorded assets, liabilities and other balances of the Council at the end of the accounting period.

CDS

Credit Default Swap

Capital Charge

A charge to service revenue accounts to reflect the cost of utilising fixed assets in the provision of services.

Capital Expenditure

Expenditure on the acquisition of fixed assets that will be of use or benefit to the Council in providing its services beyond the year of account or expenditure that adds to, and does not merely maintain, an existing fixed asset.

Capital Expenditure charged to Revenue Account (CERA)

A method of financing capital expenditure in the accounting period rather than over a number of years.

Capital Financing

The method by which money is raised to pay for capital expenditure. There are various methods of financing capital expenditure including borrowing, leasing, direct revenue financing (CERA), usable capital receipts, capital grants, capital contributions, revenue reserves and earmarked reserves.

Capital Adjustment Account

The balance on this account principally represents amounts set aside from revenue accounts, capital receipts used to finance capital expenditure and the excess of depreciation over the Minimum Revenue Provision.

Capital Programme

The capital schemes the Council intends to carry out over a specified time period.

Capital Receipts

Money received from the sale of fixed assets, or other money received towards capital expenditure. A specified proportion of this may be used to finance new capital expenditure.

Cash Flow Statement

A statement summarising the inflows and outflows of cash, arising from transactions between the Council and third parties, for revenue and capital purposes.

Charging Council

The Council responsible for administering the Collection Fund, including raising bills for and collecting the appropriate council tax and national non-domestic rates (NNDR).

Cipfa Accounting Code of Practice

Guidance issued by CIPFA to ensure Local Authorities comply with IFRS.

Collection Fund

A fund administered by the Charging Authorities into which is paid council tax and NNDR income and outstanding community charge income. Precepts are paid from the fund to Precepting Authorities, including the Charging Council, and the NNDR collected is paid to the Government.

Commutation Option

This is an option available from 6 April 2006 to members of the North Yorkshire Pension Fund to take a larger lump sum on retirement in exchange for a smaller future pension payment.

Community Assets

Assets that the Council intends to hold in perpetuity that have no determinable useful life, or that may have restrictions on their disposal. Examples of such items are parks, historic buildings and the bar walls.

Community Charge

A flat rate charge which was payable by all registered chargepayers within the Council's area. The income from the charge was used to finance a proportion of the Council's expenditure.

Consistency

The concept that the accounting treatment of like items, within an accounting period, and from one period to the next, is the same.

Contingent Asset

A possible asset arising from past events whose existence will be confirmed only by the occurrence of one or more uncertain future events not wholly within the Council's control.

Contingent Liability

A possible liability that can be the result of either a possible obligation arising from past events whose existence will be confirmed only by the occurrence of one or more uncertain future events not wholly within the Council's control or a present obligation arising from past events where it is not probable that a transfer of economic benefits will be required or the amount of the obligation cannot be measured with sufficient reliability.

Corporate and Democratic Core

The corporate and democratic core comprises all activities that the Council engages in specifically because it is an elected, multi-purpose Council. The cost of these activities are thus over and above those which would be incurred by a series of independent, single purpose, nominated bodies managing the same services. The code of practice, therefore, does not require these costs to be apportioned to services.

Council Tax

A charge on residential property within the Council's area to finance a proportion of the Council's expenditure.

Council Tax Requirement

This is the estimated revenue expenditure on General Fund services that needed to be financed from the Council Tax after deducting income from fees and charges, certain specific grants and any funding from reserves.

Creditors

Amounts owed by the Council for work done, goods received or services rendered within the accounting period but for which payment was not made at the balance sheet date.

Current Assets

Assets that can be expected to be consumed or realised (cease to have material value) during the next accounting period.

Current Liabilities

Amounts that will become due or could be called upon during the next accounting period.

Current Service Cost

The increase in the present value of a defined benefit pension scheme's liabilities expected to arise from employee service in the current period.

Curtailment

For a defined benefit pension scheme, an event that reduces the expected years of future service of present employees or reduces for a number of employees the accrual of defined benefits for some or all of their future service. Curtailments can include termination of employees' services earlier than expected (due to ceasing an activity) and termination of, or amendment to the terms of, a defined benefit scheme so that some or all future service by current employees will no longer qualify for benefits or will qualify only for reduced benefits.

Debtors

Amounts due to the Council for goods or services provided within the accounting period but not received at the balance sheet date.

Deferred Consideration

Expenditure which is determined precisely at the time of the acquisition of an asset, but where the payment is delayed for a defined period.

Deferred Credits

Amounts due to the Council from the sale of fixed assets that are not receivable immediately on sale, but will be received in instalments over agreed periods of time.

Deferred Debtors

Amounts due to the Council that are not expected to be repaid in full within the next accounting period.

Deferred Liabilities

These are liabilities which, by arrangement, are payable beyond the next year, either at some point in the future or by an annual sum over a period of time.

Defined Benefit Pension Scheme

A pension or other retirement benefit scheme other than a defined contribution scheme. Usually, the scheme rules define the benefits independently of the contributions payable, and the benefits are not directly related to the investments of the scheme. The scheme may be funded or unfunded (including notionally funded).

Defined Contribution Pension Scheme

A pension or other retirement benefit scheme into which an employer pays regular contributions fixed as an amount or as a percentage of pay and will have no legal or constructive obligation to pay further contributions if the scheme does not have sufficient assets to pay all employee benefits relating to employee service in the current and prior periods.

Depreciation

The measure of the cost or revalued amount of the benefits of the fixed asset that have been consumed during the period. Consumption includes the wearing-out, using up or other reduction in the useful life of a fixed asset. This can arise from use, passing of time or obsolescence through, for example, changes in technology or demand for the goods and services provided by the asset.

Earmarked Reserves

The Council holds a number of reserves earmarked to be used to meet specific, known or predicted future expenditure.

Economic Infrastructure Fund (EIF)

A fund set up to deliver economic benefits for the city.

Emoluments

These are all sums paid to, or receivable by, an employee and sums due by way of expenses allowances (as far as these sums are chargeable to UK income tax) and the money value of any other benefits received other than in cash. Pension contributions payable by either the employer or the employee are excluded.

Exceptional Items

Material items which derive from events or transactions which fall within the ordinary activities of the Council and which need to be disclosed separately by virtue of their size or incidence to give fair presentation to the accounts.

Expected Rate of Return on Pension Assets

This applies to a funded defined benefit pension scheme and is the average rate of return, including both income and changes in fair value but net of scheme expenses, expected over the remaining life of the related obligation on the actual assets held by the scheme.

Extraordinary Items

Material items, possessing a high degree of abnormality, which derive from events or transactions that fall outside the ordinary activities of the Council and which are not expected to recur. They do not include exceptional items nor do they include any prior period items merely because they relate to a prior period.

Fixed Asset Register (FAR)

A system that allows the council to measure and record assets in line with International Financial Reporting Standards and the IFRS-based code of practice on local authority accounting in the United Kingdom (the code).

Fees and Charges

Income arising from the provision of services.

Financial Instruments and the Financial Instruments Adjustment Account (FIAA)

Financial Instruments are contracts that give rise to a financial asset of one entity and a financial liability or equity instrument of another. They refer to both financial assets and financial liabilities and includes both the straightforward financial assets and liabilities such as trade receivables and trade payables and the most complex ones such as derivatives and embedded derivatives. The FIAA is a balancing account to allow for differences in statutory requirements and proper accounting practices for borrowings and investments.

Financial Regulations

These are the written code of procedures approved by the Council, intended to provide a framework for proper financial management. Financial regulations usually set out rules on accounting, audit, administrative and budgeting procedures.

Financial Year

Period of time to which a Statement of Accounts relates. The financial year of the Council runs from 1 April to 31 March.

Fixed Assets

Tangible and intangible assets that can be expected to be of use or benefit to the Council in providing its services for more than one accounting period.

General Fund

The main account of the Council that records the costs of service provision except those shown in the Housing Revenue Account and the Collection Fund.

Going Concern

The concept that the Council will remain in operational existence for the foreseeable future, in particular that the revenue accounts and balance sheet assume no intention to curtail significantly the scale of operations.

Government Grants

Payments by central government towards the cost of Local Council services either specifically (e.g. improvement grants) or generally (e.g. revenue support grant).

Gross Carrying Amount (GCA)

Amount at which fixed assets are included in the notes, prior to the provision for accumulated depreciation.

Heritage Asset

A tangible asset with historical, artistic, scientific, technological, geophysical, or environmental qualities that is held and maintained principally for its contribution to knowledge and culture.

Housing Revenue Account (HRA)

A separate account to the General Fund recording all the transactions relating to the provision of council houses.

Impairment

A reduction in the value of a fixed asset below its current value on the Council's balance sheet.

Income and Expenditure Account

The Income and Expenditure Account combines the income and expenditure relating to all the Council's functions including the General Fund and the Housing Revenue Account.

Infrastructure Assets

These are fixed assets that are inalienable, i.e. expenditure on assets that cannot be sold, but where there is economic benefit over more than one year to the Council. Examples of infrastructure are highways and footpaths.

Intangible Fixed Asset

These are assets which do not have a physical substance, e.g. computer software, but which yield benefits to the Council, and the services it provides, for a period of more than one year.

Interest Cost

This relates to a defined benefit pension scheme. The expected increase during the period is the present value of the scheme liabilities because the benefits are one period closer to settlement.

International Financial Reporting Standards (IFRS)

Accounting standards set by the International Accounting Standards Board. The standards provide guidance and advice for the preparation of financial statements.

Inventories

Amounts of unused or unconsumed stocks held in expectation of future use. Inventories are comprised of the following categories:

- Goods or other assets purchased for resale
- Consumable stores
- Raw materials and components
- Products and services in intermediate stages of completion
- · Finished goods

Investment

An investment is considered to be long term if it is intended to be held for use on a continuing basis in the activities of the Council. Investments should be classified as such only where an intention to hold the

investment for the long term can clearly be demonstrated or where there are restrictions as to the investor's ability to dispose of the investment. Investments that do not meet the above criteria should be classified as current assets.

Investment Properties

An interest in land and/or buildings where construction work and development has been completed and which is held for its investment potential, any rental income being negotiated at arms length.

Leasing

A method of financing capital expenditure where a rental charge is paid for the asset over a specified period of time.

Lenders Option Borrowers Option (LOBO)

A LOBO loan is a loan that permits the lender to nominate a revised interest rate payable on the debt at periodic dates and also gives the borrower the option as to whether to pay the revised rate or repay the debt in its entirety.

Liability

An account due to an individual or organisation that will be paid at some future date.

Liquid Resources

Current investments that are readily disposable by the Council without disrupting its business and are readily convertible to cash.

Materiality

An item would be considered material to the financial statements if, through its omission or nondisclosure, the financial statements would no longer show a true and fair view.

Minimum Revenue Provision (MRP)

The minimum amount which must be charged to the Council's revenue accounts each year and set aside as a provision to meet the Council's credit liabilities.

Monitoring Officer

Under the provisions of the Local Government and Housing Act 1989 Councils have a duty to appoint a Monitoring Officer to ensure the lawfulness and fairness of Council decision making. Councils may choose who to designate as Monitoring Officer except that it may not be the Head of Paid Service (Chief Operating Officer). In York the Monitoring Officer is Janie Berry, Director of Governance.

National Non-Domestic Rates (NNDR)

An NNDR poundage is set annually by central government and collected by Charging Authorities. The proceeds are redistributed by the government between Local Authorities.

Net Book Value (NBV)

Amount at which fixed assets are included in the balance sheet, i.e. their historical cost or current value less the cumulative amounts provided for depreciation.

Non-Operational Assets

These are fixed assets owned by the Council, but not directly occupied, used or consumed in the delivery of Council services. Examples of non-operational assets are investment properties and assets that are surplus to requirements, awaiting sale or redevelopment.

Operational Assets

These are fixed assets held and occupied, used or consumed by the Council in the direct delivery of those services for which it has either a statutory or discretionary responsibility.

Operational Boundary

This is a measure of the most money the Council would normally borrow at any time during a financial year. It may be exceeded temporarily, but a regular pattern of borrowing above this level should be avoided.

PA92

These are tables of figures used by actuaries for standard mortality reflecting mortality experience in the period 1991-94, with assumptions for future rates of change. The 'mc' to 'medium cohort' which was introduced to reflect the increased life expectancy of a specific age group of retirees.

Past Service Cost

For a defined benefit pension scheme, the increase in the present value of the scheme liabilities related to employee service in prior periods arising in the current period as a result of the introduction of, or improvement to, retirement benefits.

Post Balance Sheet Events

Events, both favourable and unfavourable, which occur between the balance sheet date and the date on which the Statement of Accounts is signed by the responsible finance officer.

Precept

The amount that a Precepting Council requires from a Charging Council to meet its expenditure requirements.

Precepting Council

Local Authorities, including parish councils and police authorities, which cannot levy a council tax directly on the public but have the power to precept Charging Authorities (District Councils).

Prior Year Adjustments (or Prior Period Adjustments)

Those material adjustments applicable to prior years arising from changes in accounting policies or from the correction of fundamental errors. They do not include normal recurring conditions or adjustments of accounting estimates made in prior years.

Provisions

Amounts set aside in the accounts for future liabilities that are likely to be incurred, but which cannot accurately be quantified.

Prudence

The concept that revenue is not anticipated but is recognised only when realised in the form either of cash or of other assets, the ultimate cash realisation of which can be assessed with reasonable certainty.

Prudential Indicators

The Local Government Act 2003 specifies a number of prudential indicators covering both capital and treasury management activities which Councils must set as part of their budget process. They are designed to show the affordability of the capital programme and that the Council's borrowing is prudent and sustainable.

Public Works Loan Board (PWLB)

A government agency that lends money to public bodies for capital purposes. At present nearly all borrowers are local authorities. Monies are drawn from the National Loans Fund and rates of interest are determined by the Treasury. Councils are free to borrow as much as they like from the PWLB provided that it is prudent, affordable, sustainable and within the prudential indicators set at full council.

Realisable Value

The value of the asset at existing use, if sold between a willing buyer and a willing seller.

Related Party

Two or more parties are related where one party has control or is able to influence the financial or operational policies of another.

Reserves

Amounts set aside in the accounts for the purpose of defraying particular future expenditure. A distinction is drawn between reserves and provisions, which are set up to meet known liabilities.

Residual Value

The net realisable value of an asset at the end of its useful life. Residual values are based on current prices at the date of the acquisition (or revaluation) of the asset and do not take account of expected future price changes.

Retirement Benefits

All forms of consideration given by an employer in exchange for services rendered by employees that are payable after the completion of employment. Retirement benefits do not include termination benefits payable as a result of either an employer's decision to terminate an employee's employment before the normal retirement date or an employee's decision to accept voluntary redundancy in exchange for those benefits, because these are not given in exchange for services rendered by employees.

Revaluation Reserve

This account contains surpluses and losses arising from the periodic valuation of fixed assets.

Revenue Expenditure

Expenditure incurred on the day-to-day running of the Council. This mainly includes employee costs, general running expenses and capital financing costs.

Revenue Expenditure Funded from Capital Under Statute (REFCUS)

Expenditure which may be properly capitalised, but which does not result in, or remain matched with, tangible fixed assets.

Revenue Support Grant (RSG)

A general central government grant paid to the Income and Expenditure Account in support of the Charging Council's revenue expenditure.

Scheme Liabilities

The liabilities of a defined benefit pension scheme for outgoings due after the valuation date. Scheme liabilities measured using the projected unit method reflect the benefits that the employer is committed to provide for service up to the valuation date.

Section 151 Officer (S151)

The Section 151 Officer is required by the Local Government Act 1972 and by the Accounts and Audit Regulations 2003 to ensure that the Council's budgeting, financial management, and accounting practices meet relevant statutory and professional requirements. Furthermore section 25 of the Local Government Act 2003 requires the Section 151 Officer to comment on the robustness of the budget estimates and the adequacy of reserves. In York the Section 151 Officer is Debbie Mitchell, Chief Finance Officer.

Service Reporting Code of Practice (SeRCOP)

Prepared and published by CIPFA, the Service Reporting Code of Practice (SeRCOP) replaced the previous Best Value Accounting Code of Practice (BVACOP). It is reviewed annually to ensure that it develops in line with the needs of modern Local Government, Transparency, Best Value and public services reform. SeRCOP establishes proper practices with regard to consistent financial reporting for services and in England and Wales, it is given legislative backing by regulations which identify the accounting practices it propounds as proper practices under the Local Government Act 2003.

Settlement

An irrevocable action that relieves the employer (or the defined benefit pension scheme) of the primary responsibility for a pension obligation and eliminates significant risks relating to the obligation and the assets used to effect the settlement. Settlements can include: a lump-sum cash payment to scheme members in exchange for their rights to receive specified pension benefits; the purchase of an irrevocable annuity contract sufficient to cover vested benefits; and the transfer of scheme assets and liabilities relating to a group of employees leaving the scheme.

Subsidiary

This is an entity over which the reporting Authority is able to exercise control over operating and financial policies and is able to gain benefits from the entity or is exposed to the risk of potential losses arising from this control.

Support Services

The costs of departments that provide professional and administrative assistance to services.

Tangible Fixed Assets

These are assets with a physical substance that yield benefits to the Council and the services it provides for a period of more than one year.

Temporary Borrowing/Investment

Money borrowed or invested for an initial period of less than one year.

Trading Services

These are activities of the Council where the workers are directly employed to carry out specified tasks. Such organisations were formerly known as Direct Service Organisations (DSO). In York the work is undertaken under the name of Neighbourhood Services.

Treasury Management

This is the process by which the Authority controls its cash flow and its borrowing and lending activities.

Trust Funds

Money owned by an individual or organisation that is administered by the Council.

Unapportionable Central Overheads

These are overheads from which no user benefits, therefore they cannot be allocated to a service area.

Useful Life

The period over which the Council will derive benefits from the use of an asset.

Vested Rights

In relation to a defined benefit pension scheme these are for active members, benefits to which they would unconditionally be entitled on leaving the scheme, for deferred pensioners, their preserved rights and for pensioners, pensions to which they are entitled.

Work in Progress

The value of work done on an uncompleted project that has not been recharged to the appropriate account at the balance sheet date.

Write Out (WO)

Removal of an Asset by charging to the CIES, or reversal of accumulated depreciation against a fixed asset on revaluation of that asset.

Annex A

A brief explanation on the constituent parts of the Annual Financial Report

Narrative Report

1. This is designed to help give readers an understanding of the accounts. It sets out a description of all the individual sections, gives an overview of the revenue and capital position in the year, identifies the position on the Council's borrowing powers and reserves and future issues that may influence how the Council is run. It also provides the opportunity to explain any changes in accounting policies that have been used in the preparation of the Accounts.

Auditors' Report

2. This is the auditor's certificate on the accuracy or otherwise of the authority's accounts and is issued at the end of the audit process. This will be inserted into the Statement of Accounts for approval by Members of Audit & Governance Committee at the end of September.

Annual Governance Statement

3. The 2007 guidance also introduced the requirement on local authorities to prepare an Annual Governance Statement (AGS) instead of a Statement of Internal Control (SIC) for 2007/08, and future accounting years. In preparing the AGS, the Council must address the overall governance arrangements of the organisation rather than specifically the systems of internal control.

Statement of Responsibilities

4. This is a simple statement that sets out the different legal responsibilities of the Council and the 'Section 151 Officer' / Chief Finance Officer). It is where the certificate has to be signed by the CFO to authorise the draft pre-audit Statement of Accounts to state that the accounts represent fairly the position of the Council.

Statement of Accounting Policies

5. This statement sets out all the policies that have been followed in preparing the accounts. It is also intended to demonstrate where, if at all, the policies followed by Council differ from either the best practice or the CIPFA guidelines.

Comprehensive Income and Expenditure Statement

- 6. The Income and Expenditure Statement shows the net cost of all the functions for which the Council is responsible. It compares the cost of service provision with the income raised by fees and charges, from specific Central Government grants and from the Collection Fund. The surplus or deficit on this account represents the amount by which income is greater than or less than expenditure, where income and expenditure are measured using essentially the same accounting conventions that a large (but unlisted) company would use in preparing its audited annual financial statements.
- 7. This statement also attempts to analyse changes in the council's asset base due to:
 - · Surplus or deficits on income and expenditure
 - · The revaluation of the council's fixed assets
 - Changes in pension liabilities due to actuarial revaluation
 In many instances these revaluations impact primarily on the council's balance sheet.

Movement in Reserves Statement

8. This account reconciles the amounts that must be taken into account when determining the Council Tax of the Council in accordance with statute and non-statutory proper practices and the sums included in the Income and Expenditure Account.

Balance Sheet

9. The balance sheet shows the overall financial position of the Council with external bodies by bringing together the year-end balances of all the Council's accounts. It shows the balances and reserves at the Council's disposal, the long-term indebtedness, the net current assets and summary information on the fixed assets held.

Cash Flow Statement

10. This statement provides a link between the Balance Sheet at the beginning of the year, the revenue accounts for the year and the Balance Sheet at the end of the year. It summarises on a subjective basis the expenditure and income of the Council for revenue and capital purposes.

Housing Revenue Account Income and Expenditure

11. This account summarises the income and expenditure of providing Council houses. There is a statutory requirement to keep this account separate from other Council activities.

Statement of Movement on the Housing Revenue Account Balance

12. This statement shows how the deficit on the Housing Revenue Account Income and Expenditure Account for the year reconciles to the surplus for the year on the Statutory Housing Revenue Accounts.

Collection Fund

13. This fund shows the transactions of the Council acting as Charging Authority in relation to Council Tax, Community Charge and Non-Domestic Rating in aid of local services and shows how much has been distributed to the Council, North Yorkshire Police Authority, North Yorkshire Fire and Rescue Authority and parish councils.



Agenda Item 7



Agenda item

Audit & Governance Committee

19 July 2023

Report of the Chief Finance Officer

Treasury Management Annual Report & Review of Prudential Indicators 2022/23

Summary

- 1. Audit & Governance Committee are responsible for ensuring effective scrutiny of the treasury management strategy and policies, as stated in the Treasury Management Strategy 2022/23 approved by full Council on 17 February 2022.
- 2. Attached at Annex 1 is the Treasury Management Annual Report and Review of Prudential Indicators 2022/23, which provides an update on treasury management activity during the year.

Recommendation

3. Audit & Governance Committee note and scrutinise the Treasury Management Annual Report and Review of Prudential Indicators 2022/23 at Annex 1

Reason: That those responsible for scrutiny and governance arrangements are updated on a regular basis to ensure that those implementing policies and executing transactions have properly fulfilled their responsibilities with regard to delegation and reporting.

Background

4. The report reviews the economic and market conditions and provides an update on the outturn position for the year. No new borrowing was undertaken during the year.

Consultation

5. Not applicable

Options

6. It is a statutory requirement under Local Government Act 2003 for the council to operate in accordance with the CIPFA prudential Code and the CIPFA Treasury Management in the Public Services Code of Practice "the Code". No alternative options are available.

Council Plan

7. Treasury management is an integral part of the council's finances providing for cash flow management and financing of capital schemes. It aims to ensure that the council maximises its return on investments, (whilst the priority is for security of capital and liquidity of funds) and minimises the cost of its debts. This allows more resources to be freed up to invest in the Council's priority areas as set out in the council plan. It therefore underpins all of the council's aims.

Implications

- 8. The implications are
 - Financial the security of the Councils capital funds is a priority, maximising returns on investments is still key along with minimising the finance costs of debt.
 - Human Resources there are no human resource implications to this report.
 - One Planet Council / Equalities there are no One Planet Council or equality implications to this report.
 - Legal there are no legal implications to this report.
 - Crime and Disorder there are no crime and disorder implications to this report.
 - Information Technology there are no information technology implications to this report.
 - Property –there are no property implications to this report.
 - Other there are no other implications to this report.

Risk Management

9. The treasury management function is a high-risk area because of the volume and level of large money transactions. As a result of this the Local Government Act 2003 (as amended), the CIPFA Prudential Code and the CIPFA Treasury Management in the Public Services Code of Practice (the code) are all adhered to as required.

Contact Details
Author:

Chief Officer responsible for the

report:

Debbie Mitchell

Debbie Mitchell

Chief Finance Officer

Chief Finance Officer

Report	 Date 06/07/2023
approved	

Specialist Implications Officer(s) None

Wards Affected: List wards or tick box to indicate all Al

All

For further information please contact the author of this report Background Working Papers

None

Annexes

Annex One - Treasury Management Annual Report and Review of Prudential Indicators 2022/23

Annex to above report – Prudential Indicators 2022/23



Prudential Indicators 2022/23 Outturn (31.03.23)

	Prudential Indicator		2022/23	2023/24	2024/25	2025/26	2026/27	2026/27
1	Capital expenditure To allow the authority to plan for capital	GF	£50.8m	£218.7m	£67.1m	£25.5m	£23.8m	£24.3m
	financing as a result of	HRA	£28.5m	£65.9m	£38.2m	£32.8m	£25.1m	£12.1m
	the capital programme and enable the monitoring of capital	Other LT	£0.0m	£0.0m	£3.4m	£0.5m	£0.5m	£0.5m
	budgets.	Total	£79.3m	£284.6m	£108.7m	£58.8m	£49.4m	£36.9m
2	CFR Indicates the Council's underlying need to							
	borrow money for capital purposes. The	GF	£292.8m	£391.6m	£403.0m	£404.9m	£408.2m	£414.0m
	majority of the capital programme is funded	HRA	£146.4m	£146.4m	£149.8m	£153.4m	£153.4m	£153.4m
	through government support, government grant or the use of	Other LT	£42.8m	£41.7m	£44.1m	£42.9m	£41.7m	£40.6m
	capital receipts. The use of borrowing increases the CFR.	Total	£481.9m	£579.7m	£596.9m	£601.1m	£603.2m	£608.0m
3	Liability Benchmark				l iabilita	Damahma	ul.	
	The Liability Benchmark is based on current capital plans and cash flow assumptions, therefore giving the Council an indication of how much it needs to borrow, when it is likely to need to borrow, and where to match maturities to its planned borrowing needs. The liability benchmark makes no assumption about the level of future prudential borrowing in unknown capital budgets.	£600,000 £400,000 £400,000 £0 \$200,000 £0 £0 £0 £0 £0 £0 £0 £0						
4	Ratio of financing costs to net revenue stream				_			
	An estimate of the cost of borrowing in relation	GF	8.13%	11.63%	13.87%	14.46%	14.57%	14.75%
	to the net cost of Council services to be	HRA	11.04%	9.92%	9.52%	9.31%	9.10%	8.88%
	met from government grant and council taxpayers. In the case of the HRA the net	Total	8.68%	11.30%	13.04%	13.48%	13.54%	13.68%

	r age 190						Annex A			
	Prudential Indicator		2022/23	2023/24	2024/25	2025/26	2026/27	2026/27		
	revenue stream is the income from rents. Note that in future years some of the forecast debt will be directly funded by business rates income and a number of other self financing schemes, where income is generated to meet the cost of investment in the scheme. Therefore the actual figure will be lower than shown here.									
5	External debt To ensure that borrowing levels are prudent over the medium term the Council's external borrowing, net of investments, must only be for a capital purpose and so not	Gross Debt Invest Net Debt	£344.1m £10.8m ————————————————————————————————————	£448.0m £15.0m ————————————————————————————————————	£474.7m £15.0m ————————————————————————————————————	£489.5 £15.0m ————————————————————————————————————	£502.9m £15.0m £487.9m	£519.6m £15.0m £504.6m		
6 a	exceed the CFR. Authorised limit for external debt The authorised limit is a level set above the operational boundary in acceptance that the operational boundary may well be breached because of cash flows. It represents an absolute maximum level of debt that could be sustained for only a short period of time. The council sets an operational boundary for its total external debt, gross of investments, separately identifying borrowing from other long-term liabilities.	Borrowing / Other long term liabilities	£525.0m £30.0m £555.0m (£555.0m set at 2022/23 Strategy)	£590.9m £30.0m £620.9m (£620.9m set at 2023/24 Strategy)	£606.9m £30.0m £636.9m (Based on current CFR projection)	£611.1m £30.0m £641.1m (Based on current CFR projection)	£613.2m £30.0m £643.2m (Based on current CFR projection)	£618.0m £30.0m £648.0m (Based on current CFR projection)		

				1 490 100			Annex	Annex A		
	Prudential Indicator		2022/23	2023/24	2024/25	2025/26	2026/27	2026/27		
6 b	Operational boundary for external debt The operational boundary is a measure of the most likely, prudent, level of debt. It takes account of risk management and analysis to arrive at the maximum level of debt projected as part of this prudent assessment. It is a means by which the	Sorrowing / Short Term Liquidity Requirement	£481.9m £43.1m £525.0m	£579.7m £11.2m £590.9m	£596.9m £10.0m £606.9m	£601.1m £10.0m £611.1m	£603.2m £10.0m £613.2m	£608.0m £10.0m £618.0m		
	authority manages its external debt to ensure that it remains within the self-imposed authority limit. It is a direct link between the Council's plans for capital expenditure; our estimates of the capital financing requirement; and estimated operational cash flow for the year.	Borrowing / Short T	(£525.0m set at 2022/23 Strategy)	(£590.9m set at 2023/24 Strategy)	(Based on current CFR projection)	(Based on current CFR projection)	(Based on current CFR projection)	(Based on current CFR projection)		

			1 ago 200					Annex A		
	Prudential Indicator		2021/22	2022/23	2023/24	2024/25	2025/26			
7	Maturity structure of fixed rate borrowing To minimise the		Maturity Profile	Debt (£)	Debt (%)	Approved Minimum Limit	Approved Maximum Limit			
	impact of debt maturity on the cash flow of the Council. Over exposure to debt maturity in any one year could mean that the Council has insufficient liquidity to meet its repayment liabilities, and as a result could be exposed to risk of interest rate fluctuations in the future where loans are maturing. The Council therefore sets limits whereby long-term loans mature in	Maturity profile of debt against approved limits	Less than 1 yr 1 to 2 yrs 2 to 5 yrs 5 to 10 yrs 10 yrs and above Total	£9.3m £15.3m £46.0m £70.7m £160.0m	3% 5% 15% 24% 53%	0% 0% 0% 0% 30%	30% 30% 40% 40%	In line with the TMSS Lobo loans are shown as due at their next call date as this is the date the lender could require payment.		
	different periods thus spreading the risk.									
7	Upper limit for total principal sums invested for over 364 days The Council sets an upper limit for each forward financial year period for the level of investments that mature in over 364 days. These limits reduce the liquidity and interest rate risk associated with investing for more than one year. The limits are set as a percentage of the average balances of the investment		£15.0m	£15.0m	£15.0m	£15.0m	£15.0m	£15.0m		



Executive 15 June 2023

Report of the Chief Finance Officer

Portfolio of the Executive Member for Finance & Performance

Treasury management annual report and review of prudential indicators 2022/23

Summary

- 1. The Council is required by regulations issued under the Local Government Act 2003 to produce an annual treasury management review of activities and the actual prudential and treasury indicators for 2022/23. This report meets the requirements of both the CIPFA Code of Practice on Treasury Management, (the Code) and the CIPFA Prudential Code for Capital Finance in Local Authorities, (the Prudential Code).
- The regulatory environment places responsibility on members for the review and scrutiny of treasury management policy and activities. This report provides details of the outturn position for treasury activities and highlights compliance with the Council's policies previously approved by members.
- 3. This report also confirms that the Council has complied with the requirement under the Code to give scrutiny to treasury management reports by Audit & Governance Committee.

Recommendations

4. Executive is asked to:

Note the 2022/23 performance of treasury management activity and prudential indicators outlined in annex A.

Reason: to ensure the continued performance of the treasury management function can be monitored and to comply with statutory requirements.

Background and analysis

The Economy and Interest Rates

- 5. 2022/23 has seen rising and volatile UK interest rates right across the curve, from Bank Rate through to 50-year gilt yields, and these have been affected by rising and stubborn inflationary pressures, the easing of Covid restrictions in most developed economies, the Russian invasion of Ukraine, and a range of different UK Government policies. At present the Bank of England is being challenged by persistent inflation that is exacerbated by very tight labour markets and high wage increases relative to what the bank believes to be sustainable.
- 6. Bank Rate increased throughout 2022/23, starting at 0.75% and finishing at 4.25%. CPI inflation rose to peak at 11.1% in October 2022 and falls from this level will very much rest on the movements in the gas and electricity markets, as well as the supply-side factors impacting food prices. On balance, most commentators expect the CPI measure of inflation to drop back towards 4% by the end of 2023. As of February 2023, CPI was 10.4%.
- 7. Investment returns improved throughout 2022/23 due to successive Bank of England base rate increases which in turn was reflected in investment rates available. This was expected after the Bank of England had started to increase base rate towards the end of 2021/22 to combat rising inflation as the Bank of England realised that inflationary pressures were not transitory, and that tighter monetary policy was called for.
- In terms of borrowing, PWLB rates are based on gilt (UK Government bonds) 8. yields through HM Treasury determining a specified margin to add to gilt yields. The main influences on gilt yields are Bank Rate, inflation expectations and movements in US treasury yields. Since early 2022, yields have risen dramatically in all the major developed economies, first as economies opened post-Covid; then because of the inflationary impact of the war in Ukraine in respect of the supply side of many goods. In particular, rising cost pressures emanating from shortages of energy and some food categories have been central to inflation rising rapidly. It is projected that there is likely to be a fall in gilt yields and PWLB rates across the whole curve over the next one to two years as Bank Rate first rises to dampen inflationary pressures and a tight labour market, and is then cut as the economy slows, unemployment rises, and CPI inflation moves closer to the Bank of England's 2% target. As a general rule, short-dated gilt yields will reflect expected movements in Bank Rate, whilst medium to long-dated yields are driven primarily by the inflation outlook.

Overall treasury position as at 31 March 2023

9. The Council's year end treasury debt and investment position for 2022/23 compared to 2021/22 is summarised in the table below:

Debt	31/03/2023	Average Rate	31/03/2022	Average Rate
	£m	%	£m	%
General Fund debt	154.9	3.17	159.6	3.21
Housing Revenue Account (HRA) debt	146.4	3.20	146.4	3.21
PFI	42.8	n/a	44.0	n/a
Total debt	344.1	3.18	350.0	3.21
Investments				
Councils investment balance	10.8	2.02	38.8	0.10

Table 1 summary of year end treasury position as at 31 March 2023

Borrowing requirement and debt

10. The Council's underlying need to borrow to finance capital expenditure is termed the Capital Financing Requirement (CFR).

	31 March 2023 Actual £m	31 March 2023 Budget £m	31 March 2022 Actual £m
CFR General Fund	292.8	323.1	275.5
CFR HRA	146.4	146.4	146.4
PFI	42.8	45.5	44.0
Total CFR	482.0	515.0	465.9

Table 2 capital financing requirement

Borrowing outturn for 2022/23

11. During 2022/23, the Council maintained an under-borrowed position. This meant that the capital borrowing need, (the Capital Financing Requirement), was not fully funded with loan debt, as cash supporting the Council's reserves, balances and cash flow was used as an interim measure. This strategy was still prudent as investment returns, while rising, were below borrowing rates which increased sharply across the curve in 2022/23.

- 12. The policy of avoiding new borrowing by running down spare cash balances, has served well over the last few years as it has helped to reduce the Councils cost of carry the revenue cost difference between (higher) borrowing costs and (lower) investment returns. This policy is kept under review and as borrowing interest rates have increased sharply in the last year it makes sense to continue to internally borrow until rates start to decrease which they are predicted to do towards the end of 2023/24.
- 13. Where debt is required to finance the capital programme the Treasury team will look at temporary and short term borrowing options if internal borrowing cannot be maintained and also look out for, and at, opportunities to draw down long term debt at more favourable rates should the opportunities arise through either PWLB or market borrowing in order to try to minimise the longer-term impact of debt costs.
- 14. During 2022/23 no new loans were taken. Whilst the borrowing CFR has increased as anticipated, this was less than previously budgeted (see table 2) due to the reappraisal of the capital programme and actual expenditure being less than forecast, the latter been covered by internal borrowing.
- 15. During 2022/23 the following existing loans matured. The total of maturing loans was £4.7m.

Lender	Issue Date	Repayment Date	Amount £	Rate	Duration (years)
PWLB	23/11/2000	05/11/2022	2,000,000.00	4.75%	21.95
PWLB	03/04/2001	05/11/2022	1,000,000.00	4.75%	21.59
PWLB	15/11/2001	28/02/2023	1,700,000.00	4.50%	21.29

Table 3 – Maturing loans in 2022/23

16. No rescheduling was done during the year.

Investment outturn for 2022/23

17. The Council's investment policy is governed by DLUHC guidance, which has been implemented in the annual investment strategy approved by the Council on 17th February 2022. This policy sets out the approach for choosing investment counterparties and is based on credit ratings provided by the three main credit rating agencies, supplemented by additional market data, (such as rating outlooks, credit default swaps, bank share prices etc.). The Council will also consider environmental, social and governance issues when placing investments after the core investment priorities of security, liquidity and yield have been assessed and this will be

done through the use of the FTSE4Good index or any suitable alternative responsible investment index or information to be decided by the s151 officer. The investment activity during the year conformed to the approved strategy, and the Council had no liquidity difficulties.

- 18. The Council maintained an average investment balance of £52.422 in 2022/23 compared to £45.722m in 2021/22. The surplus funds earned an average rate of return of 2.02% in 2022/23 compared to 0.10% in 2021/22. Cash supporting the Council's reserves, balances and cash flow was used as an interim measure to delay and minimise long term borrowing throughout the year.
- 19. The level of cash balances available is largely dependent on the timing of the Council's cash flow as a result of precept payments, receipt of grants, receipt of developers contributions, borrowing for capital purposes, payments to its suppliers of goods and services and spend progress on the Capital Programme. Cash held compared with this time last year has increased rather than decreased due to the timing of these cash flows and the cash balances are therefore only available on a temporary basis. Cash balances have been helped in 2022/23 by a reappraisal of the capital programme and slower than expected capital spending.
- 20. The Council uses a benchmark indicator to assess the Councils investment performance, and this is the average Sterling Overnight Index Average (SONIA). SONIA is based on actual transactions reflecting the average of the interest rates that banks pay to borrow sterling overnight.
- 21. Table 5 shows the average investment performance for the financial year 2022/23 using SONIA. The comparators given are based on overnight and 7 day benchmarks. These comparators have been chosen as the Council has mainly held cash liquid or in short term notice deposits over the year and so as the Bank of England has increased interest rates from 0.75 to 4.25 during 2022/23 the Councils average rate of return, while increasing, has remained lower than SONIA due to the liquid nature of the cash holdings.

Benchmark	Average Benchmark Return %	Average Council Performance %
Overnight	2.24	2.02
7 day backward looking	2.23	2.02

Table 5 – SONIA vs. CYC comparison 2022/23

Consultation

22. The report will be reviewed and scrutinised by Audit and Governance Committee on 19th July 2023.

Options

23. Not applicable.

Council Plan

24. Effective treasury management ensures the Council has sufficient liquidity to operate, safeguards investments, maximises return on those investments and minimises the cost of debt. This allows more resources to be allocated for delivering the Council's priorities as set out in the Council Plan.

Implications

- 25. This report has the following implications:
 - Financial are contained throughout the main body of the report.
 - Human Resources (HR) There are no HR implications.
 - One Planet Council / Equalities There are no One Planet Council or equalities implications.
 - Legal Treasury management activities have to conform to the Local Government Act 2003, which specifies that the Council is required to adopt the CIPFA Prudential Code and the CIPFA Treasury Management Code of Practice.
 - Crime and Disorder There are no crime and disorder implications.
 - Information Technology (IT) There are no IT implications.
 - Property There are no property implications.
 - Other There are no other implications.

Risk Management

26. The treasury function is a high-risk area due to the large value transactions that take place. As a result, there are strict procedures set out as part of the treasury management practices statement. The scrutiny of this and other monitoring reports is carried out by Audit and Governance Committee as part of the Council's system of internal control.

Contact Details

Authors:	Chief Officer Responsible for the report:						
Debbie Mitchell	Debbie Mitch	nell				-	
Chief Finance Officer	Chief Finance Officer						
Tony Clark Senior Accounting Technician	Report					y 2023	
Wards Affected: List wards or tick box to indicate all							
For further information please contact the author of the report							

Background Papers:

None

Annexes:

Annex A: Prudential Indicators 2022/23

List of Abbreviations Used in this Report

CFR - Capital Financing Requirement

CIPFA - Chartered Institute of Public Finance & Accountancy

CPI - Consumer Price Index

CYC – City of York Council

DLUHC - Department for Levelling Up, Housing and Communities

MPC - Monetary Policy Committee

MRP - Minimum Revenue Provision

PWLB - Public Works Loan Board

SONIA - Sterling Overnight Index Average





Agenda Item

Audit and Governance Committee

19 July 2023

Report of the Chief Finance Officer (S151 officer)

Mazars Audit Progress Report

Summary

1. The paper attached at Annex A is the Audit Progress Report from Mazars which provides an update on the 2021/22 audit, a summary of the planning for 2022/23, and a list of national publications.

Background and Analysis

- 2. The report covers:
 - a. Update on the 2021/22 audit
 - b. Planning for the 2022/23 audit
 - c. National Publications

Options

3. Not applicable.

Corporate Priorities

4. The report contributes to the overall effectiveness of the Council's governance and assurance arrangements.

Implications

5. There are no financial, HR, equalities, legal, crime and disorder, IT or property implications arising from this report.

Risk Management

6. The Council will fail to comply with legislative and best practice requirements to provide for a proper audit of the Council if it does not consider this report.

Recommendations

- 7. Members are asked to
 - (a) Note the matters set out in the Audit Progress Report presented by the external auditor

Reason

To ensure the proper consideration of the progress of the external auditor in respect of the annual audit of accounts and review of the council's arrangements for ensuring value for money.

Contact Details

01904 551170

Author: Chief Officer responsible for the

report:

Emma Audrain Debbie Mitchell

Technical Accountant Chief Finance Officer (S151 officer)

Report X Date 6/7/23
Approved

Wards Affected: All

For further information please contact the author of the report

Background Papers:

None


Annex:

Annex A – Mazars Audit Progress Report

Audit Progress Report

City of York Council

Audit Committee July 2023





- 1. Audit Progress and Audit Planning
- 2. National publications

01

Section 01:

Audit Progress and Audit Planning

Audit progress – 2021/22 Audit

Purpose of this report

This report provides the Audit and Governance Committee with:

- an update on the status of the 2021/22 Audit:
- a summary of the proposed timings for the 2022/23 audit work; and
- a summary of recent national reports and publications for your information (section 2).

2021/22 Audit

Financial Statements audit

Since the last meeting of the Committee an additional issue emerged which is relevant to the 2021/22 draft financial statements because actuaries carrying out the Pension of Fund triennial valuations informed employers that their work in updating membership and other assumptions has received in the committee and additional issue emerged which is relevant to the 2021/22 draft financial statements because actuaries carrying out the Pension of Fund triennial valuations informed employers that their work in updating membership and other assumptions has received in the committee and additional issue emerged which is relevant to the 2021/22 draft financial statements because actuaries carrying out the Pension of European Committee and Commi valuation reports used to prepare the 2021/22 draft financial statements. Mazars decided to delay completion of 2021/22 Audit Opinions until this matter has been resolved. We have now agreed a resolution the Council obtained an updated actuarial report as at 31 March 2022. The updated report confirms the movement of the defined benefit position is material. The Council has prepared updated accounts and we aim to carry out our audit procedures in July 2023. We have also contacted the North Yorkshire Pension Fund auditor and asked for the audit findings following their review of the revised membership data which we require to complete our work.

We will report the results of all our outstanding work in our Follow-up Letter which we will issue at the conclusion of the audit.

Value for money arrangements

We plan to report our work on the Council's arrangements for 2021/22 upon completion of our financial statements audit and submit our Auditor's Annual Report to the meeting of the Audit & Governance Committee in September.

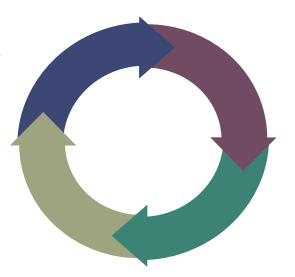
Audit Planning - 2022/23 Audit

Planning and risk assessment (July and August 2023)

- Planning visit and developing our understanding of the Council
- Initial opinion and value for money risk assessments
- Considering proposed accounting treatments and accounting policies
- Developing the audit strategy and planning the audit work to be performed
- Agreeing timetable and deadlines
- Risk assessment analytical procedures
- Determination of materiality

Completion (October 2023)

- Final review and disclosure checklist of financial statements
- Final quality control reviews
- · Agreeing content of letter of representation
- Issuing Audit Completion Report to those charged with governance
- Reviewing subsequent events
- · Signing the auditor's report



Key business processes and IT (August 2023)

- Documenting systems and controls
- Performing walkthroughs
- Interim controls testing including tests of IT general controls and application controls
- Issue Audit Strategy Memorandum.

Fieldwork (August – October 2023)

- Reviewing draft financial statements
- Reassessment of audit plan and revision if necessary
- Executing the strategy starting with significant risks and high risk areas
- Reviewing assurances provided by 3rd party service organisations
- Communicating progress and issues
- Clearance meeting
- Completing Value for Money (VFM) risk assessment

Audit Planning - 2022/23 Audit

Upon completion of our risk assessment, we will identify risks relevant to the audit of financial statements. The risks that we identify are categorised as significant, enhanced or standard. The definitions of the level of risk rating are given below:

Significant risk

A significant risk is an identified and assessed risk of material misstatement that, in the auditor's judgment, requires special audit consideration. For any significant risk, the auditor shall obtain an understanding of the entity's controls, including control activities relevant to that risk.

Enhanced risk

An enhanced risk is an area of higher assessed risk of material misstatement at audit assertion level other than a significant risk. Enhanced risks require additional consideration but does not rise to the level of a significant risk, these include but may not be limited to:

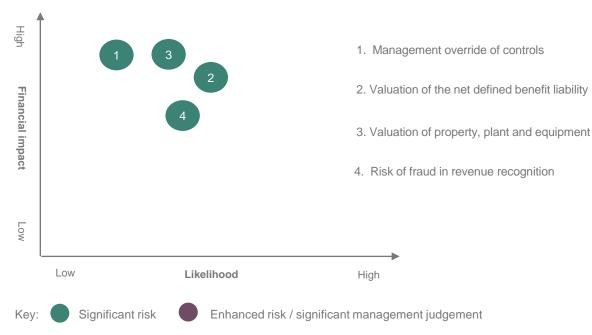
- key areas of management judgement, including accounting estimates which are material but are not considered to give rise to a significant risk of material misstatement; and
- other audit assertion risks arising from significant events or transactions that occurred during the period.

Standard risk

This is related to relatively routine, non-complex transactions that tend to be subject to systematic processing and require little management judgement. Although it is considered that there is a risk of material misstatement (RMM), there are no elevated or special factors related to the nature, the likely magnitude of the potential misstatements or the likelihood of the risk occurring.

Summary risk assessment (expected risks)

The summary risk assessment, illustrated in the table below, highlights those risks which we expect to be significant and other enhanced risks in respect of the Council.



We will refresh our risk assessment following our initial planning meetings with finance officers and completion of out audit planning work.



02

Section 02:

National publications

Р	ublication/update	Key points	
National Audit Office (NAO)			
1	Good practice in annual reporting	The NAO published an interactive guide that provides examples of good practice in annual reporting.	
2	Tackling Fraud and Corruption in Government	This report sets out the recent trends from NAO audits and reports, reviews how well-placed government is to understand and tackle fraud and corruption across government and sets out insights from their work and engagement with experts on what more government can do to better prevent fraud and corruption.	
3	Digital Transformation	This report evaluates government's approach to addressing the underlying issues of why past attempts at digital transformation have run into problems.	
Department for Levelling Up, Housing and Communities Department consultation - public inspection of Category 1 - The Department for Levelling Up, Housing & Communities (DLUHC) is requesting views on the current deadline for category 1			
ŀ	Department consultation – public inspection of Category 1 authority accounts 2022/23	The Department for Levelling Up, Housing & Communities (DLUHC) is requesting views on the current deadline for category 1 authorities to make their draft accounts available for public inspection.	
5	Levelling up enquiry on Local Audit	The Levelling Up, Housing and Communities Committee has launched an inquiry into financial reporting and audit, examining a range of issues relating to the purpose and understanding of local audit and the impact of local authority accounts and audit findings.	
Other			
3	ICAEW Vision for Local Audit	The Institute for Chartered Accountants in England and Wales (ICAEW) has published its vision for local audit to accompany the recent publication of a Memorandum of Understanding (MoU) between the Department of Levelling Up, Housing and Communities (DLUHC) and the Financial Reporting Council (FRC).	
7	Public Interest Report – Croydon Council	Following the publication of a public interest report in October 2020, Croydon Council commissioned local government expert Richard Penn, through the Local Government Association to compile an independent report on the issues at the council.	
3	Local Leadership Framework for Councillors	The purpose of this framework is to support councillors in their local leadership role as they work with local communities to make a difference. It includes suggestions, prompts and further resources.	



Page 219

NATIONAL PUBLICATIONS

National Audit Office

1. Good practice in Annual Reporting – February 2023

The NAO has published an <u>interactive guide</u> that provides examples of good practice in annual reporting, drawing on examples from the public sector and other organisations shortlisted for the Building Public Trust Awards, which recognise trust and transparency in corporate reporting.

The guide draws on examples of good practice for annual reporting from organisations who are leading the way in this area. These examples are grouped by the sections of an annual report:

- Strategy
- Risk
- Operations
- Governance
- Measures of success
- Financial performance
- External factors

It also provides further examples where bodies have made their reports easier to understand with the use of graphics, clear and accessible language and signposting. The list is not definitive, but the NAO hopes it provides ideas for all bodies in both the public and private sector to think about as they plan their annual reporting for 2022-23.

NATIONAL PUBLICATIONS

National Audit Office

2. Tackling Fraud and Corruption against Government – March 2023

Since the start of the COVID-19 pandemic, government has recorded a higher level of fraud in the accounts we audit. This reflects the nature of the government's response to the pandemic, including the rapid implementation of large new spending and loan programmes that came with an unusually high risk of fraud.

This report sets out the recent trends from NAO audits and reports, reviews how well-placed government is to understand and tackle fraud and corruption across government and sets out insights from their work and engagement with experts on what more government can do to better prevent fraud and corruption.

The report follows NAO previous work which found government did not have a good understanding of fraud before the pandemic. In NAO's 2016 <u>Fraud landscape review</u>, they found a large disparity between the level of fraud and error that the UK government reports and the level reported in other countries and the private sector. NAO also found there were few incentives for departments to record and report the true scale of potential fraud; a lack of data or metrics to evaluate performance in detecting and preventing fraud; and mixed capability across departments to tackle fraud.

The report can be found at the following link:

https://www.nao.org.uk/reports/tackling-fraud-and-corruption-against-government/

3. Digital Transformation in Government – Addressing the Barriers - March 2023

This report evaluates government's approach to addressing the underlying issues of why past attempts at digital transformation have run into problems. NAO focus on the approach to transforming government, how the Central Digital and Data Office, its Roadmap and departmental leaders will support and promote this, and whether senior business leaders across government have a suitable level of digital capability.

The report can be found at the following link:

https://www.nao.org.uk/reports/digital-transformation-in-government-addressing-the-barriers/



NATIONAL PUBLICATIONS

Department for Levelling Up, Housing and Communities

4. Department Consultation on public inspection of Category 1 authority accounts 2022/23 – February 2023

In March 2021 The Accounts and Audit (Amendment) Regulations 2021 amended the requirements about when accounts must be made available for public inspection for the 2020/21 and 2021/22 accounts, and provided that the period for the exercise of public rights needed to commence on or before the first working day in August in the following financial year.

For 2022/23, the statutory requirement for category 1 authorities is to make accounts available for public inspection for a period that includes the first 10 working days of June, effectively requiring them to be published by 31 May at the latest.

The Government is minded for this deadline to remain in place, but is interested in hearing stakeholders views via a short consultation.

https://consult.levellingup.gov.uk/redmond-response-team/request-for-views-draft-accounts-deadline/

5. Levelling Up Committee launches inquiry on local audit – March 2023

The Levelling Up, Housing and Communities Committee has launched an inquiry into financial reporting and audit, examining a range of issues relating to the purpose and understanding of local audit and the impact of local authority accounts and audit findings.

The inquiry will scrutinise the role of audit in local accountability and democracy and the extent to which accounts provide a clear picture of the financial sustainability and resilience of a local authority.

The inquiry is also likely to explore how local authority financial reporting could be made more accessible, the role of local audits in acting as 'red flag' for action by councils to address financial issues, and how auditors in local government could work together to share best practice.

The Committee welcomes written evidence on the terms of reference, which fall under the following headings:

- Users and uses of local authority accounts and audit
- Understandability and accessibility of local authority accounts and audit
- Making local authority accounts meet the needs of users better
- Addressing findings in audits and sharing best practice

https://committees.parliament.uk/work/7348/financial-reporting-and-audit-in-local-authorities/news/186485/levelling-up-committee-launches-inquiry-on-local-audit/



NATIONAL PUBLICATIONS ICAEW

6. ICAEW Publishes its Vision for Local Audit – March 2023

The Institute for Chartered Accountants in England and Wales (ICAEW) has published its vision for local audit to accompany the recent publication of a Memorandum of Understanding (MoU) between the Department of Levelling Up, Housing and Communities (DLUHC) and the Financial Reporting Council (FRC).

The ICAEW welcomes the MoU, which covers the role of the 'shadow' system leader for local audit pending the establishment of the Audit, Reporting and Governance Authority (ARGA). The ICAEW also believes more needs to be done urgently if the local financial reporting and audit crisis is to be resolved.

The ICAEW's vision for local audit is designed to prompt discussion, identifying a series of challenges the ICAEW believes need to be overcome, and actions it supports to address those challenges. These are grouped into the following areas:

- Improve financial reporting to enhance transparency and accountability
- Deliver high-quality local audits on a timely basis
- Strengthen financial management and governance
- Reform finances to ensure value for money and protect the public interest
- Build a thriving profession that is highly valued

https://www.icaew.com/insights/viewpoints-on-the-news/2023/mar-2023/ICAEW-publishes-its-vision-for-local-audit

NATIONAL PUBLICATIONS

Public Interest Report

7. Croydon Council Public Interest Report – February 2023

Following the publication of a public interest report in October 2020, Croydon Council commissioned local government expert Richard Penn, through the Local Government Association to compile an independent report on the issues at the council. His report, completed in March 2021, but only just published in February 2023 found that the dysfunctional leadership and poor governance arrangements contributed to the authority's financial collapse.

Fairfield Hall is an arts, entertainment and conference centre situated in Croydon. Refurbishment of this building was agreed by Croydon Council and work was undertaken between June 2016 and September 2019. It was delivered late and cost substantially more than the original £30m budget agreed by cabinet. Originally a Value for Money review, this became a Report in the Public Interest by their Internal Auditors Grant Thornton which highlighted failings of financial control and governance of this project.

The report found that the 'governance gaps' at the time 'prevented scrutiny and challenge that may have allowed corrective action to have been taken.' The report found that the statutory officers and chief officers throughout the time of the refurbishment failed to fulfil their statutory duties. All have since left the council. An action plan will be put in place to address the recommendations arising from this report.

This has led the Council putting in place new measures to address the findings. The Council has overhauled and strengthened its financial, legal, decision-making and other appropriate process and through its Crowden Benevice Plan is greating a new culture of good decision making transparency, accountability, and value for manay. governance processes, and through its Croydon Renewal Plan is creating a new culture of good decision-making, transparency, accountability, and value for money.

It also led the council to undertake an external independent review of its companies and company structures. Following that review, the council's intention is to wind down its 2000 its companies and company structures. development company Brick by Brick once it has completed its outstanding building work. The Fairfield Halls refurbishment contracts were taken back under direct Council •• control. The full report, which includes a number of lessons that other Councils can learn from, can be seen here:

https://www.crovdon.gov.uk/council-and-elections/budgets-and-spending/reports-and-reviews/report-public-interest-fairfield-halls

NATIONAL PUBLICATIONS

Public Interest Report

8. Local Leadership Framework for Councillors - March 23

The purpose of this framework is to support councillors in their local leadership role as they work with local communities to make a difference. It includes suggestions, prompts and further resources.

The framework builds on the roles and skills set out in 'The 21st-century Councillor' research report – which sets out seven key future roles for councillors. These show how councillors are adapting to a series of new challenges such as perma-austerity, evolving citizen expectations, new technologies, different scales of working and the changing organisation of public services at local level. The leadership skills in this framework will enable councillors to fulfil the 'seven roles of the 21st-century councillor', identified in the research report namely:

- steward of place working across the local area in partnership with others
- advocate acting to represent the interests of all citizens
- buffer seeking to mitigate the impact of austerity on citizens
- sensemaker translating a shift in the role of public services and the relationship between institutions and citizen
- catalyst enabling citizens to do things for themselves, having new conversations about what is now possible
- entrepreneur working with citizens and partners to encourage local vitality and identify creative new solutions
- orchestrator helping broker relationships, work with partners and develop new connections.

https://www.local.gov.uk/publications/local-leadership-framework-councillors#about-this-framework



Contact

Mazars

Partner: Mark Kirkham Manager: Mark Outterside

Email: Mark.Kirkham@mazars.co.uk Email: Mark.Outterside@mazars.co.uk

Mazars is an internationally integrated partnership, specialising in audit, accountancy, advisory, tax and legal services*. Operating in over 90 countries and territories around the world, we draw on the expertise of 40,400 professionals – 24,400 in Mazars' integrated partnership and 16,000 via the Mazars North America Alliance – to assist clients of all sizes at every stage in their development.

*where permitted under applicable country laws.

www.mazars.com

Follow us:

LinkedIn:

www.linkedin.com/company/Mazars

Twitter:

www.twitter.com/MazarsGroup

Facebook:

www.facebook.com/MazarsGroup

Instagram:

www.instagram.com/MazarsGroup

WeChat:

ID: Mazars



This page is intentionally left blank



AUDIT AND GOVERNANCE COMMITTEE

19 July 2023

Report of the Director of Governance

Report of the Monitoring Officer

Summary

1. To update the committee on any significant issues considered by the Monitoring Officer.

Background

- 2. This report is part of a regular update for the Audit and Governance Committee, in relation to any significant governance issues which have arisen since the last update, and any other issues which it is considered the Committee benefit from being aware of.
- The Monitoring Officer is pleased to report that, in his view, no significant governance issues have arisen since the previous meeting of the Committee. The Monitoring Officer continues to deal with any issues referred to him in accordance with his delegated powers.
- 4. The Monitoring Officer can also confirm that he is in the early stages of a review of the Constitution and hopes that some proposed amendments will be brought to the Committee's September meeting, for consideration by the Committee (particularly relating to the Council Procedure Rules, and the Public Participation Protocol. The Monitoring Officer would, however, welcome suggestions from the Committee as to any other areas of the Constitution which they consider would benefit from fresh consideration, together with the Committee's views on the aforementioned Council Procedure Rules and Public Participation Protocol.
- 5. Finally, the Committee may recall that, following the receipt of the LGA's Assurance Report in February this year, a commitment was given to review and develop a learning programme to implement the recommendations within that report.

- 6. To that end, the Monitoring Officer has asked the Assistant Director of Policy and Strategy to develop a cultural change programme, which will help to deliver the necessary change, improve relations between Members and Officers, and thereby provide reassurance to the LGA that it has been heard.
- 7. It is anticipated that the programme will cover the following issues:
 - Build stronger relationships by understanding expectations;
 - Define the culture you want to see;
 - Communicate the change;
 - Lead by example;
 - Embed training and support; and
 - Align systems and processes.
- 8. This will become part of the ongoing Members Induction and training process, and should Members be satisfied with the above 'direction of travel', a more detailed report will be brought to the September meeting of the Committee.

Implications

Financial – None directly arising from this report.

Human Resources (HR) – None directly arising from this report.

Equalities – None directly arising from this report.

Legal – None directly arising from this report.

Crime and Disorder, Information Technology and Property – None directly arising from this report, although Members will note that the approach to providing common IT equipment to all Members following the elections, previously endorsed by Committee, will have resource implications which have been factored into the delivery programme.

Recommendations

- 9. It is recommended that Members:
 - a) note the contents of the report;
 - provide any suggested topics for Constitutional amendments;
 and
 - c) note and agree the 'direction of travel' in relation to the cultural change programme suggested by the LGA.

Reasons for the Recommendation

10. To assist the Monitoring Officer in his consideration of the review of the Constitution, and to provide guidance to the Assistant Director of Policy and Strategy in relation to the cultural change programme recommended by the LGA.

Options

11. Members may choose to note or not note the contents of the report, may suggest areas of the Constitution to be reviewed, and may choose to approve or not approve the proposed 'direction of travel' for the cultural change programme.

Author and Chief Officer Bryn Roberts, Director of Governance responsible for the report: and Monitoring Officer

Report X Date 6 January 2023

Wards Affected: List wards or tick box to indicate all X

For further information please contact the author of the report

Background Papers:

None

Annexes:

None



Audit & Governance Committee – work plan

Training/briefing events will be held at appropriate points in the year to support members in their role on the Committee.

Theme	Item	Lead officers	Scope
19 th July			
Governance	Corporate Governance Report	CYC Lorraine Lunt	To provide Members with an update on corporate governance including issues.
Governance	Report of the Monitoring Officer	CYC Bryn Roberts	
Veritau (internal audit / counter fraud)	Annual report of the head of internal audit	Veritau Max Thomas/ Richard Smith	This will include the annual reporting of any findings in respect of settlement agreements entered into by the Council.
Veritau (internal audit / counter fraud)	Annual counter fraud report	Veritau Max Thomas/ Richard Smith	A summary of counter fraud work and outcomes for 2022/23
Finance	Draft Accounts	CYC Debbie Mitchell/Emma Audrain	
Finance	Treasury Management Outturn	CYC Debbie Mitchell	
External Audit	Mazars Audit Progress (if required)	Mazars Mark Kirkham	Update report from external auditors detailing progress in delivering their responsibilities as the Council's external auditors.
27 th September			
Veritau (internal audit / counter fraud)	Internal audit & counter fraud progress report	Veritau Max Thomas/ Richard Smith	An update on progress made in delivering the internal audit work plan for 2022/23 and on current counter fraud activity.
Governance	Report of the Monitoring Officer	CYC Bryn Roberts	
Risk	Key Corporate Risks monitor 1	CYC	Update on Key Corporate Risks (KCRs)

		Helen Malam	
29 th November			
Governance	Corporate Governance Report	<u>CYC</u>	To provide Members with an update on corporate
		<u>Lorraine Lunt</u>	governance including issues.
Governance	Progress against the Action Plan	<u>CYC</u>	
		Bryn Roberts	
Veritau (internal audit /	Internal audit & counter fraud	<u>Veritau</u>	An update on progress made in delivering the
counter fraud)	progress report	Max Thomas/ Richard	internal audit work plan for 2022/23 and on
		<u>Smith</u>	current counter fraud activity.
External Audit	Audit Completion Report	<u>Mazars</u>	
		Mark Kirkham	
Finance	Final Accounts	CYC	Date subject to External Audit.
		Debbie Mitchell/Emma	
		<u>Audrain</u>	
Finance	Treasury Management Outturn	<u>CYC</u>	
		Debbie Mitchell	
Risk	Key Corporate Risks monitor 2	CYC	Update on Key Corporate Risks (KCRs)
		Helen Malam	
31 st January			
Veritau (internal audit /	Consultation on the annual audit	<u>Veritau</u>	To seek the committee's view on priorities for
counter fraud)	work programme	Max Thomas/ Richard	audit work in 2024/25.
		<u>Smith</u>	
Veritau (internal audit /	Annual review of the counter	<u>Veritau</u>	To present the findings of the annual review of
counter fraud)	fraud framework	Max Thomas/ Richard	the counter fraud framework and risk
		<u>Smith</u>	assessment, and seek comments on any updates
			needed to counter fraud and related policies.
Finance	Treasury Management Strategy	CYC	
		Debbie Mitchell	
Governance	Report of the Monitoring Officer	<u>CYC</u>	
		Bryn Roberts	
Risk	Key Corporate Risks monitor 3	CYC	Update on Key Corporate Risks (KCRs)
		Helen Malam	
20 th March 2024			

_			
Governance	Corporate Governance Report	CYC	To provide Members with an update on corporate
		Lorraine Lunt	governance including issues.
Veritau (internal audit /	Approval of indicative annual	<u>Veritau</u>	To seek approval for the 2024/25 internal audit
counter fraud)	internal audit programme and	Max Thomas/ Richard	work programme, and the counter fraud plan.
	counter fraud plan	<u>Smith</u>	
Veritau (internal audit /	Internal audit & counter fraud	<u>Veritau</u>	An update on progress made in delivering the
counter fraud)	progress reports	Max Thomas/ Richard	internal audit work plan for 2023/24 and on
		<u>Smith</u>	current counter fraud activity.
May 2024			
Governance	Corporate Governance Report	CYC	To provide Members with an update on corporate
		Lorraine Lunt	governance including issues.
Risk	Key Corporate Risks monitor 4	CYC	Update on Key Corporate Risks (KCRs)
		Helen Malam	

This page is intentionally left blank



Agenda Item

Audit and Governance Committee

19 July 2023

Report of the Head of Internal Audit

Annual Report of the Head of Internal Audit and Annual Counter Fraud Report

Summary

This report includes the Annual Report of the Head of Internal Audit, which summarises internal audit work undertaken in 2022/23 and provides an opinion on the overall adequacy and effectiveness of the council's framework of governance, risk management and internal control. An annual report summarising counter fraud activity and performance is also included.

Background

- The work of internal audit is governed by the Public Sector Internal Audit Standards (PSIAS) and the council's audit charter. These require the Head of Internal Audit to bring an annual report to the Audit and Governance Committee. The report must include an opinion on the adequacy and effectiveness of the council's framework of governance, risk management and control. The annual report is included at annex 1 to this report.
- Internal audit services are provided to the council by Veritau, which also provides a counter fraud service. An annual report setting out counter fraud activity and performance is also included as part of this report and is included at annex 2.
- 4 Appendix B of Annex 1 includes a summary of findings from recently finalised internal audit work. The audit reports listed in appendix B are included as additional exempt annexes to this report.

Consultation

5 Not relevant for the purpose of the report.

Options

6 Not relevant for the purpose of the report.

Analysis

7 Not relevant for the purpose of the report.

Council Plan

8 The work of internal audit helps the council achieve its objectives by evaluating and promoting improvement in the effectiveness of risk management, control and governance processes.

Implications

- 9 There are no implications to this report in relation to:
 - Finance
 - Human Resources (HR)
 - Equalities
 - Legal
 - Crime and Disorder
 - Information Technology (IT)
 - Property

Risk Management Assessment

10 The council will not comply with proper practice for internal audit if the results of audit work are not reported to senior management and the Audit and Governance Committee.

Recommendation

- 11 Members are asked to:
 - (a) note the results of internal audit and counter fraud work undertaken.

Reason

To enable members to consider the implications of internal audit findings, and inform their assessment of the effectiveness of counter fraud arrangements.

(b) note the opinion of the Head of Internal Audit on the adequacy and effectiveness of the council's framework of governance, risk management and internal control.

Reason

To enable members to consider the implications of internal audit findings.

(c) note the outcome of the Quality Assurance and Improvement Programme and the confirmation that the internal audit service conforms with Public Sector Internal Audit Standards.

Reason

To enable members to consider the opinion of the Head of Internal Audit.

(d) note that no significant control weaknesses have been identified by internal audit during the year which are relevant to the preparation of the Annual Governance Statement.

Reason

To enable the Annual Governance Statement to be prepared.

Contact Details

Author: Chief Officer responsible for the report:

Max Thomas Head of Internal Audit Veritau Limited 01904 552940 Bryn Roberts
Director of Governance
Telephone: 01904 555521

Report Approved



Date 7 July 2023

Specialist Implications Officers

Not applicable

Wards Affected: Not applicable

All ,

For further information please contact the author of the report

Background Papers

None

Annexes


- Annex 1 annual Head of Internal Audit report
- Annex 2 annual counter fraud report
- Exempt annex 3 Commercial procurement and compliance internal audit report
- Exempt annex 4 Sundry debtors internal audit report
- Exempt annex 5a Savings plans internal audit report
- Exempt annex 5b Savings plans (annex 2 to audit report)
- Exempt annex 6 Creditors internal audit report
- Exempt annex 7 Main accounting system internal audit report

ANNUAL HEAD OF INTERNAL AUDIT REPORT

19 July 2023

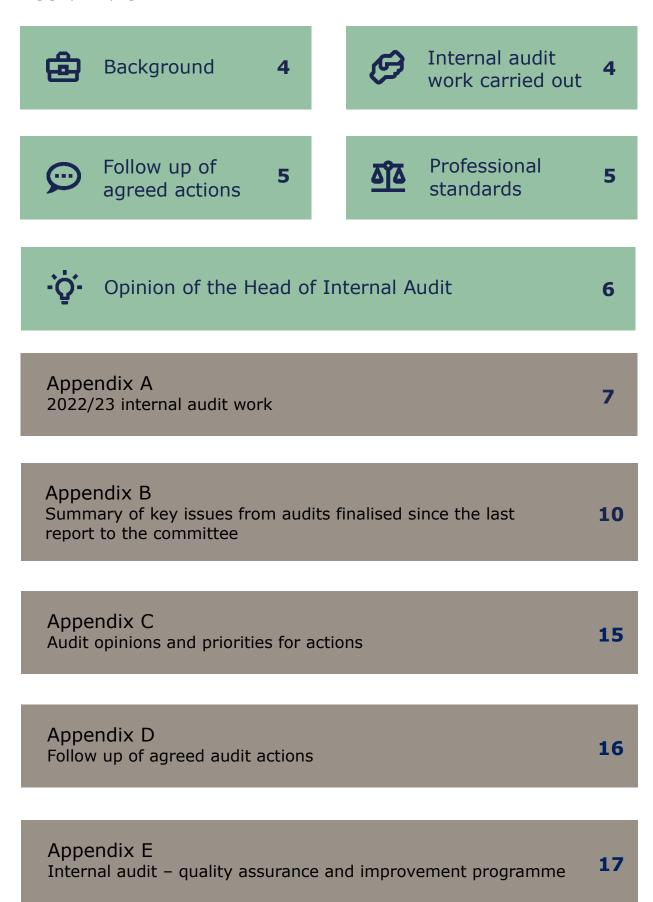
ANNEX 1







CONTENTS





Appendix F Exit Payments

25



Connor Munro Assistant Director - Audit Assurance



Max Thomas Head of Internal Audit

Circulation list: Members of the Audit and Governance Committee



- The work of internal audit is governed by the Public Sector Internal Audit Standards (PSIAS) and the council's audit charter. These require the Head of Internal Audit to bring an annual report to the Audit and Governance Committee. The report must include an opinion on the adequacy and effectiveness of the council's framework of governance, risk management and control. The report should also include:
 - (a) any qualifications to the opinion, together with the reasons for those qualifications (including any impairment to independence or objectivity)
 - (b) any particular control weakness judged to be relevant to the preparation of the annual governance statement
 - (c) a summary of work undertaken to support the opinion, including any reliance placed on the work of other assurance bodies
 - (d) an overall summary of internal audit performance and the results of the internal audit service's quality assurance and improvement programme, including a statement on conformance with the PSIAS.



INTERNAL AUDIT WORK CARRIED OUT IN 2022/23

- Throughout 2022/23 audit work has continued to be prioritised based on risk and the need to provide coverage of the council's framework of governance, risk management and control. This has seen audits drop out of the work programme and others added as risks and priorities have changed and as our understanding of key systems of internal control has developed.
- We have also continued to promote good governance, provide advice and support, and make recommendations to management to help improve controls. We have met with the Chief Finance Officer, Monitoring Officer, directorate senior management teams and other officers on a regular basis to help identify and address governance issues and concerns, and to ensure audit work has remained targeted towards key areas.
- The results of completed audit work have been reported to service managers and relevant chief officers during the course of the year. In addition, summaries of all finalised audit reports have been presented to this committee as part of regular progress reports.
- A summary of internal audit work undertaken during the year and relevant to the opinion is contained in appendix A. This appendix also shows other work undertaken by the internal audit team to support the council during 2022/23.
- At the time of writing, five audits have been finalised since the previous report to this committee. A further nine audit reports have been issued to the responsible officers but remain in draft. We expect these audits to be finalised over the next 3-4 weeks. Seven other audits which started in 2022/23 are ongoing due to some slippage in delivery of the work programme. We anticipate that the outcome of these audits will be reported to the next meeting of this committee.



- Appendix B provides details of the key findings arising from internal audit assignments completed, that we have not previously reported to the committee. Final reports listed in appendix B are included as exempt annexes to this report.
- 8 Appendix C provides an explanation of our assurance levels and priorities for management action

FOLLOW UP OF AGREED ACTIONS

All actions agreed with services as a result of internal audit work are followed up to ensure that issues are addressed. As a result of this work we are generally satisfied that sufficient progress is being made to address the control weaknesses identified in previous audits. A summary of the current status of follow up activity is included at appendix D.

PROFESSIONAL STANDARDS

- In order to comply with Public Sector Internal Audit Standards (PSIAS) the Head of Internal Audit is required to develop and maintain an ongoing quality assurance and improvement programme (QAIP). The objective of the QAIP is to ensure that working practices continue to conform to professional standards. The results of the QAIP are reported to the committee each year as part of the annual report. The QAIP consists of various elements, including:
 - maintenance of a detailed audit procedures manual and standard operating practices
 - ongoing performance monitoring of internal audit activity
 - regular customer feedback
 - training plans and associated training and development activities
 - periodic self-assessments of internal audit working practices (to evaluate conformance to the standards)
- 11 External assessments must be conducted at least once every five years by a qualified, independent assessor or assessment team from outside the organisation. The most recent external assessment of Veritau internal audit working practices was undertaken in November 2018¹. This concluded that Veritau internal audit activity generally conforms to the PSIAS².
- 12 Another external assessment is due. Veritau has commissioned the Chartered Institute of Internal Auditors to carry out an assessment in summer 2023. The work will be undertaken in July and August. The results

² PSIAS guidance suggests a scale of three ratings, 'generally conforms, 'partially conforms' and 'does not conform'. 'Generally conforms' is the top rating.



¹ Reported to the Audit and Governance committee in February 2019.

- of the assessment will be reported to the Audit and Governance Committee when completed.
- 13 The outcome of the recently completed self-assessment demonstrates that the service continues to generally conform to the PSIAS, including the Code of Ethics and the Standards. Further details of the QAIP are given in appendix E.
- 14 The Internal Audit Charter sets out how internal audit at the council will be provided in accordance with the PSIAS. The Charter is reviewed on an annual basis and any proposed changes are brought to the Audit and Governance Committee. No changes are proposed at this time.



OPINION OF THE HEAD OF INTERNAL AUDIT

- 15 The overall opinion of the Head of Internal Audit on the framework of governance, risk management and control operating at the council is that it provides Reasonable Assurance.
- The opinion given is based on work that has been undertaken directly by internal audit, and on the cumulative knowledge gained through our ongoing liaison and planning with officers. No reliance was placed on the work of other assurance providers in reaching this opinion, and there are no significant control weaknesses which, in the opinion of the Head of Internal Audit, need to be considered for inclusion in the Annual Governance Statement.



APPENDIX A: INTERNAL AUDIT WORK IN 2022/23

Final reports issued

Audit	Reported to Committee	Opinion
Commercial procurement and compliance	July 2023	Substantial Assurance
Sundry debtors	July 2023	Substantial Assurance
Savings plans	July 2023	Reasonable Assurance
Ordering and creditor payments	July 2023	Substantial Assurance
Main accounting system	July 2023	Substantial Assurance
Physical information security (satellite sites)	March 2023	Reasonable Assurance
Physical information security (West Offices and Hazel Court)	March 2023	Reasonable Assurance
Payroll (schools)	March 2023	Substantial Assurance
Absence management (schools)	March 2023	Reasonable Assurance
ICT asset management	March 2023	Reasonable Assurance
Complaints, concerns, comments and compliments	March 2023	Reasonable Assurance
Commercial waste (follow-up)	March 2023	No Opinion Given
100-hour short breaks	March 2023	No Opinion Given
Council tax support and housing benefit	November 2022	Substantial Assurance
Poppleton Road Primary School	November 2022	Reasonable Assurance
Contract management – GLL Community Stadium & Leisure	November 2022	Reasonable Assurance
Safety Advisory Group (SAG) governance	June 2022	Reasonable Assurance
Fishergate Primary School	June 2022	Reasonable Assurance
Highways CDM (construction, design and management) regulations	June 2022	Reasonable Assurance



Audits in progress

Audit	Status
Jewson managed stores contract	Draft
Council tax and NNDR	Draft
Insurance arrangements	Draft
Public Health – procurement and contract management	Draft
Risk management	Draft
Health and safety (premises risk assessments)	Draft
Housing rents (inc. data quality)	Draft
York Climate Change Strategy: governance	Draft
CCTV: Surveillance Camera Code of Practice	Draft
Schools themed audit: SFVS	In progress
Teckal company governance: Make it York	In progress
ICT remote access	In progress
Parking	In progress
Data security incident management	In progress
Schools themed audit: SEN funding	In progress
Foster carer payments	In progress

Other work completed in 2022/23

Internal audit work has been undertaken in a range of other areas during the year, including those listed below.

- Follow up of agreed actions
- Grant certification work:
 - Scambusters
 - o West Yorkshire Plus Transport Fund and Transforming Cities Fund
 - Contain Outbreak Management Fund
 - Test and Trace Support Payment Scheme
 - Supporting Families Programme (September 2022, December 2022, March 2023 returns)
 - Green Homes Grant LAD 1B
 - o Green Homes Grant LAD 2
 - UK Community Renewal Fund
 - Local Authority Test and Trace Support Payment Scheme



Internal audit work has been undertaken in a range of other areas during the year, including those listed below.

- o Public Health England Adult Weight Management Services Grant
- Provision of initial support and advice on the design of the UK Shared Prosperity Fund assurance framework, and consultation on future assurance requirements
- Section 31 Biodiversity Net Gain
- Assurance review of the ESFA subcontracting standards for post-16 providers
- Support and advice on health and safety related issues to CMT
- Completion of council-wide records management health check (via survey)
- Completion of analytics-led review of payroll system data integrity
- Completion of special severance payment review against the City of York Council Exit Guidance (more detail in appendix F)
- Fact-finding review relating to the administration of the council's food and fuel voucher scheme
- Completion of spot checks on additional payments to care workers, and reporting to the Adult Social Care & Integration DMT
- Review of the council's PDR policy framework and related guidance, training uptake, and appraisal completion rates
- Completion of spot-checking exercise relating to the administration of adults' direct payments
- Completion of consultation work on the system for booking of hire cars and the monitoring of their use
- Provision of support and advice:
 - Payroll deviance checking process
 - Processing of Yorwaste invoices
 - Responding to internal requests to amend supplier details



APPENDIX B: SUMMARY OF KEY ISSUES FROM AUDITS FINALISED SINCE THE LAST REPORT TO THE COMMITTEE

System/area	Opinion	Area reviewed	Date issued	Comments	Management actions agreed
Main accounting system	Substantial Assurance	This audit focused on the arrangements for the overall governance of the Civica Financials system and controls and risks relating to the general ledger.	March 2023	Adequate controls are in place to maintain the accuracy and integrity of Civica Financials and audit testing found these to be operating effectively. Some improvements could be made to the process for documenting approvals for transfers of budget between budget headings. At the time of the audit there was an unreconciled balance of £1.6m on the contractors building services control account. This was due to known	A log will be developed that to record approvals given for all budget transfers. Investigations into the cause of the discrepancies between Open Housing and Civica Financials will be completed and the balance of the control account BB801 will be cleared.
				issues with the interface between the new housing management system (Open Housing) and Civica Financials. Officers were aware of this issue and actively seeking a resolution.	
Creditors	Substantial Assurance	This audit involved reviewing the design and effectiveness of controls relating to the payment run process, file interfaces, user access management, and the	March 2023	A robust process is in place for conducting payment runs, with suitable checks, authorisations and supporting documentation available. However, there is no documented list of officers authorised to grant access	A number of actions were agreed with management to address the control weaknesses identified relating to



System/area	Opinion	Area reviewed	Date issued	Comments	Management actions agreed
		purchase-to-pay cycle. It also included a review of mandate fraud prevention controls and involved follow-up of actions agreed in the 2021/22 audit.		to the payment system. File interfaces were found to be accurate, complete and had received appropriate authorisation. There is a comprehensive procedure in place for making changes to creditor details that was put in place in April 2022 and updated again in October 2022. Sample testing of amendments to supplier accounts found this procedure to have been followed in all cases. Purchase orders, invoices and nonstandard payments were found to have received suitable approval. However, an issue was identified with how Civica Purchasing authorisation audit trail information is presented on system reports. A significant proportion of purchase orders were found to have been raised after the invoice date, indicating that orders are placed with suppliers prior to purchase orders being raised.	retrospective purchase ordering. These included reviewing the current purchase-to-pay policy, providing training and guidance to staff in purchasing roles, and reviewing business support's role in raising requisitions. The authority to approve access to the payment system will be documented and published on the intranet. The issue with inaccurate reporting of approving officer will be raised with Civica.



System/area	Opinion	Area reviewed	Date issued	Comments	Management actions agreed
Savings plans	Reasonable	The purpose of this audit was to provide assurance on processes involved in the development, monitoring and reporting of savings plans. Detailed testing was undertaken on four savings proposals from the Adult Social Care & Integration directorate and four from the Place directorate.	June 2023	At the start of the 2022/23 financial year there were no detailed plans in place to deliver any of the four savings proposals in the Adult Social Care & Integration directorate. Plans were developed during the year for three of the four proposals we reviewed. However, the delay in developing and implementing the plans meant that none would be delivered in full during 2022/23. At the time of the audit, there was still no clear plan in place to deliver the savings in Residential and Nursing Care. Monthly highlight reports are presented to Council Management Team which update senior management on progress in delivering savings plans within the directorate. No significant issues were noted with the Place directorate savings plans. All four were expected to achieve the savings target by the end of 2022/23. Savings plans are discussed as part of quarterly cost control meetings held with the Directorate Management Team.	From 2023/24, savings within Adult Social Care & Integration will be allocated to responsible officers. These officers will be expected to complete detailed 'Plans on a Page' to describe how the saving will be made and monitored. Plans to be reviewed regularly at the Finance & Performance Group, and progress reported to DMT and CMT. Mitigations will be considered if saving plans are not met. Project Manager – Social Care & Integration will oversee the directorate's programme of savings.



System/area	Opinion	Area reviewed	Date issued	Comments	Management actions agreed
Sundry debtors	Substantial Assurance	This audit involved reviewing controls in place to ensure that invoices are raised promptly and accurately, that income is correctly credited to customer accounts, that outstanding debt is subject to appropriate recovery action, and that debts are only written off once recovery efforts have been exhausted.	June 2023	All key processes in the management of sundry debt accounts were found to be working effectively. Invoices are raised promptly and the vast majority are accurate. However, some information was found to be missing from periodic invoice request forms. Appropriate procedures are in place to control the application of credits to debtor accounts. An automated process is in place for the allocation of payments to the correct debtor invoice. Daily checks are undertaken to identify unallocated payments, and match these to the correct debtor account. Bad debt and aged debt monitoring reports are being produced and reviewed regularly. Testing of outstanding debts found that appropriate recovery routes were being followed. All write-offs reviewed were appropriate and had received the correct level of approval.	Extra training will be provided to staff working in the Sundry Debtors team to avoid the Periodic Invoice Master errors identified during testing.
Commercial procurement	Substantial Assurance	This audit reviewed the arrangements in place within	June 2023	Three separate category plans are in place and maintained by the category	All category plans will be reviewed to ensure that they are



System/area	Opinion	Area reviewed	Date issued	Comments	Management actions agreed
and compliance		the commercial procurement service to oversee the procurement forward planning process. It also included a review of processes in place to approve waivers and to identify and respond to breaches of the Contract Procedure Rules (CPRs). In addition, the audit reviewed the council's preparedness for the changes to be introduced by the Procurement Bill.		managers. The plans help prioritise, resource and schedule procurement activity according to their function. Differences in format and use were noted between plans which made it difficult to verify whether they were all complete and up to date. A clear and documented process is in place for submitting and approving waivers. The process was correctly followed for waivers reviewed during the audit. The commercial procurement service proactively monitors spend each month to identify and challenge possible breaches of the CPRs. Work has started to prepare for the upcoming changes that will be brought about by the Procurement Bill but its expected implementation has slipped meaning that some preparations will need to wait until there is further clarity on the Bill's content.	consistent and contain all relevant information needed to prioritise, resource and schedule procurement activity across the council.



APPENDIX C: AUDIT OPINIONS AND PRIORITIES FOR ACTION

Audit opinions

Audit work is based on sampling transactions to test the operation of systems. It cannot guarantee the elimination of fraud or error. Our opinion is based on the risks we identify at the time of the audit.

Our overall audit opinion is based on 4 grades of opinion, as set out below.

Opinion	Assessment of internal control
Substantial assurance	Overall, good management of risk with few weaknesses identified. An effective control environment is in operation but there is scope for further improvement in the areas identified.
Reasonable assurance	Overall, satisfactory management of risk with a number of weaknesses identified. An acceptable control environment is in operation but there are a number of improvements that could be made.
Limited assurance	Overall, poor management of risk with significant control weaknesses in key areas and major improvements required before an effective control environment will be in operation.
No assurance	Overall, there is a fundamental failure in control and risks are not being effectively managed. A number of key areas require substantial improvement to protect the system from error and abuse.

Priorities	for actions
Priority 1	A fundamental system weakness, which presents unacceptable risk to the system objectives and requires urgent attention by management
Priority 2	A significant system weakness, whose impact or frequency presents risks to the system objectives, which needs to be addressed by management.
Priority 3	The system objectives are not exposed to significant risk, but the issue merits attention by management.



APPENDIX D: FOLLOW UP OF AGREED AUDIT ACTIONS

Where weaknesses in systems are found by internal audit, the auditors agree actions with the responsible manager to address the issues. Agreed actions include target dates and internal audit carry out follow up work to check that the issue has been resolved once these target dates are reached. Follow up work is carried out through a combination of questionnaires completed by responsible managers, risk assessment, and by further detailed review by the auditors where necessary. Where managers have not taken the action they agreed to, issues are escalated to more senior managers, and ultimately may be referred to the Audit and Governance Committee.

A total of 86 actions have been followed up. A summary of the priority of these actions and the directorate they relate to is included below.

Actions	Actions followed up				
Priority of actions actions followed up					
1	1				
2	44				
3	41				
Total	86				

Actions followed up by directorate					
Other (Customers, Governance, Finance, HR) Place Directorate Adult Social Care and Integration Children and Education					
0	1	0	0		
26	14	1	3		
18	8	3	12		
44	23	4	15		

Of the 86 agreed actions, 54 (63%) had been satisfactorily implemented and 20 (23%) had been superseded. The number of actions marked as superseded is higher than normal because a review of outstanding actions, dating back to the period of the Covid pandemic was undertaken. This review found that in some cases circumstances had changed significantly and the previous actions were no longer appropriate. In many cases control weaknesses were re-examined and new actions raised to address any issues that remained. These new actions will be followed up and reported in the usual way. In 12 cases (14%) the action had not been implemented by the target date and a revised date was agreed. This is done where the delay in addressing an issue will not lead to unacceptable exposure to risk and where, for example, the delays are unavoidable.



APPENDIX E: INTERNAL AUDIT - QUALITY ASSURANCE AND IMPROVEMENT PROGRAMME

1.0 Background

Ongoing quality assurance arrangements

Veritau maintains appropriate ongoing quality assurance arrangements designed to ensure that internal audit work is undertaken in accordance with relevant professional standards (specifically the Public Sector Internal Audit Standards). These arrangements include:

- ▲ the maintenance of a detailed audit procedures manual
- ▲ the requirement for all audit staff to conform to the Code of Ethics and Standards of Conduct Policy
- ▲ the requirement for all audit staff to complete annual declarations of interest
- ▲ detailed job descriptions and competency profiles for each internal audit post
- regular performance meetings
- ▲ regular 1:2:1 meetings to monitor progress with audit engagements
- ▲ induction programmes, training plans and associated training activities
- ▲ attendance on relevant courses and access to e-learning material
- ▲ the maintenance of training records and training evaluation procedures
- membership of professional networks
- ▲ agreement of the objectives, scope and expected timescales for each audit engagement with the client before detailed work commences (audit specification)
- ▲ the results of all audit testing and other associated work documented using the company's automated working paper system (Sword Audit Manager)
- ▲ file review by senior auditors and audit managers and sign-off at each stage of the audit process
- ▲ the ongoing investment in tools to support the effective performance of internal audit work (for example data interrogation software)
- post audit questionnaires (customer satisfaction surveys) issued following each audit engagement
- regular client liaison meetings to discuss progress, share information and evaluate performance

On an ongoing basis, completed audit work is subject to internal peer review by a Quality Assurance group. The review process is designed to ensure audit work is completed consistently and to the required quality standards. The work of the Quality Assurance group is overseen by an Assistant Director. Any key learning points are shared with the relevant internal auditors and audit managers. The Head of Internal Audit will also be informed of any general areas requiring improvement. Appropriate mitigating action will be taken where required (for



example, increased supervision of individual internal auditors or further training).

<u>Annual self-assessment</u>

On an annual basis, the Head of Internal Audit will seek feedback from each client on the quality of the overall internal audit service. The Head of Internal Audit will also update the PSIAS self-assessment checklist and obtain evidence to demonstrate conformance with the Code of Ethics and the Standards. As part of ongoing performance management arrangements, each internal auditor is also required to assess their current skills and knowledge against the competency profile relevant for their role. Where necessary, further training or support will be provided to address any development needs.

The Head of Internal Audit is also a member of various professional networks and obtains information on operating arrangements and relevant best practice from other similar audit providers for comparison purposes.

The results of the annual client survey, PSIAS self-assessment, professional networking, and ongoing quality assurance and performance management arrangements are used to identify any areas requiring further development and/or improvement. Any specific changes or improvements are included in the annual Improvement Action Plan. Specific actions may also be included in the Veritau business plan, internal audit strategy action plan, and/or individual personal development action plans. The outcomes from this exercise, including details of the Improvement Action Plan are also reported to each client. The results will also be used to evaluate overall conformance with the PSIAS, the results of which are reported to senior management and the board³ as part of the annual report of the Head of Internal Audit.

External assessment

At least once every five years, arrangements must be made to subject internal audit working practices to external assessment to ensure the continued application of professional standards. The assessment should be conducted by an independent and suitably qualified person or organisation and the results reported to the Head of Internal Audit. The outcome of the external assessment also forms part of the overall reporting process to each client (as set out above). Any specific areas identified as requiring further development and/or improvement will be included in the annual Improvement Action Plan for that year.

2.0 Customer Satisfaction Survey 2023

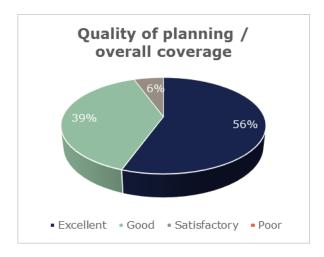
In March 2023 we asked clients for feedback on the overall quality of the internal audit service provided by Veritau. Where relevant, the survey also asked questions about counter fraud and information governance services. A total of 176 surveys (2022 – 154) were issued to senior managers in client organisations. A total of 19 responses were received representing a response



³ As defined by the relevant audit charter.

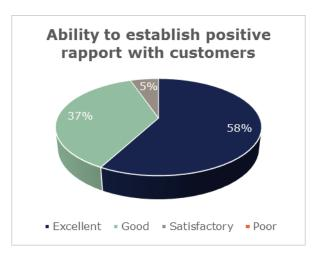
rate of 10.8% (2022 – 12%). Respondents were asked to rate the different elements of the audit process as either excellent, good, satisfactory or poor.

Respondents were also asked to provide an overall rating for the service. The results of the survey are set out in the charts below. These are presented as percentages, for consistency with previous years. However, it is recognised that the low number of respondents means that the percentage for each category is sensitive to small changes in actual responses (1 respondent represents about 5%).



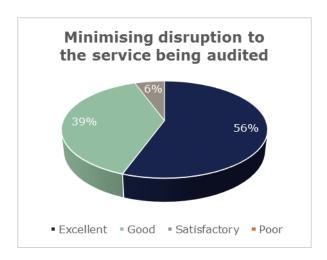


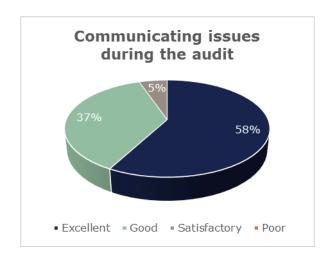






















The overall ratings in 2023 were:

	2023		2022	
Excellent	13	68%	9	47%
Good	5	26%	9	47%
Satisfactory	1	5%	1	5%
Poor	0	0%	0	0%

The feedback shows that the majority of respondents continue to value the service being delivered.

3.0 Self-Assessment Checklist 2023

CIPFA has prepared a detailed checklist to enable conformance with the PSIAS and the Local Government Application Note to be assessed. The checklist was originally completed in March 2014 and has since been reviewed and updated annually. Documentary evidence is provided where current working practices are considered to fully or partially conform to the standards. A comprehensive update of the checklist was undertaken in 2020, following revisions by CIPFA.

Current working practices are considered to be at standard. However, as in previous years there are a few areas of non-conformance. These areas are mostly as a result of Veritau being a shared service delivering internal audit to a number of clients as well as providing other related governance services. None of the issues identified are considered to be significant. Existing arrangements are considered appropriate for the circumstances and require no further action.

The following table shows areas of non-compliance. These remain largely unchanged from last year although one area has been added. This relates to performance monitoring. Monitoring of performance is undertaken on an ongoing basis. For example, monitoring of the quality, efficiency and effectiveness of audit delivery is a routine consideration as part of audit supervision and management arrangements. However, it is difficult to identify and define tangible indicators of performance that provide meaningful information to internal audit clients. Historic targets focussed on data that could be quantified



(for example numbers of audits complete or numbers of recommendations made). However these do not provide any information about the value of audit work delivered. This issue is not unique to Veritau and is an area of ongoing discussion as part of internal audit professional networks. Development of new tools for measuring performance has been identified as a priority as part of the internal audit strategy (see below).

Conformance with Standard	Current Position
Where there have been significant additional consulting services agreed during the year that were not already included in the audit plan, was approval sought from the audit committee before the engagement was accepted?	Consultancy services are usually commissioned by the relevant client officer (generally the s151 officer). The scope (and charging arrangements) for any specific engagement will be agreed by the Head of Internal Audit and the relevant client officer. Engagements will not be accepted if there is any actual or perceived conflict of interest, or which might otherwise be detrimental to the reputation of Veritau.
Are consulting engagements that have been accepted included in the riskbased plan?	Consulting engagements are commissioned and agreed separately.
Does the risk-based plan include the approach to using other sources of assurance and any work that may be required to place reliance upon those sources?	An approach to using other sources of assurance (assurance mapping) has been developed as part of the internal audit strategy (see below). However, this will only be used where we are able to secure client engagement in the assurance mapping process.
Does ongoing performance monitoring contribute to quality improvement through the effective use of performance targets?	Historic targets used as performance measures do not provide meaningful information about the value of audit work delivered. Development of new measurement tools is a priority as part of the internal audit strategy (see below).

4.0 External Assessment

As noted above, the PSIAS require the Head of Internal Audit to arrange for an external assessment to be conducted at least once every five years to ensure the continued application of professional standards. The assessment is intended to provide an independent and objective opinion on the quality of internal audit practices.



An external assessment of Veritau internal audit working practices was last undertaken in November 2018 by the South West Audit Partnership (SWAP). SWAP is a not for profit public services company operating primarily in the South West of England. As a large shared service internal audit provider it has the relevant knowledge and expertise to undertake external inspections of other shared services and is independent of Veritau.

The assessment consisted of a review of documentary evidence, including the self-assessment, and face to face interviews with a number of senior client officers and Veritau auditors. The assessors also interviewed audit committee chairs.

A copy the external assessment report was reported to this committee on 06/02/2019.

The report concluded that Veritau internal audit activity generally conforms to the PSIAS⁴ and, overall, the findings were very positive. The feedback included comments that the internal audit service was highly valued by its member councils and other clients, and that services had continued to improve since the last external assessment in 2014.

Another external assessment is due. Veritau has commissioned the Chartered Institute of Internal Auditors to carry out an assessment in summer 2023. The work will be undertaken in July and August. The results of the assessment will be reported to the Audit and Governance Committee when completed.

5.0 Improvement Action Plan

Overall, internal audit services provided by Veritau continue to meet the requirements of the Public Sector Internal Audit Standards. However, we recognise that the pace of change in local government and the wider public sector mean that we need to update aspects of the service to ensure it stays up to date and continues to deliver good value.

Between autumn 2020 and autumn 2021, Veritau undertook a fundamental review of internal audit practices. This resulted in the development of a new three-year strategy which details how we will improve the internal audit service for our clients. The strategy sets out the actions we are taking to modernise our practices. The five key areas for development identified in the strategy are:

- ▲ increasing engagement across all clients; to improve communication and ensure we understand what represents good value and where internal audit work should be focussed
- ▲ further development of strategic planning frameworks; focussing on further development of assurance mapping arrangements and other activities that help us ensure we provide assurance in the right areas at the right time

⁴ PSIAS guidance suggests a scale of three ratings, 'generally conforms', 'partially conforms' and 'does not conform'. 'Generally conforms' is the top rating.



- redesign and modernisation of audit processes; to ensure we can respond quickly as priorities change, reduce time to deliver findings and manage resources efficiently
- ▲ increasing investment in high value data analytics work; shifting the focus of work towards a data driven model that provides wider assurance in real time
- ▲ introducing better measures of outcomes from audit work, to enable us to direct resources to areas of most value to our clients.

A full review of the strategy is currently underway. A refreshed three-year strategy will be adopted in autumn 2023. This will incorporate any areas for development highlighted by the upcoming external quality assessment being undertaken by the IIA. Establishing new tools to measure the value provided by audit work will remain a priority. Based on current thinking and development work, this is likely to encompass a balanced scorecard type approach.

Due to other service delivery priorities, no new quality assurance reviews have been undertaken by the Quality Assurance Group in 2022/23. This does not impact directly on compliance with internal audit standards (there is no requirement for this additional layer of quality assurance). However, we feel the work of the group represents good practice. The re-establishment of additional quality assurance reviews will be a priority for 2023/24.

6.0 Overall Conformance with PSIAS (Opinion of the Head of Internal Audit)

Based on the results of the quality assurance process I consider that the service generally conforms to the Public Sector Internal Audit Standards, including the *Code of Ethics* and the *Standards*.

The guidance suggests a scale of three ratings, 'generally conforms, 'partially conforms' and 'does not conform'. 'Generally conforms' is the top rating and means that the internal audit service has a charter, policies and processes that are judged to be in conformance to the Standards.



APPENDIX F: EXIT PAYMENTS

In April 2021, the council's external auditor issued a Report in the Public Interest. This related to exit payments made to a former employee. The report, and actions to address concerns about processes that were raised, were considered by the Council on 4 May 2021.

Following the report, a new system for agreeing settlement agreements was approved by the Staffing Matters and Urgency Committee in October 2021.

It was agreed that internal audit would review packages finalised under the new system, to assess whether the council has complied with the process, and that it would report the outcome of any reviews in the annual Head of Internal Audit report.

In the period to the end of June 2023, one settlement agreement has been reached. Internal audit undertook a review of this agreement over the period December 2022 – January 2023, raising a small number of findings relating to the quality and completeness of the severance business case. These findings were shared with the Head of HR, the responsible chief officer, the Monitoring Officer and the Chief Finance Officer.

We also noted that the council's exit guidance had been due its first annual review in October 2022 but that this had not been completed. We then followed up with HR representatives in May 2023 to establish whether the exit guidance had been reviewed. We were advised that the review had not been undertaken but that it was on the service area's forward plan. We will continue to liaise with HR to ensure that the guidance is reviewed.





COUNTER FRAUD ANNUAL REPORT

Date: 19 July 2023

ANNEX 2





CONTENTS



Appendix A
Detailed Summary of Performance 2022/23



management

Jonathan Dodsworth Assistant Director - Corporate Fraud



Max Thomas Head of Internal Audit

Circulation list: Members of the Audit and Governance Committee





- Fraud is a significant risk to the public sector. The government estimated 1 that between £33.2 and £58.8 billion of public spending was lost to fraud in 2020/211. Financial loss due to fraud can reduce a council's ability to support public services and can cause reputational damage.
- 2 Veritau provides a corporate fraud service to the council which aims to prevent, detect and deter fraud and related criminality. We use qualified criminal investigators to support departments with fraud prevention, proactively identify issues through data matching exercises, and investigate any suspected fraud found. To deter fraud, offenders face a range of outcomes, including prosecution in the most serious cases.
- 3 The purpose of this report is to summarise counter fraud activity in 2022/23. The report also updates the Audit and Governance Committee on whistleblowing reports received during the year.



KEY PERFORMANCE FIGURES

- 4 Veritau helped the council to achieve £273k in savings in 2022/23, against an annual target of £200k.
- 5 We received over 319 referrals of suspected fraud during the year including reports from the public, council staff, external agencies, and issues identified through proactive exercises. Over 145 investigations were completed in 2022/23 with successful outcomes² achieved in 50% of cases. We also conducted verification exercises in respect of 54 applications for Right to Buy and school placements.
- 6 One council property was recovered, five people were cautioned, six internal fraud investigations were completed, two mandate fraud attempts were prevented, and warnings were issued to 31 people.
- 7 A detailed summary of performance can be found in appendix A, below.

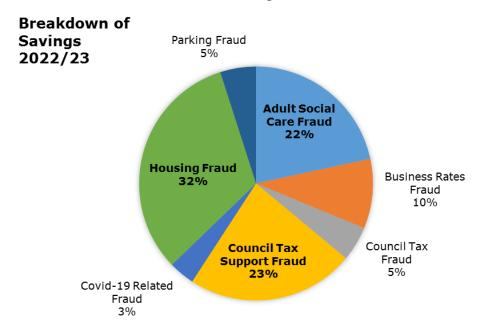
² Actual outcomes vary by case type but include, for example, benefits or discounts being stopped or amended, sanctions, prosecutions, properties recovered, housing allocations blocked, or management action taken.



¹ Tackling fraud and corruption against Government, HM Treasury / Cabinet Office

ANALYSIS OF RESULTS

Veritau has an annual target of £200k to achieve in fraud related savings. These savings comprise the repayment of debt arising following investigative work, a maximum of one year future savings if an investigation has stopped an ongoing fraud that would otherwise have continued, and the prevention of any one-off payments that would have been made without our intervention, eg a right to buy discount. The chart below shows the areas where savings were achieved in 2022/23.



Over the past six years Veritau has helped the council to achieve £1.7 million in counter fraud savings, increasing to £1.9 million including savings associated with Covid-19 grants.

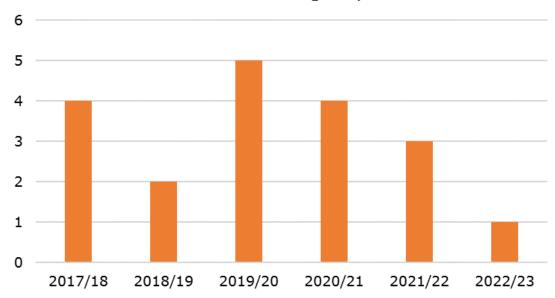






- Veritau supports the council's whistleblowing processes and has had overall responsibility for the policy since 2018. We work with council colleagues within the Human Resources department to ensure that all concerns raised are dealt with appropriately. We regularly raise awareness of the policy with all council employees including annual publicity for World Whistleblowers' Day in June. In 2022 two whistleblowing training sessions were delivered to over 30 council managers. The training reinforced the guidance and processes contained in the council's whistleblowing policy.
- 11 Veritau has developed an e-learning training package covering whistleblowing which is accessible to all employees. In 2022/23 over 30 employees accessed this training. Veritau is currently developing updated e-learning packages for both employees and managers which are expected to be released in 2023/24.
- 12 The figure below shows the number of whistleblowing reports recorded over the past six financial years 19 in total.

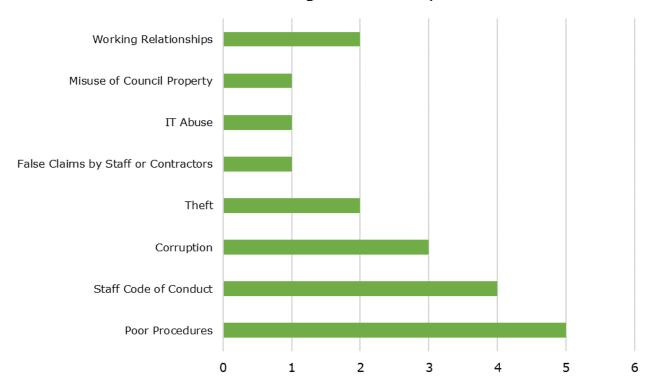
Whistleblowing Reports





13 The following figure details the categories of whistleblowing reports received over the same period.





- One whistleblowing report was received in 2022/23 which related to working relationships. An investigation into this concern is still ongoing.
- 15 Two whistleblowing investigations were completed in 2022/23. The first involved concerns around the disposal of sensitive items from two council properties. An investigation took place which found no evidence to suggest that anything had been improperly disposed of, however recommendations were made to improve procedures. The second concern related to potential theft from the council. The subsequent investigation did not find any evidence to suggest that theft had occurred.



Q COUNTER FRAUD MANAGEMENT

- Veritau undertakes a range of non-investigative activity to support the development of counter fraud arrangements at the council. In January 2023 an annual review of the counter fraud framework was undertaken and presented to the Audit and Governance Committee. The council's Counter Fraud and Corruption Strategy Action Plan was updated with new actions and an updated Fraud Risk Assessment was presented.
- 17 Raising awareness of fraud amongst council staff and the public is an important function of the counter fraud team. Awareness campaigns were undertaken to mark International Fraud Awareness Week and International Anti-Corruption Day in November and December 2022 respectively. In addition, specific training was provided to members of staff within the adult social care, human resources, customer services, parking and housing departments during 2022/23.
- 18 Cybercrime is considered to be a high risk area for the council. In 2021/22 the council was targeted by two serious mandate fraud (also known as payment diversion) fraud attempts. Two more attempts were detected in 2022/23. No losses occurred as a result of these incidents, however Veritau has worked alongside the council to raise awareness of the threat of cybercrime, how to spot it, and how to prevent it from happening. Awareness was raised with all employees in October 2022 as part of Cyber Security Awareness Month. Bespoke training has also been delivered to council staff in charge of administering payments to suppliers.
- An anti-fraud message was included with annual council tax and business rates billing in March 2023. This raised awareness of fraud against the council and provided information on how to report concerns to Veritau.
- Veritau also ensures that the council meets its legal obligations. We manage work connected to the National Fraud Initiative, an exercise run by the Cabinet Office, in which council participation is mandatory. We also provide annual transparency data for publication by the council.
- Veritau's counter fraud team represents the council at regional and national counter fraud groups. Veritau participates in regular meetings of the Yorkshire and Humber Counter Fraud Group. The team represents the council and supports a regional Tenancy Fraud Forum by acting as vice-chair. Veritau also participates in and chairs a national Fighting Fraud and Corruption Locally working group examining issues surrounding adult social care fraud.



APPENDIX A: COUNTER FRAUD ACTIVITY 2022/23

The table below shows the success rate of investigations and levels of savings achieved through counter fraud work in 2022/23.

	2022/23 (Actual: Full Yr)	2022/23 (Target: Full Yr)	2021/22 (Actual: Full Yr)
Amount of actual savings (quantifiable savings - e.g. repayment of loss) identified through fraud investigation	£263,715	£200,000	£205,328
% of investigations completed which result in a successful outcome (for example payments stopped or amended, sanctions, prosecutions, properties recovered, housing allocations blocked)	50%	30%	47%
Amount of savings from the prevention of Covid-19 grant fraud	£9,753	n/a	£60,000

Caseload figures for the period are:

	2022/23 (Full Year)	2021/22 (Full Year)
Referrals received	319	381
Number of cases under investigation ³	85	69
Number of investigations completed	146	133
Number of verification cases completed ⁴	54	94

³ As at the end of each financial year on 31 March 2023 and 2022 respectively.



⁴ Verification cases include reviews of applications for Right to Buy, and school places.

Summary of counter fraud activity

Activity	Work completed
Data matching	The 2022/23 National Fraud Initiative (NFI) data matching exercise is underway. Data was provided to the Cabinet Office between October 2022 and January 2023. The exercise produced 7,896 matches which are currently being reviewed.
	The team continues to develop internal data matching projects. An exercise conducted last year cross referenced properties sold under the Right to Buy with Land Registry records of sales in the York area. The project was setup to highlight whether former council properties were being sold without reference to the council who, depending on how soon after the right to buy took place, might have right to first refusal on any sale and could be due partial repayment of the Right to Buy discount. The exercise reviewed 1,000 properties sold under the Right to Buy and found that the council had been correctly notified of all of them.
Fraud detection and investigation	We continue to promote the use of criminal investigation techniques and standards to respond to any fraud perpetrated against the council. Activity completed in 2022/23 includes the following:
	• Covid-19 related fraud – Investigations in this area are coming to an end, the majority of work undertaken this year related to suspected fraudulent Test & Trace payments. Seven people were asked to repay payments they had received and were issued with formal warnings.
	• Adult Social Care fraud – We completed nine investigations in this area. Loss to the council was identified in seven cases. Savings of £58k were made following investigations by the Veritau counter fraud team.
	• Council Tax fraud – We completed 18 investigations in the year. Two people received formal warnings, and a further six people were invoiced for underpaid council tax. Almost all of these cases relate to falsely or erroneously claimed single person discounts. Savings of £13k were made.
	• Business Rates fraud – In 2022/23 we completed 12 investigations. Three business owners were issued formal warnings. Work in this area helped to produce £33k in savings for the council.
	Housing fraud – Working in conjunction with housing management officers, we helped to recover one council property that was not lived in by the council's tenant. We also worked alongside the



Activity	Work completed		
	Housing and Legal Departments to run checks on 52 Right to Buy applications. One Right to Buy application was stopped which would have qualified for an £87k discount.		
	• Internal fraud – Six investigations into potential internal fraud or misconduct were completed in 2022/23.		
	• External or third party fraud – we completed 6 investigations in this area. Two of the investigations related to mandate fraud attacks, both of which were prevented.		
	• Parking fraud – we work closely with the council's parking services to address misuse of disabled blue badges and other parking permits within the city. A total of investigations were completed. Of these, 22 related to disabled blue badges and 11 to residential parking permits. 21 people received either a formal caution or a formal written warning for misuse of badges or permits.		
	• Council Tax Support fraud – we completed nine investigations in this area which led to four formal cautions or warnings being issued. A total of £61k in savings was made.		
	• Education verification – Veritau works with the school's team to investigate and deter false applications for school places. Two applications for school places were verified in 2022/23 - both were found to be correct.		



By virtue of paragraph(s) 3 of Part 1 of Schedule 12A of the Local Government Act 1972.



By virtue of paragraph(s) 3 of Part 1 of Schedule 12A of the Local Government Act 1972.



By virtue of paragraph(s) 3 of Part 1 of Schedule 12A of the Local Government Act 1972.



By virtue of paragraph(s) 3 of Part 1 of Schedule 12A of the Local Government Act 1972.



By virtue of paragraph(s) 3 of Part 1 of Schedule 12A of the Local Government Act 1972.



By virtue of paragraph(s) 3 of Part 1 of Schedule 12A of the Local Government Act 1972.

